

what drives the success of low(er) budget movies?

an analysis of **revenues** vs. **recognition**

WHY LOW(ER) BUDGET?

< \$2 MILLION

rarely successful

not enough data

< \$30 MILLION

more interesting
success
patterns?

ALL MOVIES

success driven by
resources

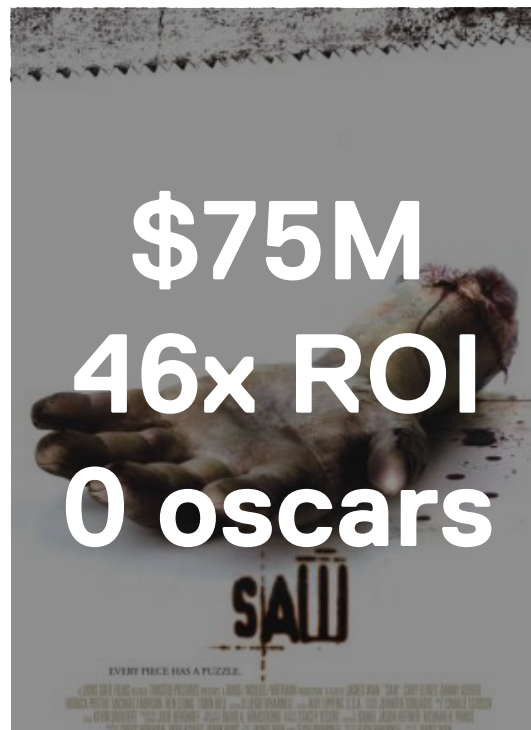
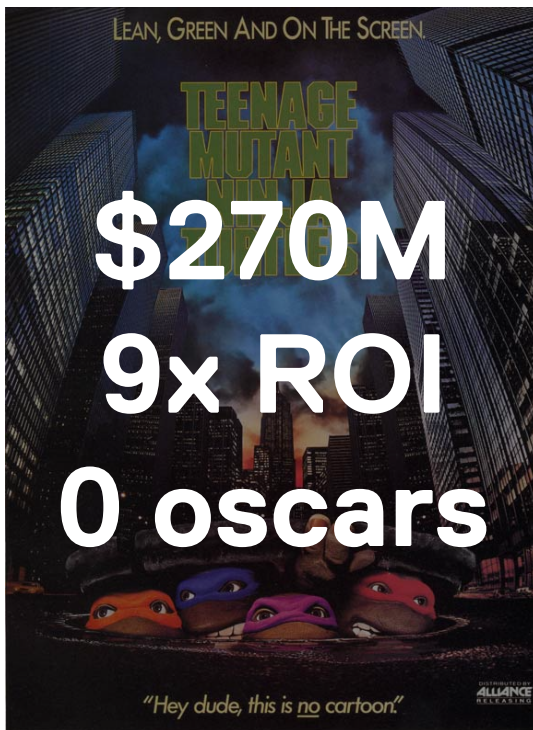
less variation in
outcomes

WHAT IS SUCCESS?

GROSS REV.
(2015\$)

ROI
(PROFIT / BUDGET)

OSCAR
NOMINATIONS




revenues


recognition

Box Office **Mojo**

16,000+ movies



~2,900 movies
with budget data



~1,100 movies
since 1980 and <\$30M


Newsday

**2,500+ oscar
nominations**

only 18%!

Box Office Mojo

16,000+ movies



~2,900 movies
with budget data



train
85%

test
15%


Newsday

**2,500+ oscar
nominations**


only 18%!

Box Office Mojo

16,000+ movies



~2,900 movies
with budget data



k-fold cross-validation

Newsday

**2,500+ oscar
nominations**

only 18%!

TESTED FEATURES

revenues

gross revenues

release season

mpaa rating

budget

theaters

runtime

genre

actor oscar noms

director oscar noms

recognition

oscar nominations

release season

mpaa rating

budget

theaters

runtime

roi

genre

actor oscar noms

director oscar noms

TESTED FEATURES

revenues

log(gross revenues)

holiday release

rated G, PG, PG-13, R

budget

theaters

runtime

horror

**actor + director oscar
noms**

recognition

log(oscar nominations)

holiday release

rated R

budget

theaters³

runtime

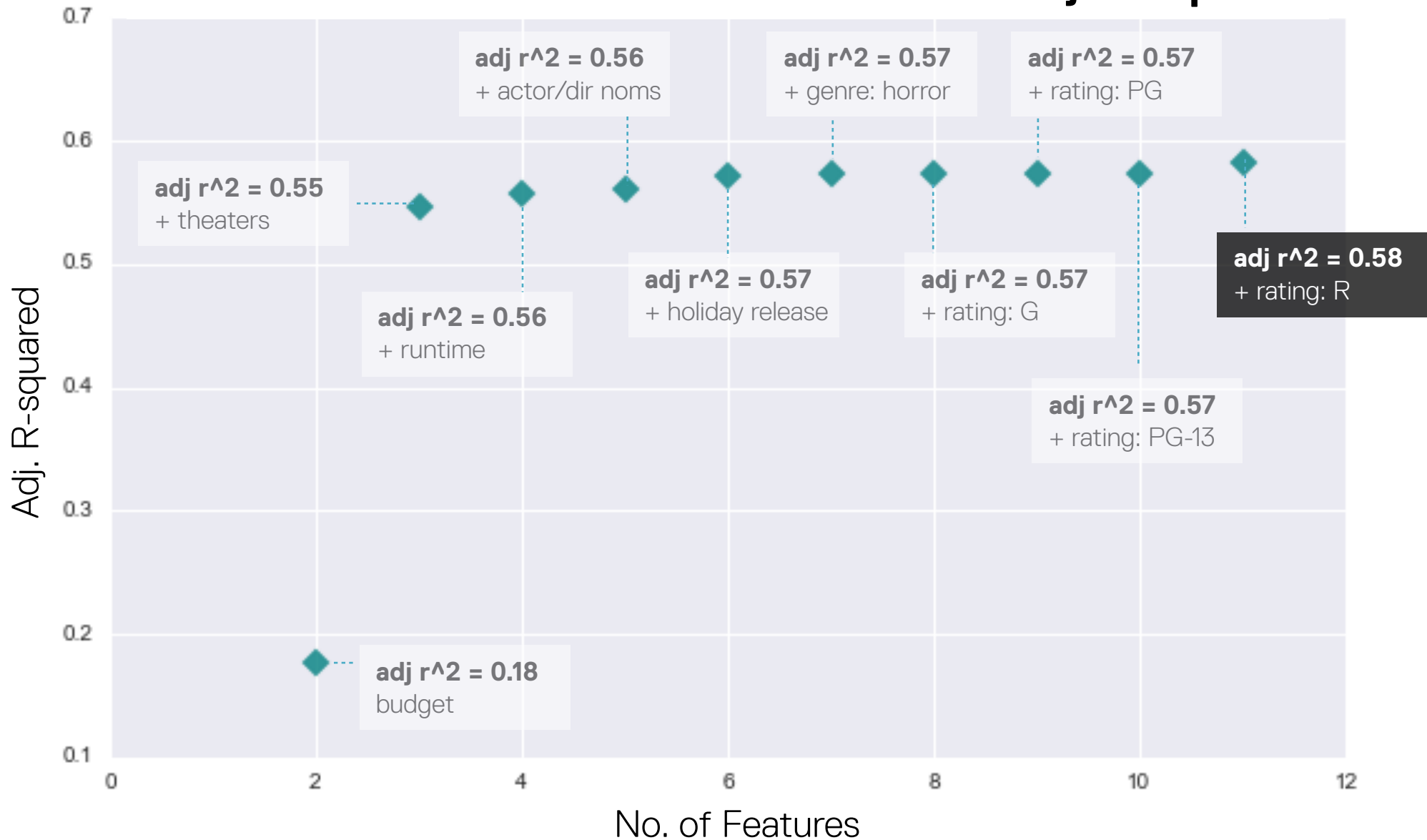
log(roi)

foreign, war, drama, hist.

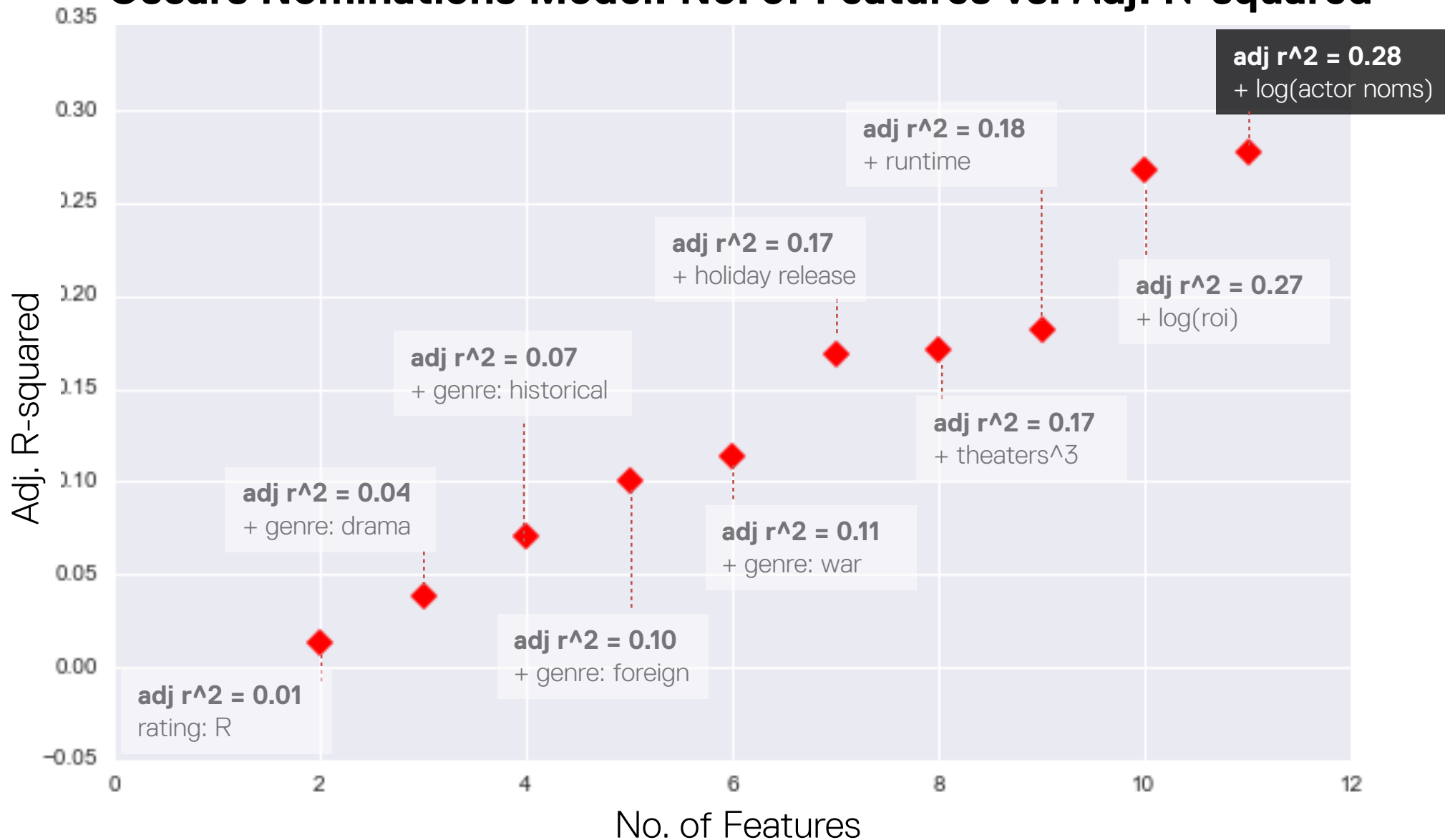
log(actor oscar noms)

director oscar noms

Gross Revenues Model: No. of Features vs. Adj. R-squared



Oscars Nominations Model: No. of Features vs. Adj. R-squared



**If you're making a movie with a
<\$30M budget and want to maximize:**

revenues

**don't make an NC-17
movie**

spend more money

**release it in as many
theaters as possible**

recognition

make an R movie

**make a drama, foreign,
historical, or war film**

**get actors with oscar
nominations**

**(release it during the
holiday season)**

revenues

0.58
adjusted R^2

recognition

0.28
adjusted R^2

revenues

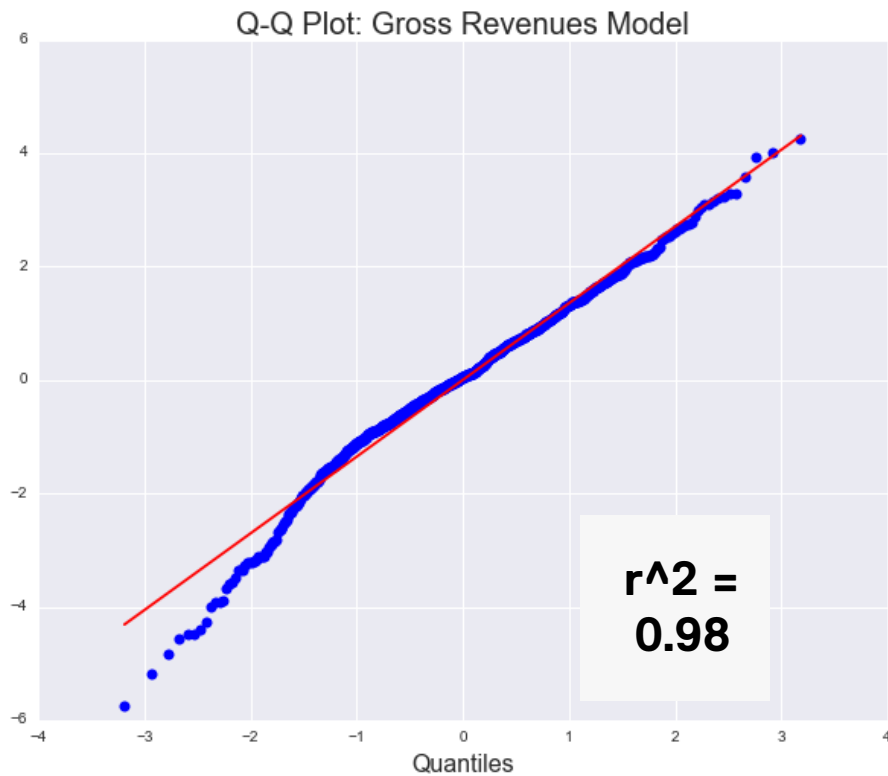
more features

recognition

more features

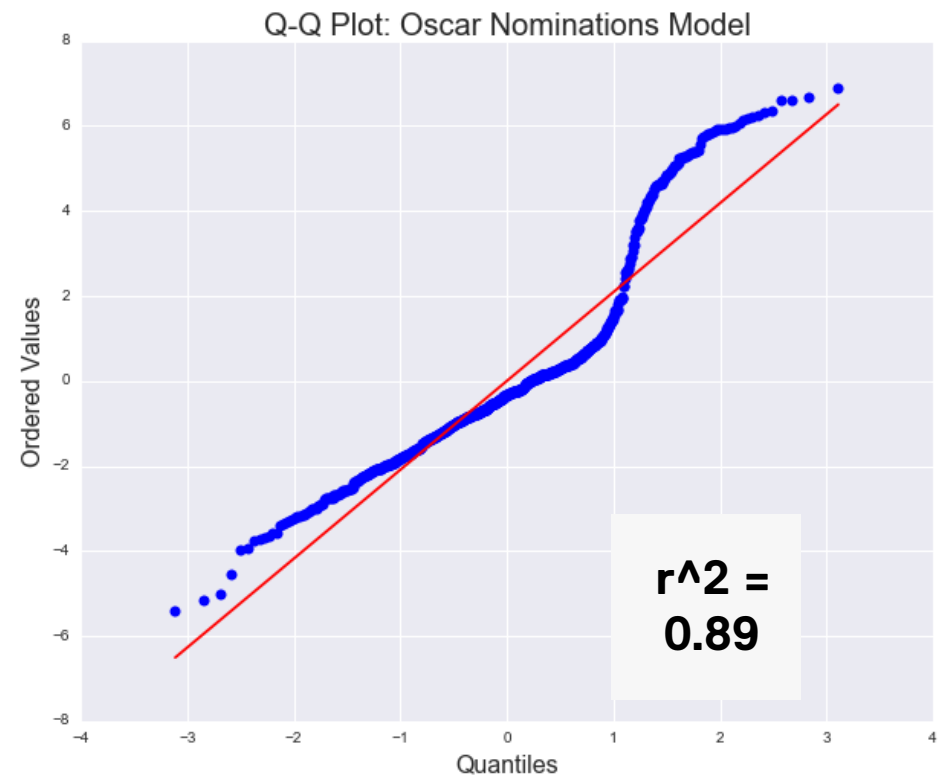
revenues

more features



recognition

more features



revenues

more features

recognition

more features

different model

other features:

interactions

marketing budgets

content via plot summary and script analysis

other models:

logistic or poisson regression

clustering?

more comparison:

to movies of all budgets

to success by viewer/critic ratings

thanks!

questions?

diana lam

jan 29, 2016