

Total Profits

16.89M

Total Sales

118.73M

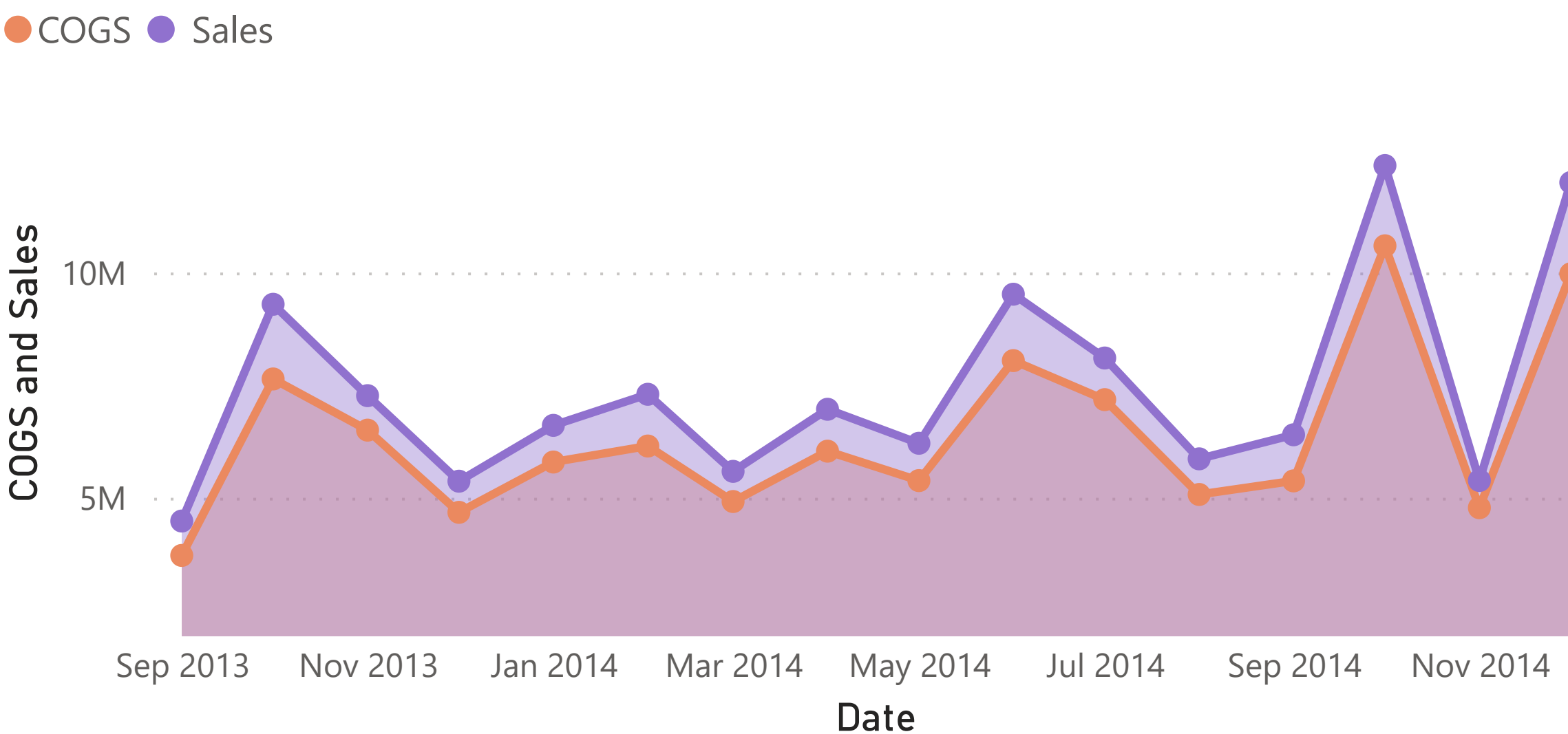
Total Gross Sales

128M

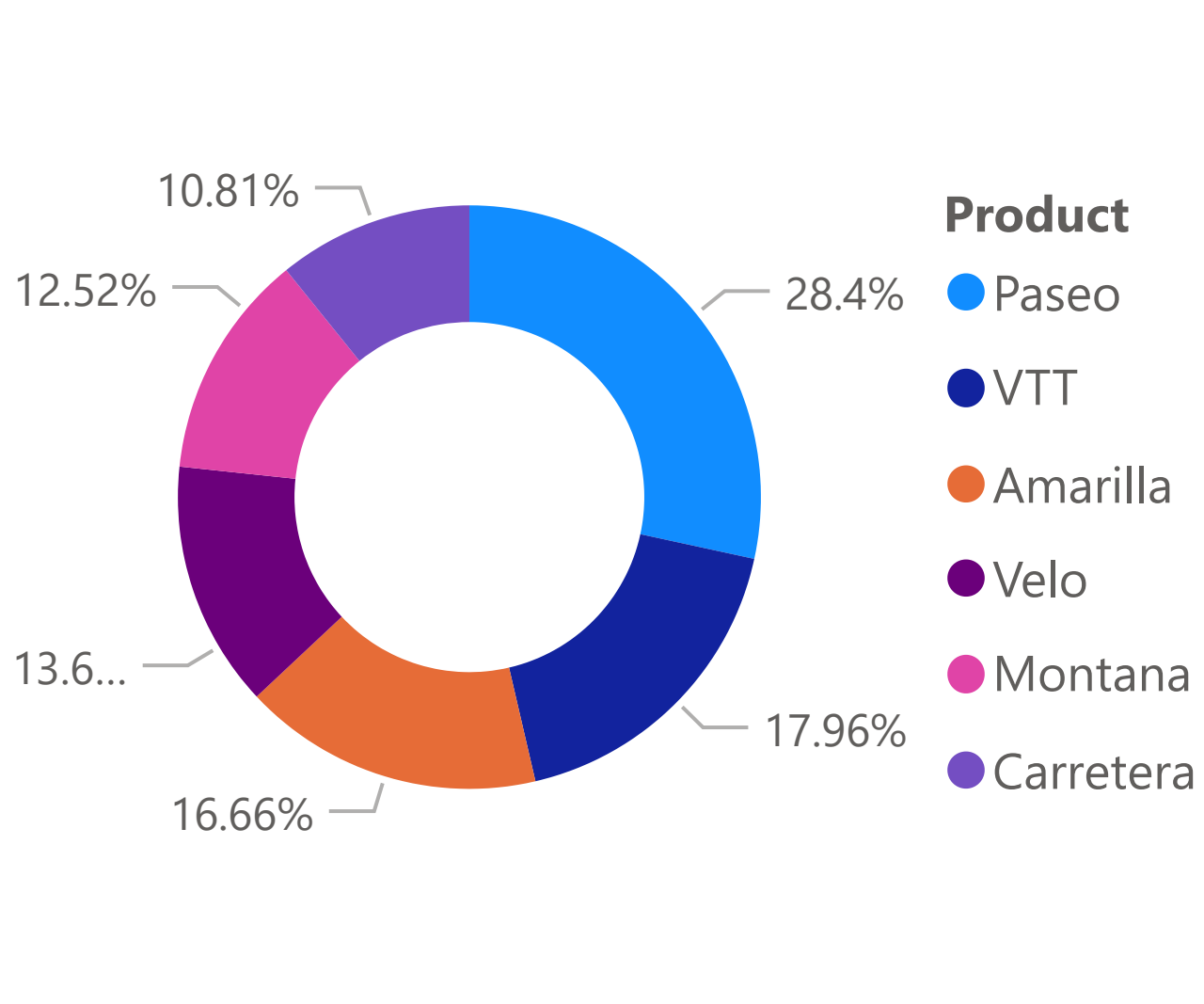
FINANCIAL DASHBOARD

COGS and Sales by Date

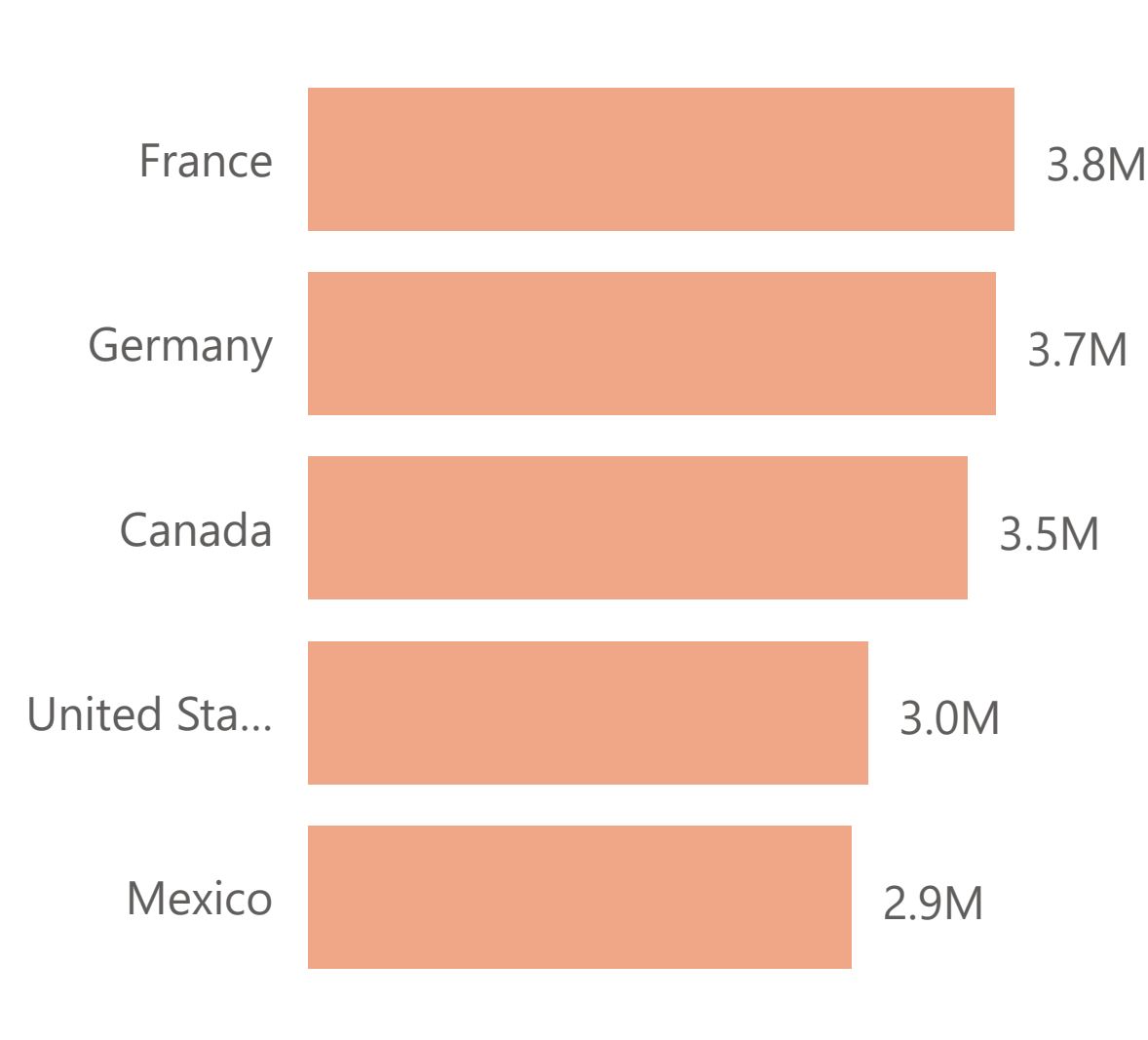
● COGS ● Sales



Profit by Product



Profit by Country



Detailed Product

Product	Units Sold	COGS	Profit	Sales
Amarilla	155,315.00	14,933,012.00	2,814,104.06	17,747,116.06
Carretera	146,846.00	11,988,503.00	1,826,804.89	13,815,307.89
Montana	154,198.00	13,276,047.00	2,114,754.88	15,390,801.88
Paseo	338,239.50	28,213,706.00	4,797,437.95	33,011,143.95
Velo	162,424.50	15,944,067.00	2,305,992.47	18,250,059.47
VTT	168,783.00	17,477,313.00	3,034,608.02	20,511,921.02
Total	1,125,806.00	101,832,648.00	16,893,702.26	118,726,350.26

Detailed Country

Country	Discounts	Profit	Sales
Canada	2,044,508.62	3,529,228.89	24,887,654.88
France	1,727,502.22	3,781,020.78	24,354,172.28
Germany	1,416,126.68	3,680,388.82	23,505,340.82
Mexico	1,777,582.89	2,907,523.11	20,949,352.11
United States of America	2,239,527.84	2,995,540.66	25,029,830.17
Total	9,205,248.24	16,893,702.26	118,726,350.26

Segment: All

☐ Select all

☐ Channel Partners

☐ Enterprise

☐ Government

☐ Midmarket

☐ Small Business

< >