

Home

Sales 1

Sales 2

Revenue

\$17,909,232

ORDER

\$52,560

ATP

\$341

Year

2019

2021

Analyse Report

SALES DASHBOARD

Revenue

\$17,909,232

ORDER

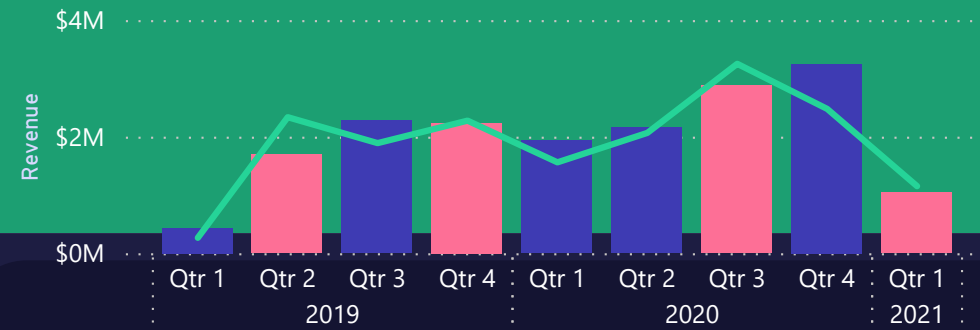
\$52,560

ATP

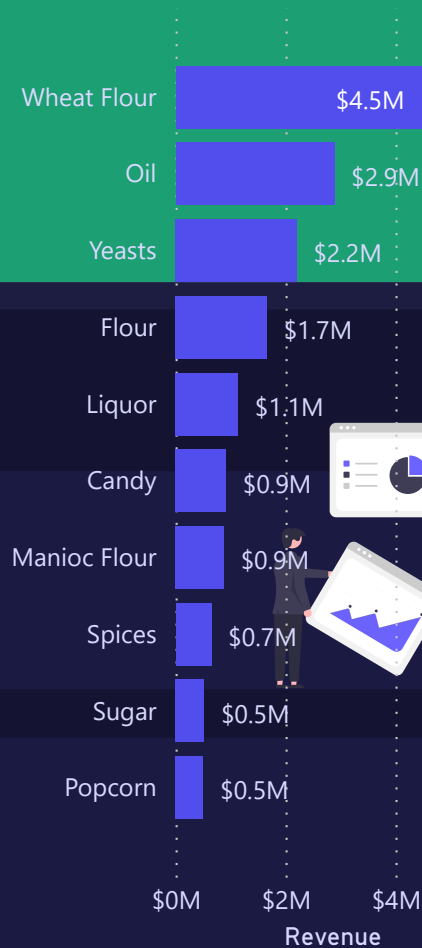
\$341

Revenue Over Time

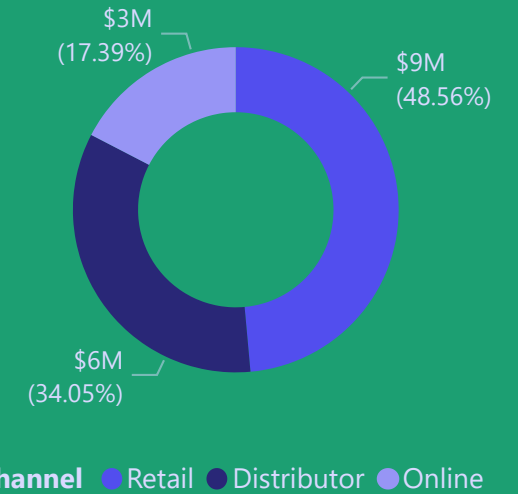
Revenue Total Budget



Revenue by ProductGroup

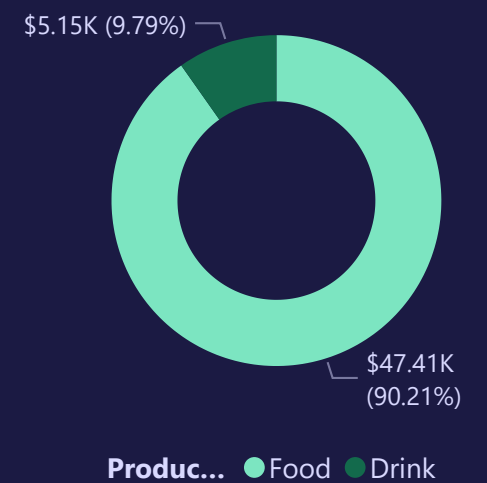


Revenue by Channel



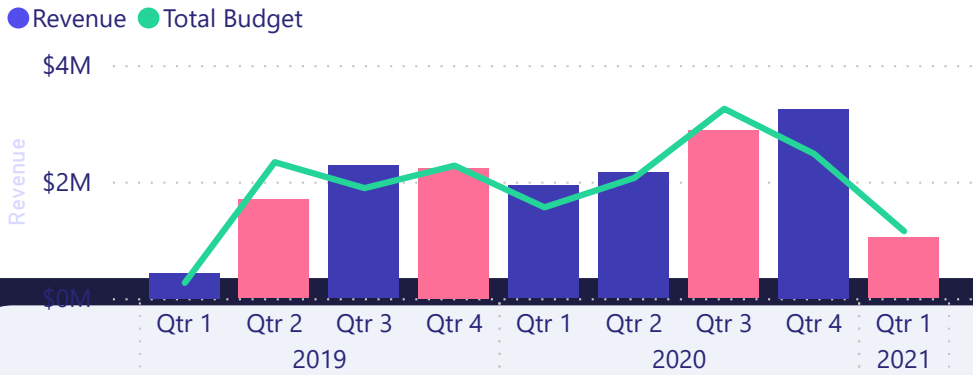
Supervisor	Revenue	Order	ATP
Diogo Araujo	\$6,315,114	\$15,471	\$408
Diogo Carvalho	\$6,098,516	\$18,267	\$334
Emily Rocha	\$1,560,528	\$4,368	\$357
Fernando Silva	\$821,425	\$2,429	\$338
Sofia Ribeiro	\$3,113,650	\$12,025	\$259
Total	\$17,909,232	\$52,560	\$341

Order by ProductCategory

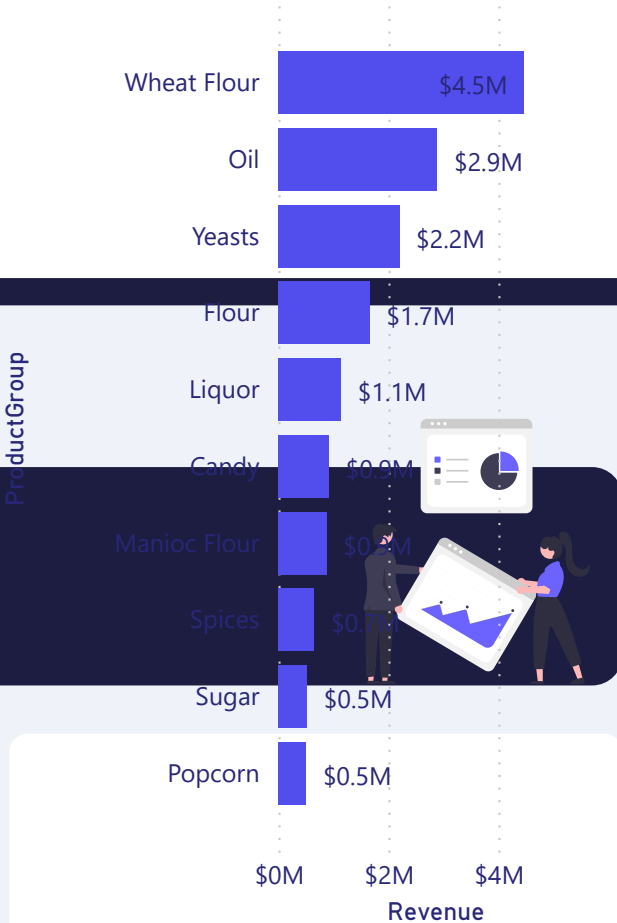


SALES DASHBOARD

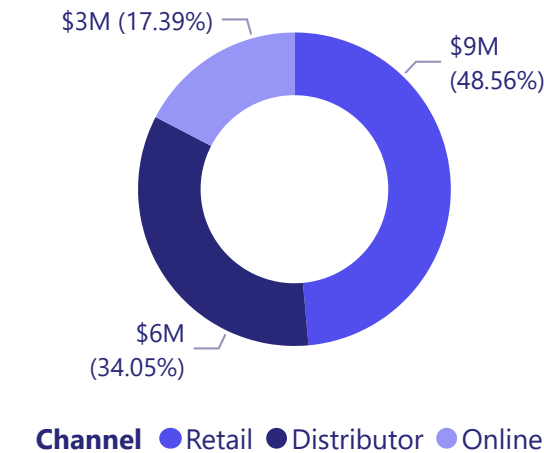
Revenue Over Time



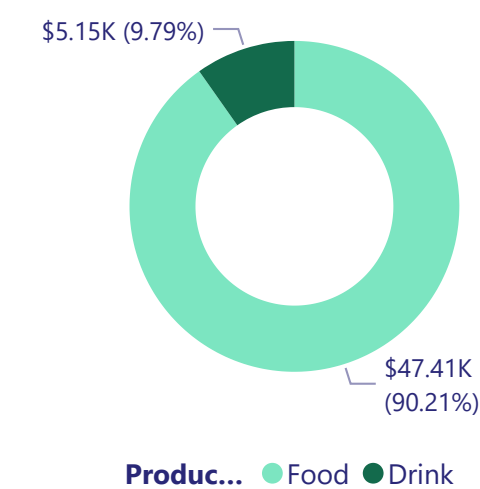
Revenue by ProductGroup



Revenue by Channel



Order by ProductCategory



Supervisor	Revenue	Order	ATP
Diego Araujo	\$6,315,114	\$15,471	\$408
Diego Carvalho	\$6,098,516	\$18,267	\$334
Emily Rocha	\$1,560,528	\$4,368	\$357
Fernando Silva	\$821,425	\$2,429	\$338
Sofia Ribeiro	\$3,113,650	\$12,025	\$259
Total	\$17,909,232	\$52,560	\$341