

## Module2 - ioslides

Augusto Souza

05/06/2020

# R Markdown

This is an R Markdown presentation. Markdown is a simple formatting syntax for authoring HTML, PDF, and MS Word documents. For more details on using R Markdown see <http://rmarkdown.rstudio.com>.

When you click the **Knit** button a document will be generated that includes both content as well as the output of any embedded R code chunks within the document.

## Slide with Bullets

- ▶ Bullet 1
- ▶ Bullet 2
- ▶ Bullet 3

## Slide with R Output

```
summary(cars)
```


##	speed	dist
##	Min. : 4.0	Min. : 2.00
##	1st Qu.:12.0	1st Qu.: 26.00
##	Median :15.0	Median : 36.00
##	Mean :15.4	Mean : 42.98
##	3rd Qu.:19.0	3rd Qu.: 56.00
##	Max. :25.0	Max. :120.00

# Slide with Plot



## A slide with an inserted image

Here is an image inserted



## A slide with a table

Table 1: Top 6 Rows of Cars Dataset

speed	dist
4	2
4	10
7	4
7	22
8	16
9	10

## A slide with an equation


A simple linear regression equation

$$Y = \beta_0 + \beta_1 x$$




## A slide with an inserted image

Here is an image inserted



A slide with 2 columns an image and a bulleted list



- ▶ bullet 1
- ▶ bullet 2
- ▶ bullet 3