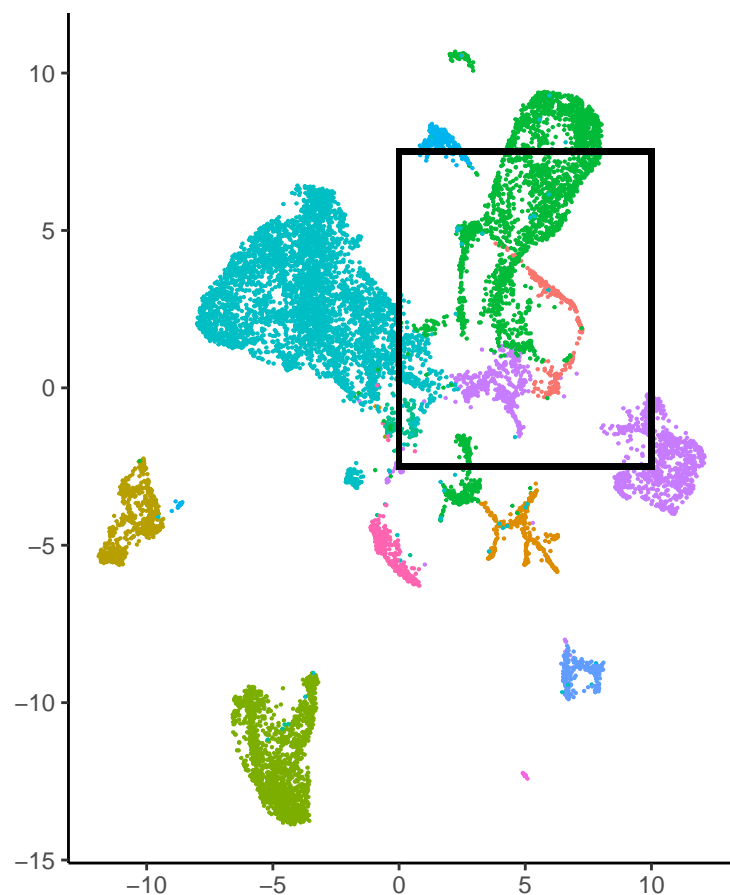
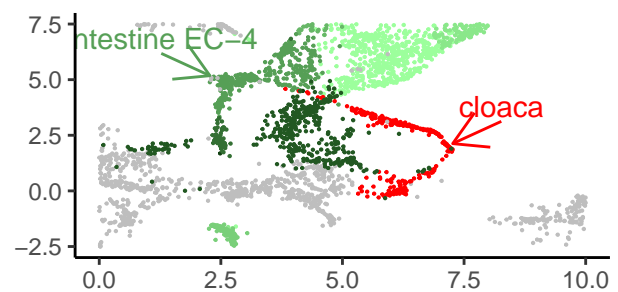


Endoderm cells



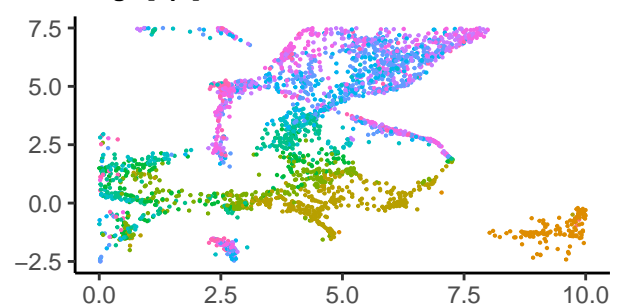
- cloaca
- exocrine pancreas
- liver
- progenitors
- endocrine pancreas
- intestine
- pharynx
- thyroid
- esophagus
- likely doublets
- pneumatic duct
- unknown

Precised identity



- Intestine enterocytes, mep1a+ (EC-3)
- Intestine enterocytes, posterior lysosome-rich
- Intestine goblet cells
- Intestine progenitors
- Intestine progenitors, posterior/late
- Intestine enterocytes, anterior (EC-1)
- Intestine enterocytes, anterior (EC-2)
- Intestine enterocytes, best4+ (EC-5)
- cloaca

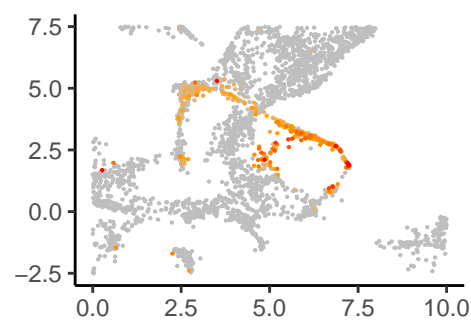
Stage [hpf]



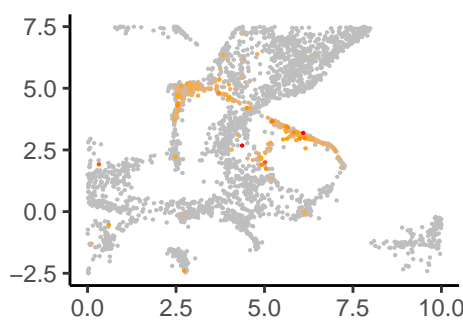
- 7-9
- 10-12
- 14-21
- 24-34
- 36-46
- 48-58
- 60-70
- 72-82
- 84-94
- 96-106
- 108-118
- 120

hoxa13a 0.0 0.5 1.0 1.5 2.0

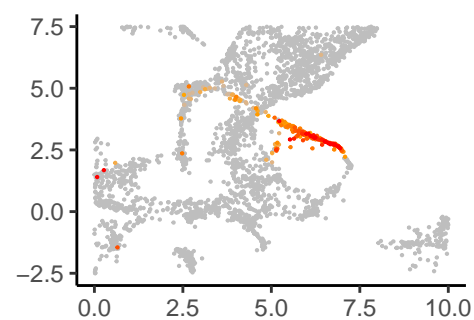
hoxa13a



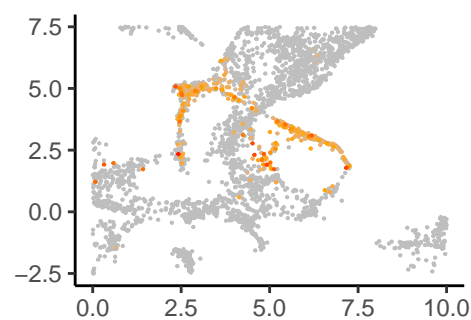
hoxa13b



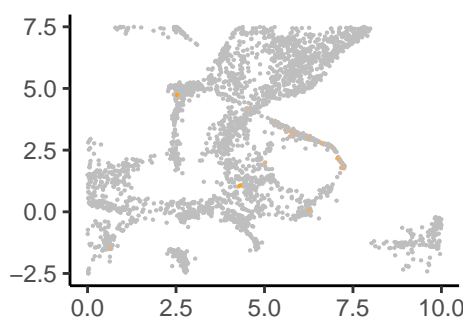
hoxb13a



hoxc13a



hoxc13b



hoxd13a

