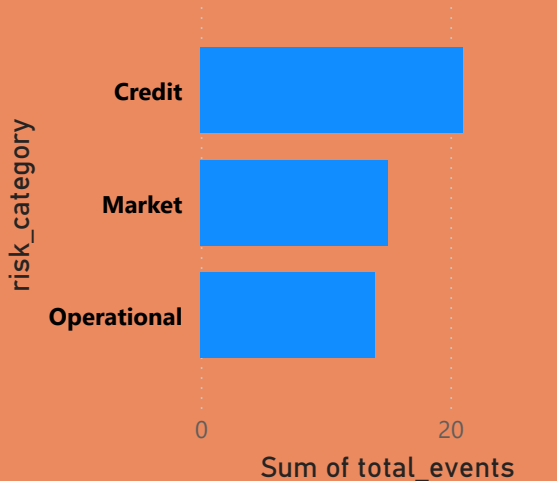
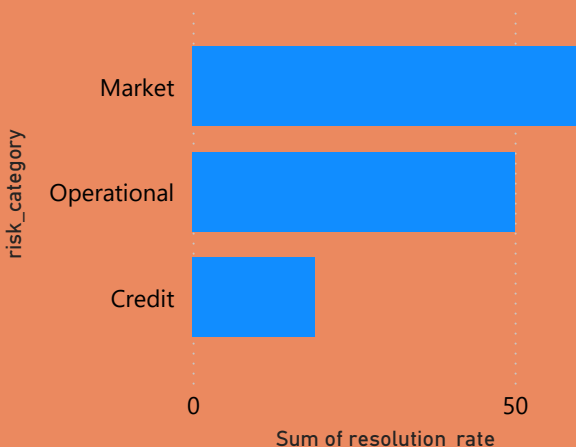


Risk management

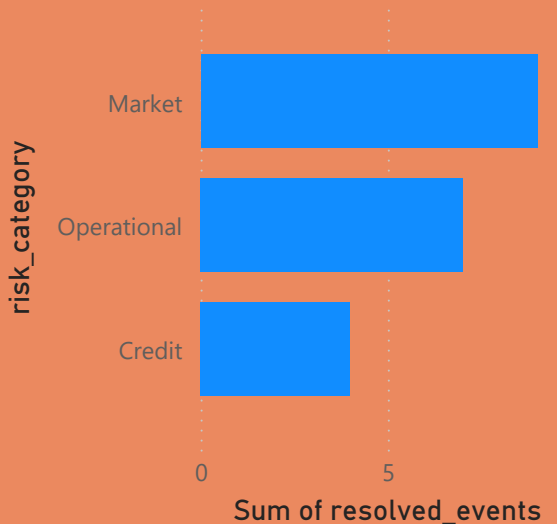
Sum of total_events by risk_category



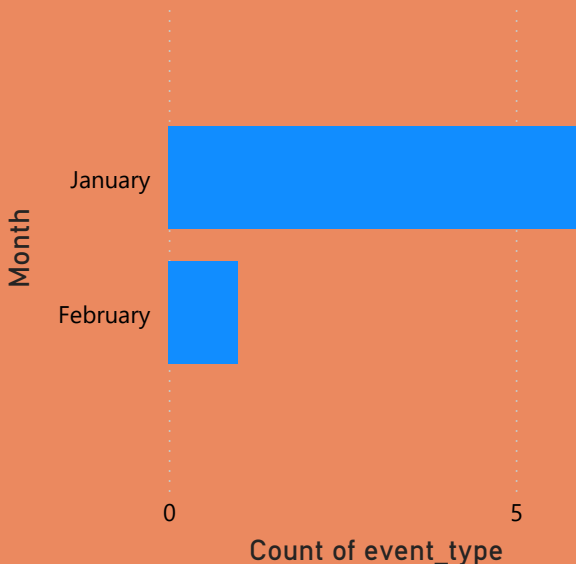
Sum of resolution_rate by risk_category



Sum of resolved_events by risk_category



Count of event_type by Month



name	loan_amount	credit_score
Customer_1089	47675	593
Customer_1008	24738	588
Customer_1054	39177	582
Customer_1068	28355	567
Customer_1083	15966	546
Customer_1041	37745	542
Customer_1031	36216	540
Customer_1061	44974	533
Customer_1064	43754	532
Customer_1011	44790	530
Customer_1035	15492	530
Customer_1049	16093	530
Customer_1051	40777	524
Customer_1060	45111	524
Customer_1077	15893	524
Customer_1024	22453	517
Customer_1028	38828	506
Customer_1085	33312	502
Customer_1015	32643	500
Customer_1094	32236	500
Customer_1091	34749	497
Customer_1050	23070	489
Customer_1096	24508	486
Customer_1086	27677	483
Customer_1036	40743	470
Customer_1040	39584	459
Customer_1014	34124	434
Customer_1080	18403	429

name	fraud_count	total_transactions
Customer_1017	2	4
Customer_1049	2	4
Customer_1010	1	1
Customer_1016	1	4
Customer_1047	1	3
Customer_1061	1	4
Customer_1074	1	3
Customer_1084	1	2
Customer_1092	1	6
Customer_1001	0	3
Customer_1003	0	2
Customer_1004	0	1
Customer_1005	0	3
Customer_1006	0	2
Customer_1007	0	1
Customer_1008	0	3
Customer_1009	0	3
Customer_1011	0	1
Customer_1012	0	3
Customer_1013	0	4
Customer_1014	0	2
Customer_1015	0	1
Customer_1018	0	3
Customer_1019	0	5
Customer_1020	0	2
Customer_1021	0	2
Customer_1023	0	1
Customer_1024	0	1