

Credit Card Transaction Report

Q4

Q3

Q2

Q1

Revenue
55.32M

Tital interest
7.84M

Amount
45M

count
1M

Week_Start_Date

All

F

M

Silver

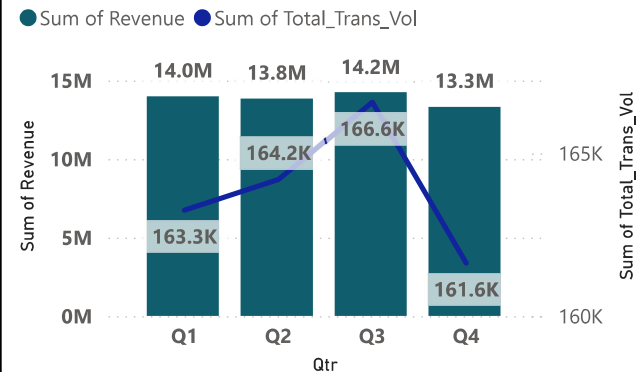
Blue

Gold

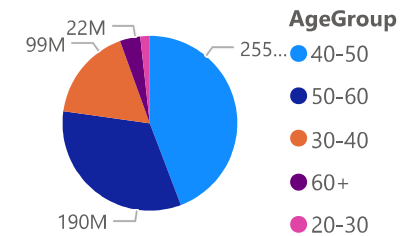
Platinum

Card_Category	Sum of Revenue	Sum of Total_Trans_Amt	Sum of Interest_Earned
Blue	4,61,39,397.74	36957875	64,95,887.74
Gold	24,54,072.16	2024078	3,73,784.16
Platinum	11,35,608.05	953314	1,61,629.05
Silver	55,86,332.28	4586746	8,12,081.28
Total	5,53,15,410.23	44522013	78,43,382.23

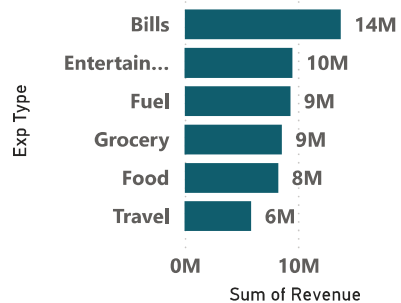
Revenue and Total trans count



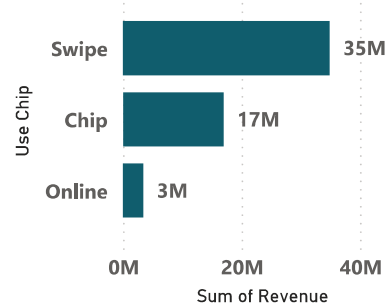
Sum of Income by AgeGroup



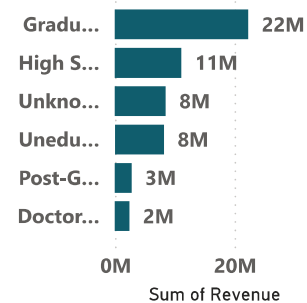
Revenue By Expenditure type



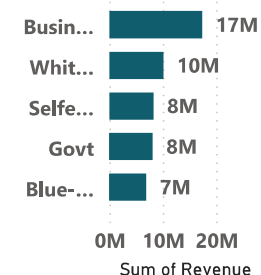
Revenue By Expenditure type



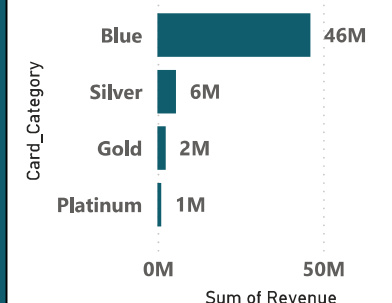
Revenue By education



Revenue By customer job



Revenue By card category



Credit Card Customer Report

Revenue
55.32M

Tital interest
7.84M

Income
576M

Week_Start_Date

All

Q4

Q3

Q2

Q1

F

M

Swipe

Chip

Online

Silver

Blue

Gold

Platin...

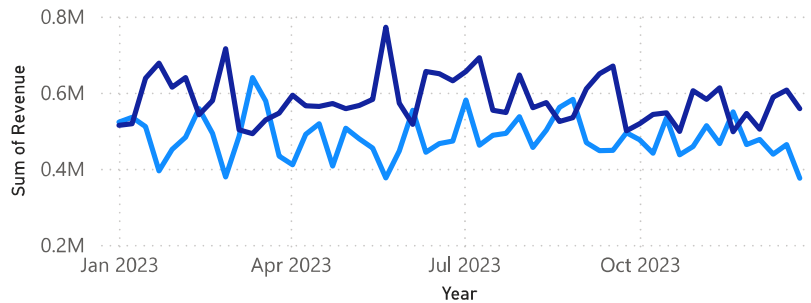
med

low

High

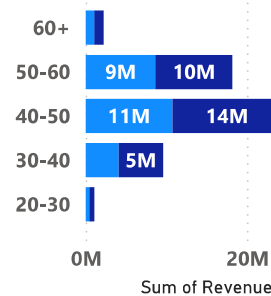
Revenue by week

Gender ● F ● M



Revenue By Age group

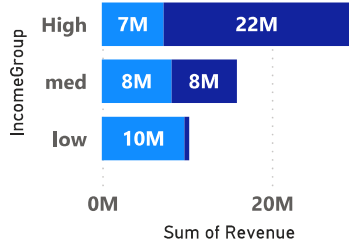
Gen... ● F ● M



Customer_Job	Sum of Revenue	Sum of Interest_Earned	Sum of Income
Businessman	1,73,87,832.31	25,39,390.31	186959919
White-collar	1,01,14,655.93	14,41,073.93	103930055
Selfemployeed	82,61,757.81	11,19,741.81	75313288
Govt	81,11,701.37	11,60,016.37	88773989
Blue-collar	69,04,278.57	9,52,800.57	72262158
Total	5,53,15,410.23	78,43,382.23	575914439

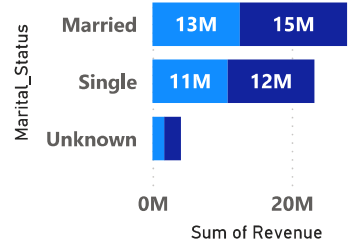
Revenue By income group

Gender ● F ● M



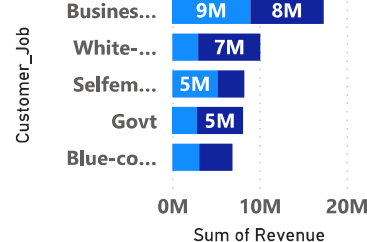
Revenue By income group

Gender ● F ● M



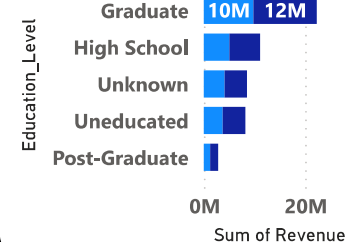
Revenue By income group

Gender ● F ● M



Revenue By education level

Gender ● F ● M



Revenue of Top 5 states

Gender ● F ● M

