



# HOSPITAL EMERGENCY ROOM DASHBOARD

MONTHLY VIEW Nov 2023

Year

2023

Month Name

Nov

No. of Patients

464



Avg Wait Time

35.2 Min



Patient Satisfaction Score

5.09



No. of Patients Referred

212



Monthly View

Consolidated View

Patient Details

## Patient Admission Status

Admission Status	Patients	% of Total
------------------	----------	------------

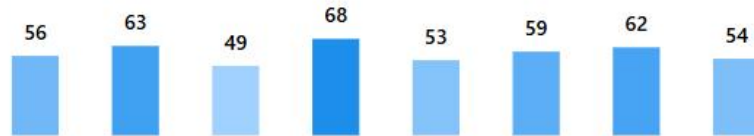
Admitted	231	49.78%
----------	-----	--------

Not Admitted	233	50.22%
--------------	-----	--------

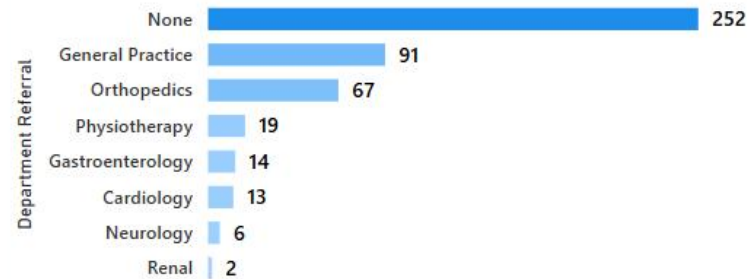
Total	464	100.00%
-------	-----	---------



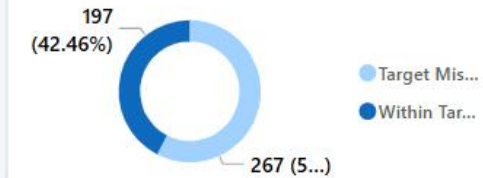
## No of Patients by Age Group



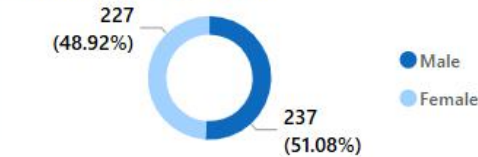
## No of Patients by Department Referral



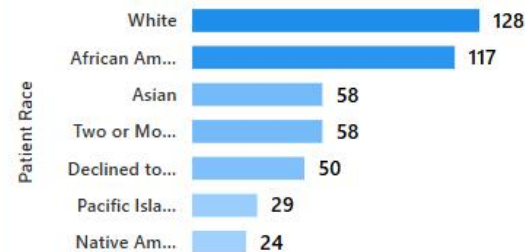
## % of Patients Seen Within 30 Minutes



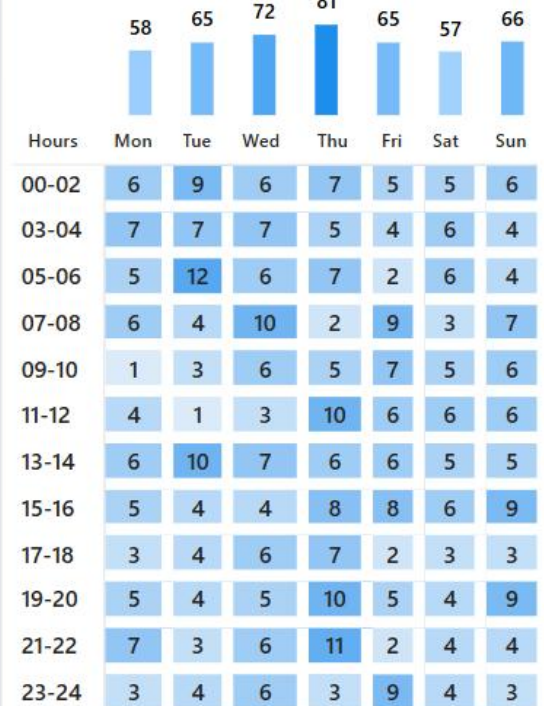
## No. of Patients by Gender



## No of Patients by Patient Race



## No of Patient by Day & Hour



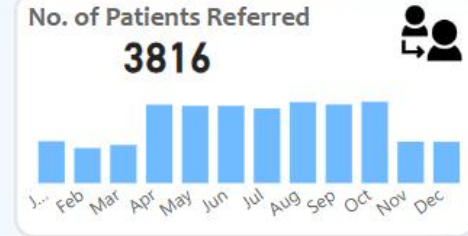
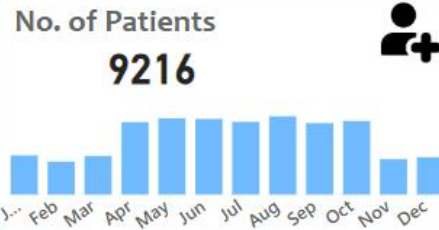


# HOSPITAL EMERGENCY ROOM DASHBOARD

## CONSOLIDATED VIEW

01-04-2023

30-10-2024



Monthly View

Consolidated View

Patient Details

### Patient Admission Status

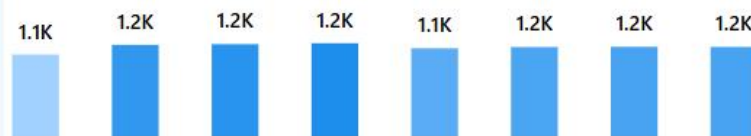
Admission Status	Patients	% of Total
------------------	----------	------------

Admitted	4612	50.04%
----------	------	--------

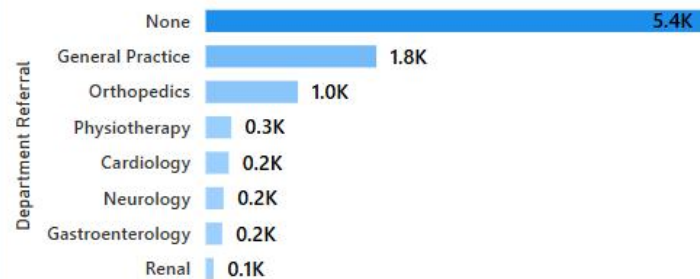
Not Admitted	4604	49.96%
--------------	------	--------

Total	9216	100.00%
-------	------	---------

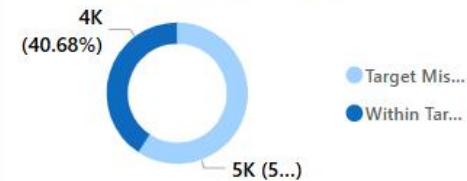
### No of Patients by Age Group



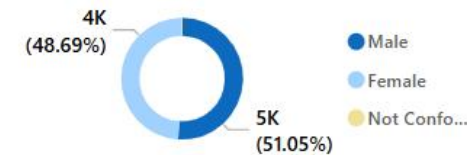
### No of Patients by Department Referral



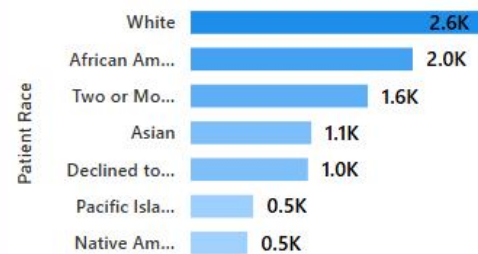
### % of Patients Seen Within 30 Minutes



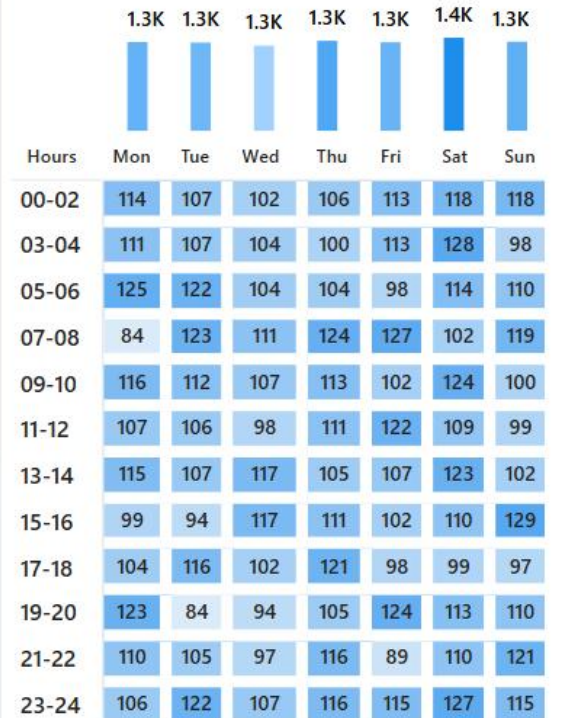
### No. of Patients by Gender



### No of Patients by Patient Race



### No of Patient by Day & Hour







Monthly View

Consolidated View

Patient Details

# HOSPITAL EMERGENCY ROOM DASHBOARD

## PATIENT DETAILS

01-04-2023



30-10-2024



Patient Id	Patient Name	Patient Gender	Patient Age	Patient Admin Date	Patient Race	Patient Waittime	Department Referral	Admission Status
100-04-3993	M St Ange	Female	29	04 April 2023	White	16	None	Not Admitted
100-17-5081	V Flicker	Male	67	14 January 2024	African American	60	None	Not Admitted
100-21-9648	W Marran	Female	39	17 January 2024	Pacific Islander	22	None	Admitted
100-34-6753	B Paulus	Male	43	13 May 2024	Pacific Islander	25	General Practice	Admitted
100-34-9587	U Lamburn	Male	20	01 April 2024	Declined to Identify	24	Neurology	Not Admitted
100-40-2709	O Cammack	Male	77	08 May 2024	White	48	None	Not Admitted
100-66-0896	I Prickett	Male	2	26 March 2024	African American	23	Orthopedics	Admitted
100-66-8222	F Mullane	Female	65	23 December 2023	Asian	17	General Practice	Not Admitted
100-67-1276	S Hallbird	Male	55	03 November 2023	White	11	Orthopedics	Admitted
100-70-0071	R Downham	Male	38	14 January 2024	African American	57	None	Not Admitted
100-72-5705	N Dudny	Female	60	19 June 2024	African American	45	None	Admitted
100-74-3943	M Hallard	Female	3	17 September 2023	White	14	None	Admitted
100-74-5636	A Warwicker	Female	47	13 August 2024	Declined to Identify	25	None	Not Admitted
100-79-0109	P Ulyatt	Female	19	27 February 2024	Pacific Islander	36	Neurology	Admitted
100-81-9769	Y Moncaster	Male	28	09 March 2024	White	59	None	Admitted
100-84-7203	K Ybarra	Female	37	13 June 2023	White	55	None	Not Admitted
101-08-8798	L Willeson	Female	72	31 July 2024	Two or More Races	48	None	Admitted
101-13-4808	V Gowdridge	Female	30	25 April 2023	Declined to Identify	30	None	Admitted