

Credit Card Transaction Report

55M

Sum of Revenue

8M

Sum of interest_e...

45M

Sum of total_tra...

656K

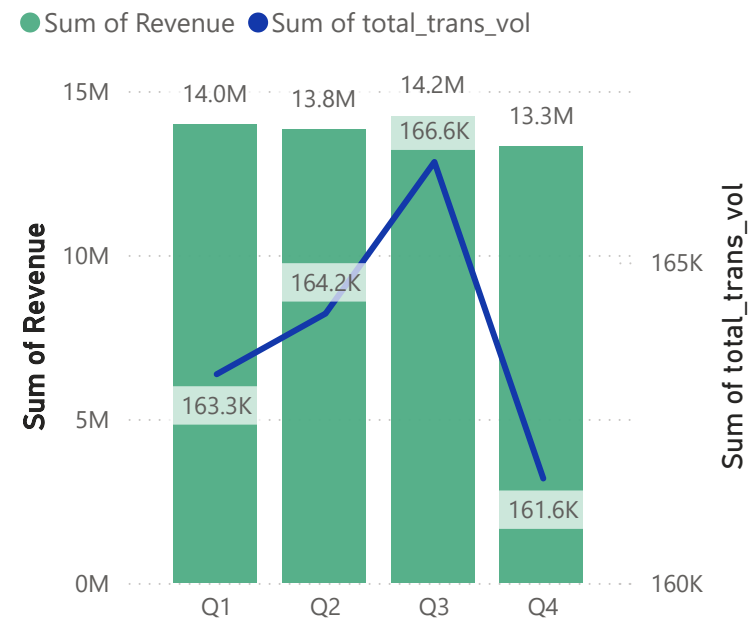
Sum of total_tran...

card_category	Sum of Revenue	Sum of total_trans_amt	Sum of interest_earned
Blue	46139398	36957875	6495888
Silver	5586332	4586746	812081
Gold	2454072	2024078	373784
Platinum	1135608	953314	161629
Total	55315410	44522013	7843382

week_start_date

All

QTR Revenue and Total Tran Count



Q4

796.68M

Q2

715.38M

Q3

734.04M

Q1

710.63M

F

739.07M

M

738.93M

Silver

740.41M

Gold

738.42M

Blue

738.99M

Platinum

729.88M

Med

739.67M

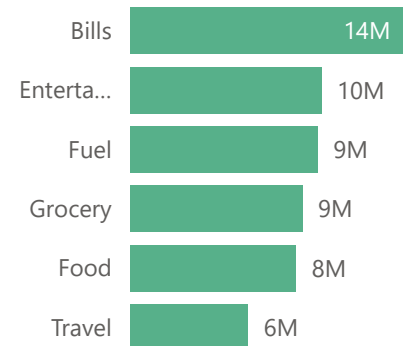
High

Low

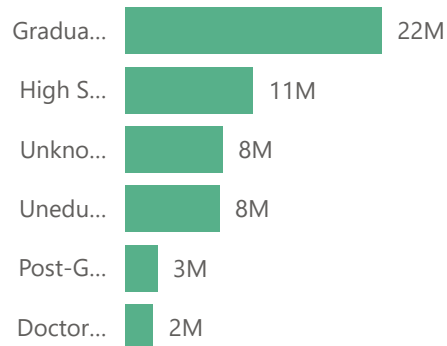
739.10M

738.20M

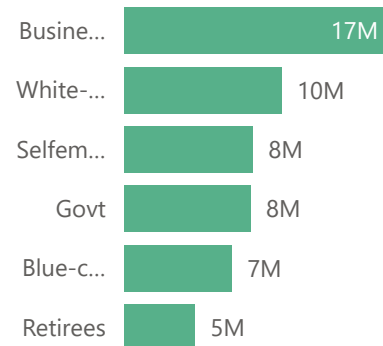
Revenue by Expenditure Type



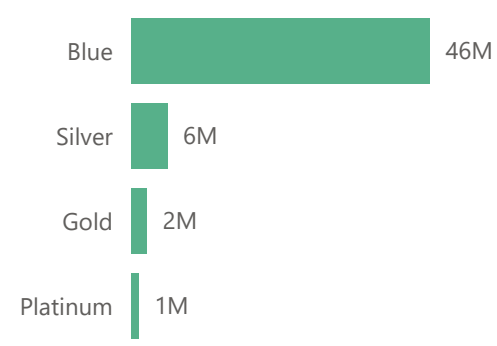
Education level



Customer Ocopation Type



Card Type



Chip Type

