



PDI (EV Inspection) Report

ID: 123
Assigned Expert Name: 123
Customer Name: 12

Generated: 2025-12-07 19:28:45

STEP 1 — CAR INSPECTION

Booking ID: 123

Assigned Expert Name: 123

Inspection Expert City: 132

Customer Name: 12

Date: 2025-12-10

Time: 19:30

Inspection Address: sda

OBD Scanning: Yes

STEP 2 — EXPERT DETAILS

Inspection 45 Minutes Delayed?: Yes

Date: 07-12-2025

Time: 07:21 PM

Latitude: 31.244753

Longitude: 75.702245

Location Address: Phagwara Tahsil, Punjab, 144411, India

Photo with Car Number Plate



STEP 3 — CAR DETAILS

Car Company: Not Selected

Car Variant: Not Selected

Car Registered State: Not Selected

Car Color: Not Selected

Car KM Current Reading: **Not Selected**

Number of Car Keys Available: **Not Selected**

Chassis Number: **Not Selected**

Engine Number: **Not Selected**

Car KM Reading Photo



Chassis No. Plate



STEP 4 — CAR DOCUMENTS

Vehicle Insurance: **Not Selected**

Form 22: **Not Selected**

Form 21: **Not Selected**

Registration Certificate: **Not Selected**

Road Tax Receipt: **Not Selected**

Warranty Card: **Not Selected**

Owner's Manual: **Not Selected**

Service Booklet: **Not Selected**

Bank finance NOC: **Not Selected**

Extended warranty: **Not Selected**

Accessories Invoice: **Not Selected**

STEP 5 — EXTERIOR BODY

Driver Front Door: **Not Selected**

Driver - Front Fender: **Not Selected**

Driver - Front Door Window: **Not Selected**

Driver - Side View Mirror Housing: **Not Selected**

Driver - Side View Mirror Glass: **Not Selected**

Driver - Indicator Front: **Not Selected**

Driver - Front Wheel Arch/ Fender Lining: **Not Selected**

Driver - Front Mud Flap: **Not Selected**

Driver - Front Cladding: **Not Selected**

Driver - Roof Rail: **Not Selected**

Driver - Door Sill: **Not Selected**

Driver -Back Door: **Not Selected**

Driver - Back Door Window: **Not Selected**

Driver - Rear Cladding: Not Selected
Driver - Rear Wheel Arch / Fender Lining: Not Selected
Driver - Back Mud Flap: Not Selected
Driver - Back Quarter Panel: Not Selected
Driver - Back Indicated: Not Selected
Passenger - Back Indicated: Not Selected
Rear Windshield: Not Selected
Connected Taillights: Not Selected
Driver Taillights: Not Selected
Passenger Taillights: Not Selected
Rear Number Plate: Not Selected
Front Bumper: Not Selected
Rear Bumper: Not Selected
Boot Space Door/ Backdoor: Not Selected
Passenger - Back Door: Not Selected
Passenger - Back Door Window: Not Selected
Passenger - Rear Cladding: Not Selected
Passenger - Rear Wheel Arch / Fender Lining: Not Selected
Passenger - Back Mud flap: Not Selected
Charger Flap: Not Selected
Passenger Door Sill: Not Selected
Passenger Back Quarter Panel: Not Selected
Passenger - Roof Rail: Not Selected
Passenger Front Door: Not Selected
Passenger Front Door Window: Not Selected
Passenger Side View Mirror Housing: Not Selected
Passenger Side View Mirror Glass: Not Selected
Passenger Front Indicator: Not Selected
Passenger Front Fender: Not Selected
Passenger - Front Wheel Arch / Fender Lining: Not Selected
Passenger - Front Mud flap: Not Selected
Passenger - Front Cladding: Not Selected
Windshields: Not Selected
Match all Glasses Serial Number: Not Selected
Front Bonnet Top: Not Selected
Front Grill: Not Selected
Fog Light's: Not Selected
Driver Headlight: Not Selected
Passenger Headlight: Not Selected
Front Number Plate: Not Selected
Car Roof Outside: Not Selected

STEP 6 — BATTERY, CHARGER AND HOOD

Charger Output (KilloWatts): **Not Selected**

Charger: **Not Selected**

Charger Port: **Not Selected**

Battery Charging on Connecting Charger: **Not Selected**

Motor Coolant Level: **Not Selected**

Motor: **Not Selected**

Abnormal Motor Noise: **Not Selected**

Cables: **Not Selected**

Fuse Box: **Not Selected**

Auxilliary Battery: **Not Selected**

Charger Photo

Charger Port Photo

STEP 7 — BODY FRAME ACCIDENTAL CHECKLIST

Radiator Core Support: **Not Selected**

Match Chassis No Plate with the Real Body: **Not Selected**

Driver side Strut Tower Apron: **Not Selected**

Passenger Strut Tower Apron: **Not Selected**

Driver side Front Rail: **Not Selected**

Passenger Side Front Rail: **Not Selected**

Front Bonnet UnderBody: **Not Selected**

Driver Side A Pillar: **Not Selected**

Driver Side B Pillar: **Not Selected**

Driver Side C Pillar: **Not Selected**

Driver Side D Pillar: **Not Selected**

Driver Side Running Board: **Not Selected**

Boot Lock Pillar: **Not Selected**

Boot Floor: **Not Selected**

Rear Sub Frame / Z Axle: **Not Selected**

Passenger Side D Pillar: **Not Selected**

Passenger Side C Pillar: **Not Selected**

Passenger Side B Pillar: **Not Selected**

Passenger Side A Pillar: **Not Selected**

Passenger Side Running Board: **Not Selected**

STEP 8 — ELECTRICAL AND INTERIOR

Central Lock Working: **Not Selected**

Ignition Switch / Push Button: **Not Selected**

Driver - Front Indicator: **Not Selected**

Passenger - Front Indicator: **Not Selected**

Driver Headlight: Not Selected
Passenger Headlight: Not Selected
Driver Headlight Highbeam: Not Selected
Passenger Headlight Highbeam: Not Selected
Front Number Plate Light: Not Selected
Driver Back Indicator: Not Selected
Passenger Back Indicator: Not Selected
Back Number Plate Light: Not Selected
Brake Light Driver: Not Selected
Brake Light Passenger: Not Selected
Driver Tail Light: Not Selected
Passenger Tail Light: Not Selected
Steering Wheel Condition: Not Selected
Steering Mountain Controls: Not Selected
Back Camera: Not Selected
Reverse Parking Sensor: Not Selected
Multi Function Display: Not Selected

Multi Function Display (Car On)

Multi Function Display (Car Start)

Car Horn: Not Selected
Entertainment System: Not Selected
Cruise Control: Not Selected
Interior Lights: Not Selected
Sun Roof: Not Selected
Bonnet Release Operation: Not Selected
Charging Port Cap Release Operation: Not Selected
Window Safety Lock: Not Selected
Driver ORVM Controls: Not Selected
Passenger ORVM Controls: Not Selected
Glove Box: Not Selected
Wiper: Not Selected
Rear View Mirror: Not Selected
Dashboard Condition: Not Selected
Car Roof From Inside: Not Selected

Car Roof From Inside Image

Seat Adjustment Driver Side: Not Selected
Front Driver Side Seat Condition: Not Selected
Front Driver Side Floor: Not Selected
Front Driver Side Seat Belt: Not Selected
Front Passenger Side Seat Condition: Not Selected

Front Passenger Side Floor: Not Selected

Front Passenger Side Seat Belt: Not Selected

Seat Adjustment Passenger Side: Not Selected

Window Driver Side: Not Selected

Window Passenger Rear Side: Not Selected

Window Driver Rear Side: Not Selected

Seat Adjustment Driver Rear Side: Not Selected

Back Driver Side Floor: Not Selected

Back Driver Side Seat Belt: Not Selected

Back Driver Side Seat Condition: Not Selected

Back Passenger Side Floor: Not Selected

Back Passenger Side Seat Condition: Not Selected

Back Passenger Side Seat Belt: Not Selected

Child Safety Lock: Not Selected

Window Passenger Side: Not Selected

Seat Adjustment Passenger Rear Side: Not Selected

STEP 9 — WARNING LIGHTS

Charging System Warning: Not Selected

Power Steering Problem: Not Selected

ABS Sensor Problem: Not Selected

Airbag Sensor Problem: Not Selected

Battery Problem: Not Selected

Low Coolant / Overheating: Not Selected

Brake System Warning: Not Selected

Any Other Lights Found?: Not Selected

STEP 10 — AIR CONDITIONING

Air Conditioning Turning On: Not Selected

Air Condition Direction Mode Working: Not Selected

De Fogger Front Vent Working: Not Selected

De Fogger rear Vent Working: Not Selected

Air Conditioning All Vents: Not Selected

AC Abnormal Vibration: Not Selected

STEP 11 — BRAKES & STEERING

Brake Pedal: Not Selected

Steering Rotating Smoothly: Not Selected

Steering Coming Back While Driving: Not Selected

Steering Weird Noise: Not Selected

Alignment: Not Selected

Bubbling: Not Selected

Steering Vibration: **Not Selected**

STEP 12 — AXLE

Left Axle: **Not Selected**

Right Axle: **Not Selected**

Abnormal Noise: **Not Selected**

STEP 13 — TYRES

Tyre Size: **Not Selected**

Tyre Type: **Not Selected**

Rim Type: **Not Selected**

Driver Front Tyre Depth Check: **Not Selected**

Driver Front Tyre Shape: **Not Selected**

Driver Back Tyre Depth Check: **Not Selected**

Driver Back Tyre Shape: **Not Selected**

Passenger Back Tyre Depth Check: **Not Selected**

Passenger Back Tyre Shape: **Not Selected**

Passenger Front Tyre Depth Check: **Not Selected**

Passenger Front Tyre Shape: **Not Selected**

Stepney Tyre Depth Check: **Not Selected**

Stepney Front Tyre Shape: **Not Selected**

Sign of Camber Issue: **Not Selected**

Driver Front Tyre Tread Depth

Driver Back Tyre Tread Depth

Passenger Back Tyre Tread Depth

Passenger Front Tyre Tread Depth

Stepney Tyre Tread Depth

STEP 14 — BRAKES

Brake Pads Front Driver Side: **Not Selected**

Brake Discs Front Driver Side: **Not Selected**

Brake Calipers Front Driver Side: **Not Selected**

Brake Pads Front Passenger Side: **Not Selected**

Brake Discs Front Passenger Side: **Not Selected**

Brake Calipers Front Passenger Side: **Not Selected**

Brake Pads Back Passenger Side: **Not Selected**

Brake Discs Back Passenger Side: **Not Selected**

Brake Calipers Back Passenger Side: **Not Selected**

Brake Pads Back Driver Side: **Not Selected**

Brake Discs Back Driver Side: **Not Selected**

Brake Calipers Back Driver Side: **Not Selected**

Brake Fluid Reservoir: **Not Selected**

Brake Fluid Cap: **Not Selected**

Parking Hand Brake: **Not Selected**

STEP 15 — SUSPENSION

Car Height: Not Selected

Shocker Bounce Test: Not Selected

Driver Side Suspension Assembly: Not Selected

Passenger Side Suspension Assembly: Not Selected

Passenger Side Shocker Leakage: Not Selected

Driver Side Shocker Leakage: Not Selected

STEP 16 — UNDER BODY

Driver Side Body Chasis: Not Selected

Passenger Side Body Chasis: Not Selected

Rear Subframe: Not Selected

Front Protection Cover: Not Selected

Underbody Cables: Not Selected

Rear Protection Cover: Not Selected

Any Fuel Leaks under Body: Not Selected

Underbody Left

Underbody Right

Underbody Rear

Underbody Front


STEP 17 — EQUIPMENTS

Tool Kit: Not Selected


Tool Kit Image

STEP 18 — CAR IMAGES


Front




Back




Driver Side



Passenger Side



Front Dashboard



STEP 19 — FINAL RESULT

Any Issues Found in Car: Nooo

Photo of Issues



STEP 20 — PAYMENT TAKING

Payment: Yes

Payment Type: Online

Amount Paid: 1000

Payment Proof



Car Inspection Expert System

This report contains complete inspection data from all 19 steps.

Report generated on 2025-12-07 19:28:46