



# Sales Performance Summary

Executive overview of global retail performance

Market

All

Year

Total Sales

\$12.64M

Total Profit

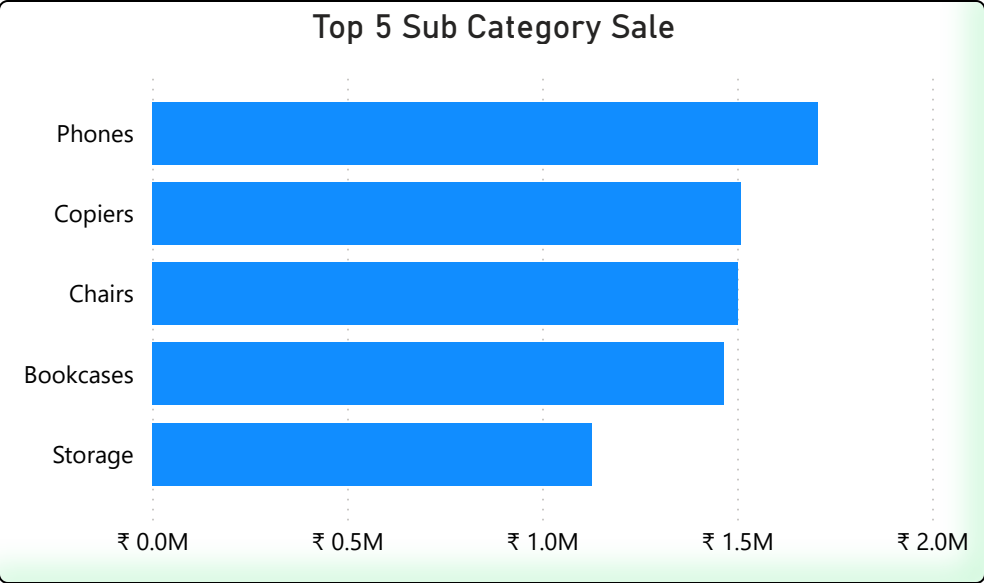
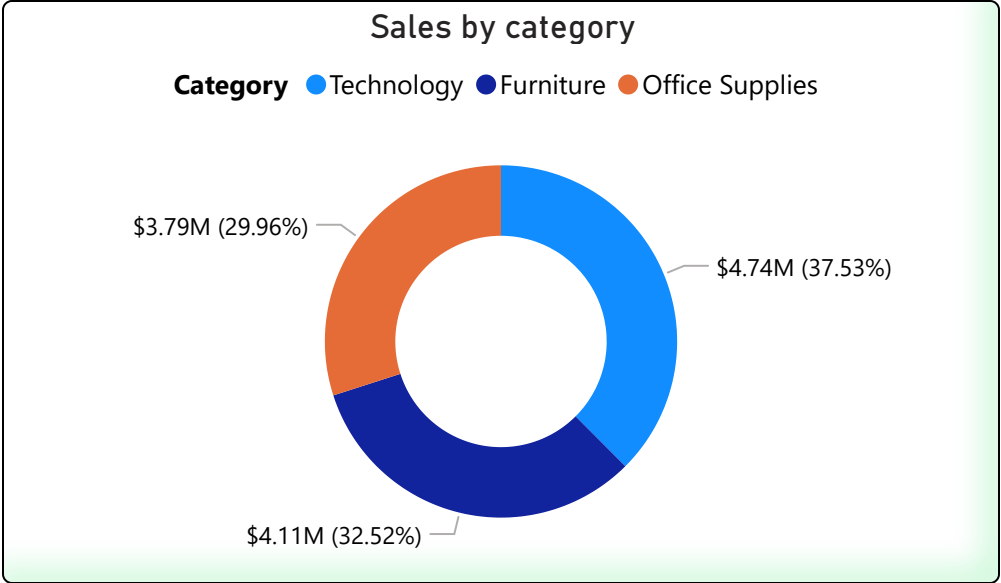
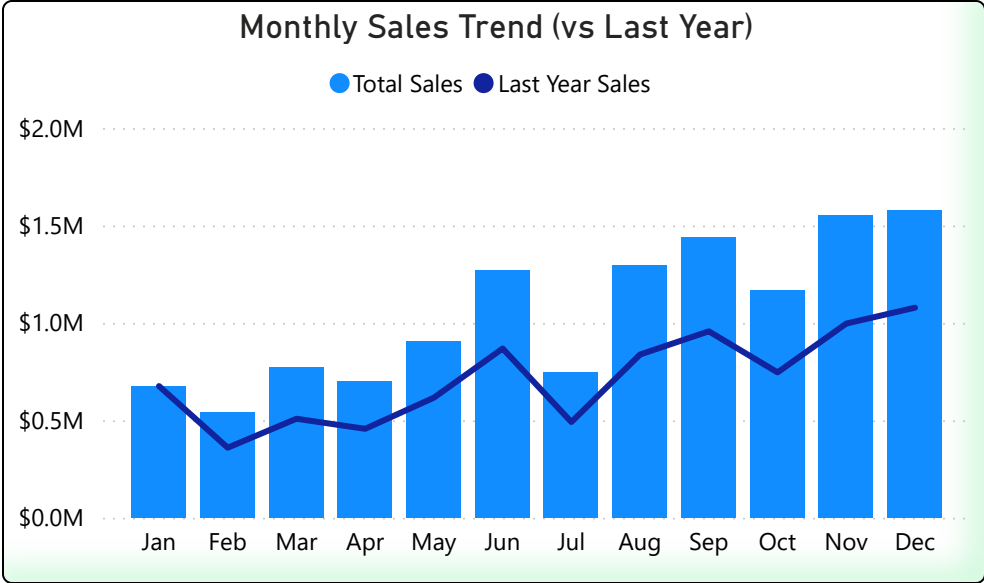
\$1.47M

Profit Margin %

11.61%

Sales YOY Growth

47.28%



Market	Total Sales	Profit Margin %	Quantity Sold
Apac	\$35,85,744.13	12.16%	41226
Eu	\$29,38,089.06	12.69%	37773
Us	\$22,97,200.86	12.47%	37873
Latam	\$21,64,605.17	10.24%	38526
Emea	\$8,06,161.31	5.45%	11517
Africa	\$7,83,773.21	11.34%	10564
Canada	\$66,928.17	26.62%	833
Total	\$1,26,42,501.91	11.61%	178312