

Cucumber Report

Feb 1, 2023, 1:19:04 PM

Start : Feb 01, 1:18:56.896 PM

End : Feb 01, 1:19:02.046 PM

Duration : 5.150 s

Features

Scenarios

Steps

PASSED - 1

FAILED - 0

SKIPPED - 0

PASSED - 5

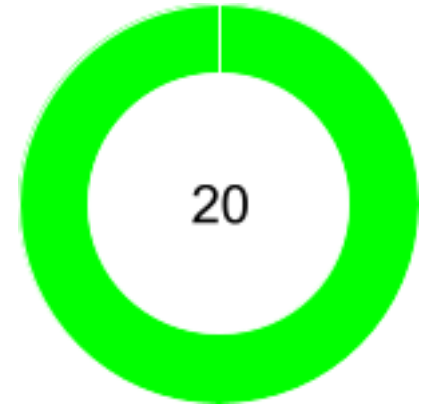
FAILED - 0

SKIPPED - 0

PASSED - 20

FAILED - 0

SKIPPED - 0

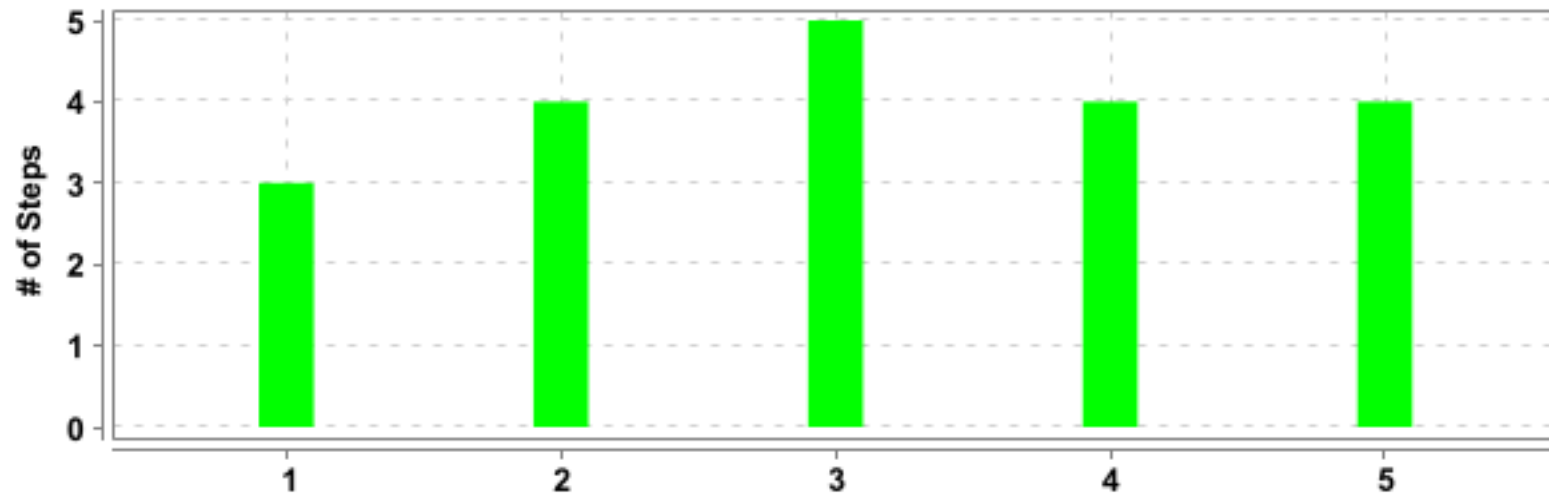


Feature		Scenario				Step			
Name	Duration	T	P	F	S	T	P	F	S
<u>Validating Ecommerce_API's</u>	5.150 s	5	5	0	0	20	20	0	0

Tag	Scenario				Feature			
Name	T	P	F	S	T	P	F	S
@LoginForEcommerce	1	1	0	0	1	1	0	0
@AddProduct	1	1	0	0	1	1	0	0
@PlacingOrder	1	1	0	0	1	1	0	0
@FetchingOrderDetails	1	1	0	0	1	1	0	0
@DeleteProduct	1	1	0	0	1	1	0	0





#	Feature Name	T	P	F	S	Duration
1	<u>Validating Ecommerce_API's</u>	5	5	0	0	5.150 s

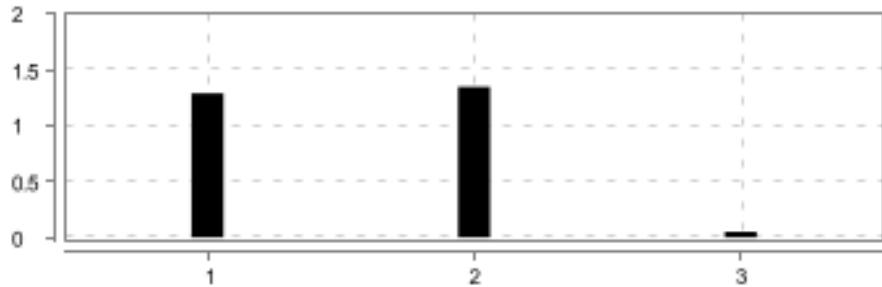



#	Feature Name	Scenario Name	T	P	F	S	Duration
1	<u>Validating Ecommerce_API's</u>	<u>Login validation for ecommerce site</u>	3	3	0	0	2.707 s
2	<u>Validating Ecommerce_API's</u>	<u>Validating Addition of the product</u>	4	4	0	0	1.330 s
3	<u>Validating Ecommerce_API's</u>	<u>Placing the order for product created</u>	5	5	0	0	0.429 s
4	<u>Validating Ecommerce_API's</u>	<u>Fetching the order details</u>	4	4	0	0	0.292 s
5	<u>Validating Ecommerce_API's</u>	<u>Deleting the product</u>	4	4	0	0	0.323 s

Validating Ecommerce_API's

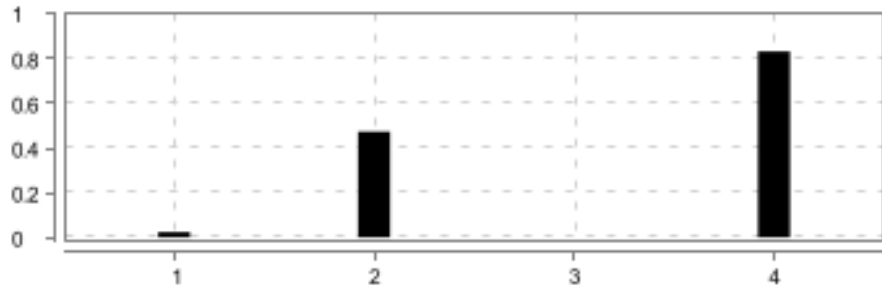

PASSED	DURATION - 5.150 s	Scenarios		Steps	
/ 1:18:56.896 PM // 1:19:02.046 PM /		Total - 5		Total - 20	
		Pass - 5		Pass - 20	
		Fail - 0		Fail - 0	
		Skip - 0		Skip - 0	

Login validation for ecommerce site

<div>PASSED</div>	<div>DURATION - 2.707 s</div>	<div></div>	<div>Steps</div>	<div></div>
<div>/ 1:18:56.906 PM // 1:18:59.613 PM /</div>			<div>Total - 3</div>	
<div>Validating Ecommerce_API's</div>			<div>Pass - 3</div>	
<div>@LoginForEcommerce</div>			<div>Fail - 0</div>	
			<div>Skip - 0</div>	

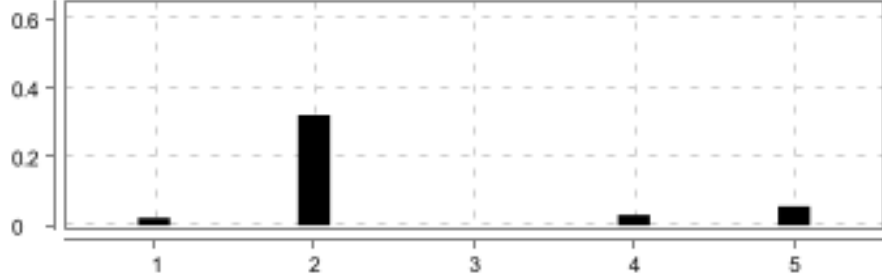

#	Step / Hook Details	Status	Duration
1	Given Body payload with credentials "srimannaidu7849@gmail.com" and "Sriman@7849"	PASSED	1.290 s
2	When user calls the resource "Login_API" with "POST" method	PASSED	1.350 s
3	Then the API call will get success with status code 200	PASSED	0.051 s

Validating Addition of the product

<div>PASSED</div> <div>DURATION - 1.330 s</div>	<div></div>	<div>Steps</div> <div>Total - 4</div> <div>Pass - 4</div> <div>Fail - 0</div> <div>Skip - 0</div>	<div></div>
<div>/ 1:18:59.636 PM // 1:19:00.966 PM /</div>			
<div>Validating Ecommerce_API's</div>			
<div>@AddProduct</div>			

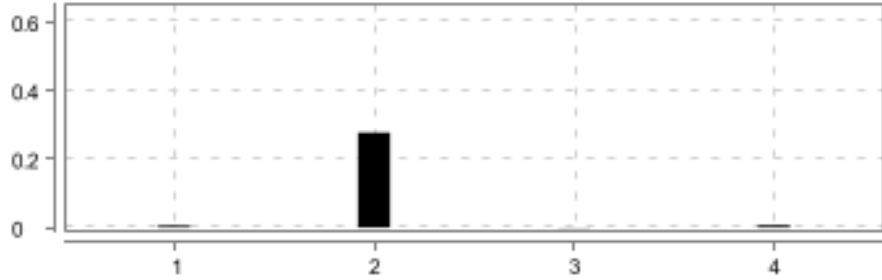

#	Step / Hook Details	Status	Duration
1	Given The authorization token is fetched with the data "Laptop", "Electronics", "Computer devices", "90000","Best Laptop", "everyone"	PASSED	0.023 s
2	When user calls the resource "ADD_PRODUCT_API" with "POST" method	PASSED	0.473 s
3	Then the API call will pass successfully with status code 201	PASSED	0.000 s
4	And The "message" will be rendered as "Product Added Successfully"	PASSED	0.833 s

Placing the order for product created

PASSED	DURATION - 0.429 s		Steps Total - 5 Pass - 5 Fail - 0 Skip - 0				
/ 1:19:00.978 PM // 1:19:01.407 PM /							
Validating Ecommerce_API's							
@PlacingOrder							

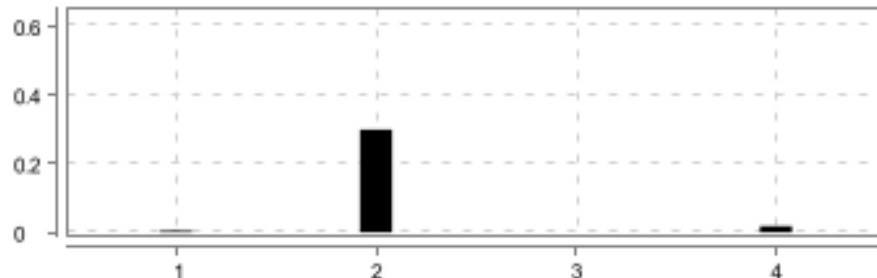

#	Step / Hook Details	Status	Duration
1	Given sending the placing order payload with required properties	PASSED	0.022 s
2	When user calls the resource "PLACE_ORDER_API" with "POST" method	PASSED	0.321 s
3	Then the API call will pass successfully with status code 201	PASSED	0.000 s
4	And The "message" will be rendered as "Order Placed Successfully"	PASSED	0.031 s
5	And the orderNumber is fetched	PASSED	0.055 s

Fetching the order details

PASSED	DURATION - 0.292 s		Steps Total - 4 Pass - 4 Fail - 0 Skip - 0	
/ 1:19:01.421 PM // 1:19:01.713 PM /				
Validating Ecommerce_API's				
@FetchingOrderDetails				

#	Step / Hook Details	Status	Duration
1	Given Fetching the order details by sending orderNumber as query parameter	PASSED	0.006 s
2	When user calls the resource "GET_ORDER_API" with "GET" method	PASSED	0.277 s
3	Then the API call will pass successfully with status code 200	PASSED	0.001 s
4	And The message will be displayed as "Orders fetched for customer Successfully"	PASSED	0.007 s

Deleting the product

PASSED	DURATION - 0.323 s		Steps Total - 4 Pass - 4 Fail - 0 Skip - 0	
/ 1:19:01.723 PM // 1:19:02.046 PM /				
Validating Ecommerce_API's				
@DeleteProduct				

#	Step / Hook Details	Status	Duration
1	Given Fetching the productId that to be deleted	PASSED	0.005 s
2	When user calls the resource "DELETE_PRODUCT_API" with "DELETE" method	PASSED	0.299 s
3	Then the API call will pass successfully with status code 200	PASSED	0.000 s
4	And The "message" is "Product Deleted Successfully"	PASSED	0.018 s