

Sales Dashboard

Product Category

☐ Furniture

☐ Office Supplies

☐ Technology

Manager

☐ Chris

☐ Erin

☐ Sam

☐ William

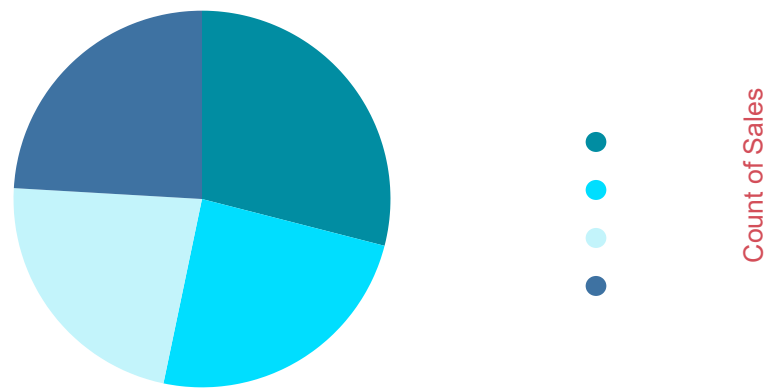
Sales Trend Over Time



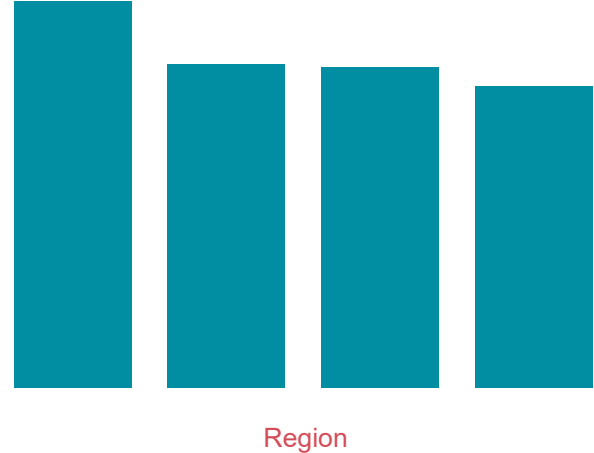
Top Customer



Average Ship Date for Each Manager



Sales By Region



Top Profit Making Manager



Sales Dashboard

Product Category

☐ Furniture

☐ Office Supplies

☐ Technology

Manager

☐ Chris

☐ Erin

☐ Sam

☐ William

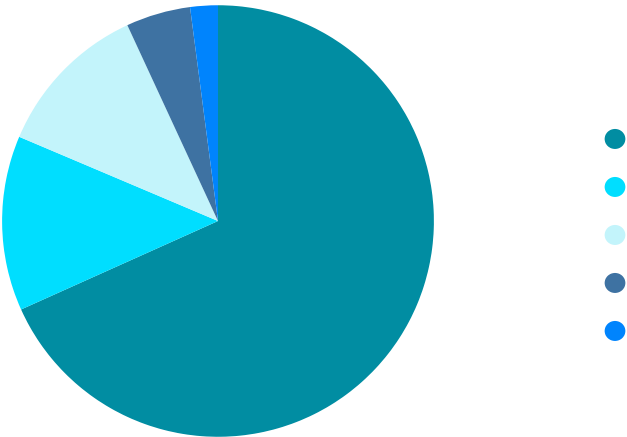
Top Product By Each Manager Sold

Manager	Product Name	Count of Product Name
Chris	Bevis 36 x 72 Conference Tables	2
Sam	Bevis 36 x 72 Conference Tables	3
William	Bevis 36 x 72 Conference Tables	4

Customer Buying Many Items

Customer Buying Fewest Items

Top 5 Product



Top Product Category



Most Ordered Product

Least Ordered Product

Sum of Quantity ordered new