



Payment_Status

- ☐ Failed
- ☐ Insufficient amount
- ☐ Server error
- ☐ Successful

Service

- ☐ Insurance
- ☐ Loans
- ☐ Money_Transfer
- ☐ Recharge_Bills

Service Type

- ☐ Bike
- ☐ Bike Loan
- ☐ Cable TV
- ☐ Car
- ☐ Credit Score
- ☐ DTH
- ☐ FASTag Recharge
- ☐ Gold Loan
- ☐ Health
- ☐ Mobile Recharge
- ☐ Mutual Fund

3.47bn

Sum of Amount



11.58K

Average of Amount



20.00

Min of Amount

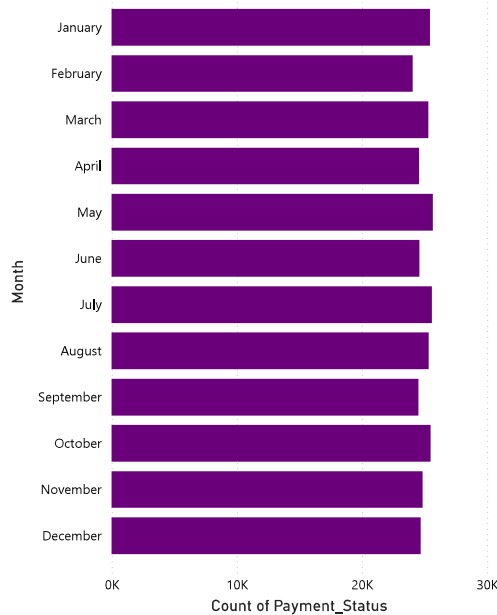


100.0K

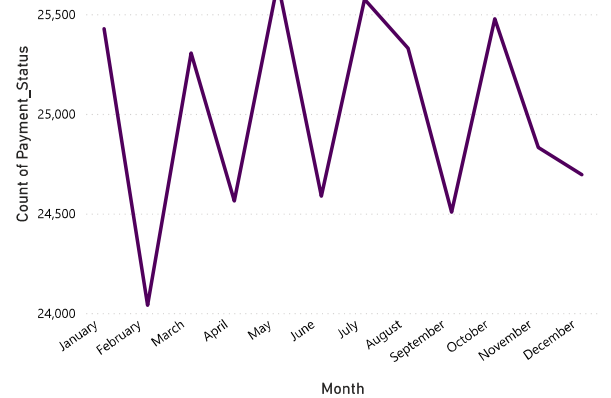
Max of Amount



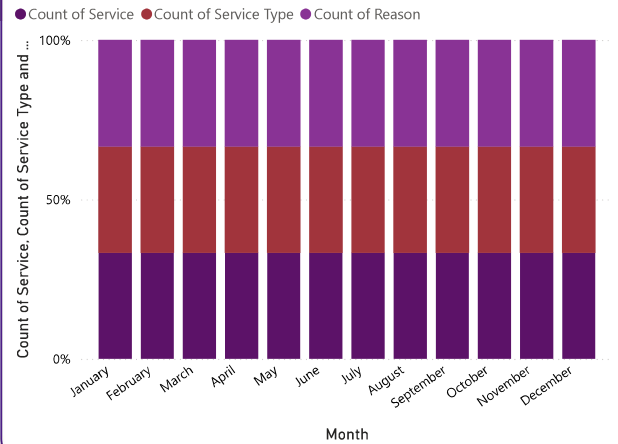
Count of Payment_Status by Month



Count of Payment_Status by Month



Count of Service, Count of Service Type and Count of Reason by Month





Insurance_Type

- ☐ (Blank)
- ☐ Bike
- ☐ Car
- ☐ Health
- ☐ Term Life

Payment_Status

- ☐ (Blank)
- ☐ Failed
- ☐ Successful

Reason

- ☐ (Blank)
- ☐ Insufficient amount
- ☐ Server error
- ☐ Successful
- ☐ Wrong PIN

Overall Premium
Collected

512.9M

Premium Amount
Average

10.3K

Peak Premium Value

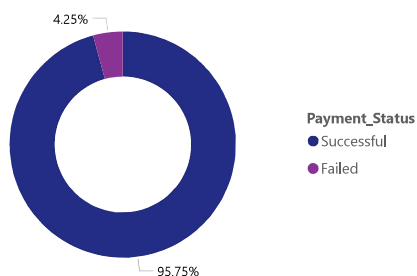
20.0K

Least Premium Value

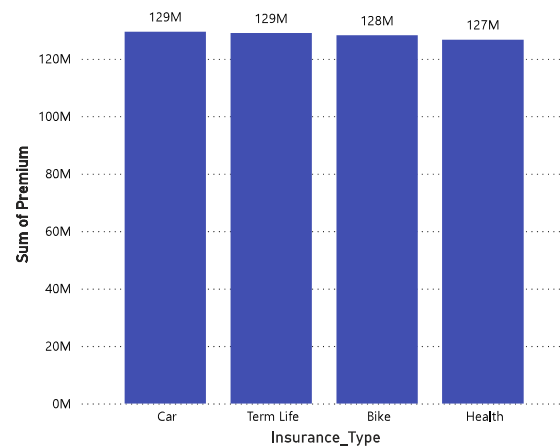
500.2

| Year | Month | Payment_Status |
|------|-----------|----------------|
| 2024 | January | Failed |
| 2024 | February | Failed |
| 2024 | March | Failed |
| 2024 | April | Failed |
| 2024 | May | Failed |
| 2024 | June | Failed |
| 2024 | July | Failed |
| 2024 | August | Failed |
| 2024 | September | Failed |
| 2024 | October | Failed |
| 2024 | November | Failed |

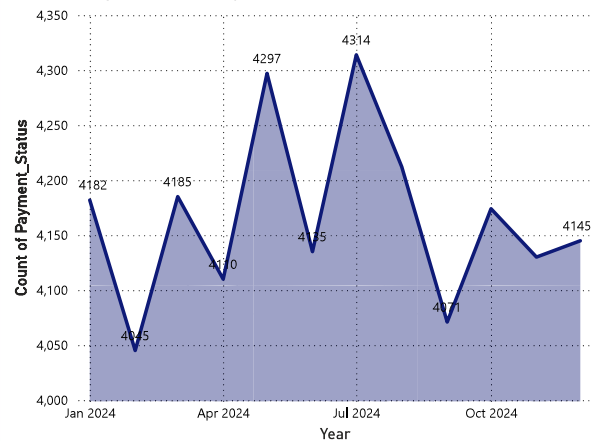
Count of Reason by Payment_Status



Sum of Premium by Insurance_Type



Count of Payment_Status by Year, Quarter and Month





Cumulative Loan Amount

2.5bn

Typical Loan Size

50.7K

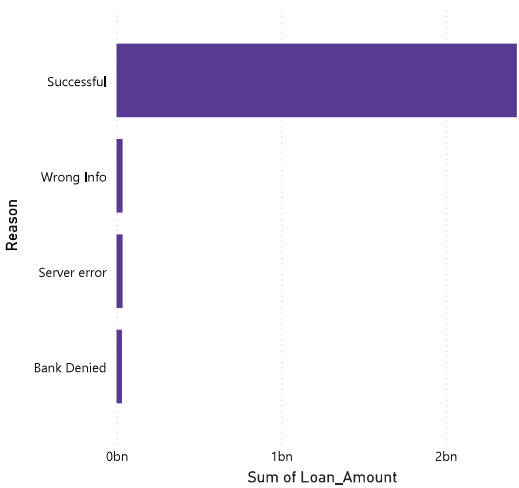
Least Loan Amount

1.0K

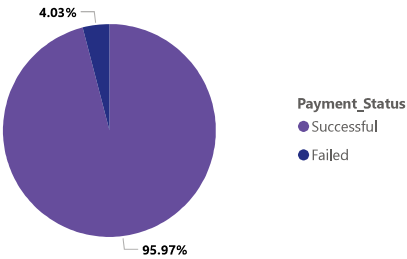
Largest Disbursed Loan

100.0K

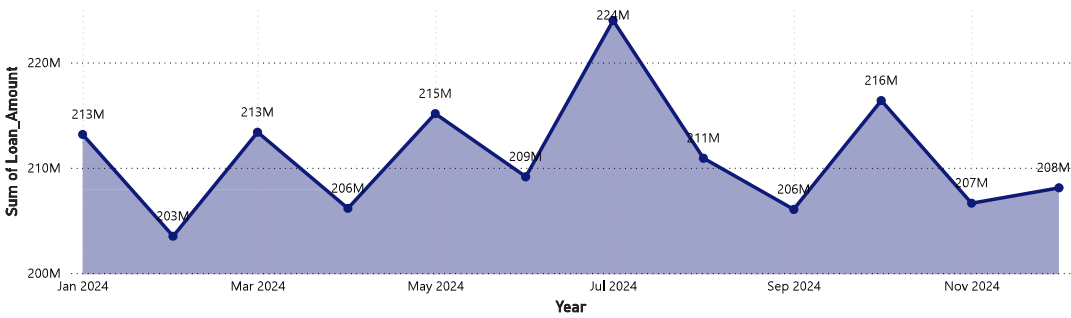
Sum of Loan_Amount by Reason



Sum of Loan_Amount by Payment_Status



Sum of Loan_Amount by Year, Quarter and Month





Payment_Status

- ☐ (Blank)
- ☐ Failed
- ☐ Successful

Reason

- ☐ (Blank)
- ☐ Insufficient amount
- ☐ Server error
- ☐ Successful
- ☐ Wrong PIN

Transfer_Type

- ☐ (Blank)
- ☐ To Mobile Number
- ☐ To QR Code
- ☐ To Self Account
- ☐ To UPI ID

Overall Funds Transferred

378.2M

Typical Transfer Value

2.5K

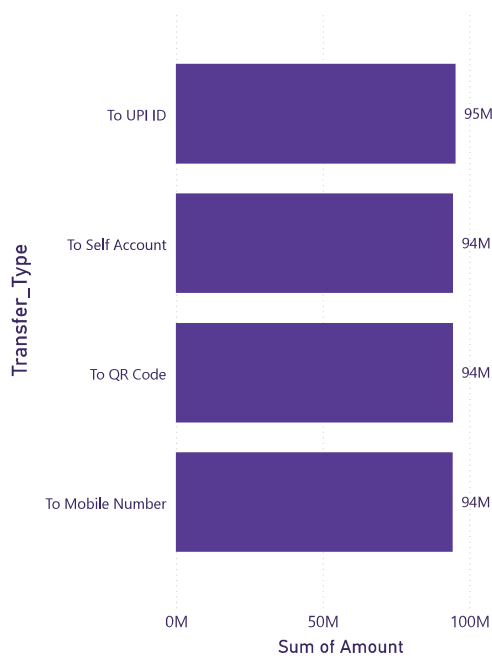
Least Money Transfer

50.0

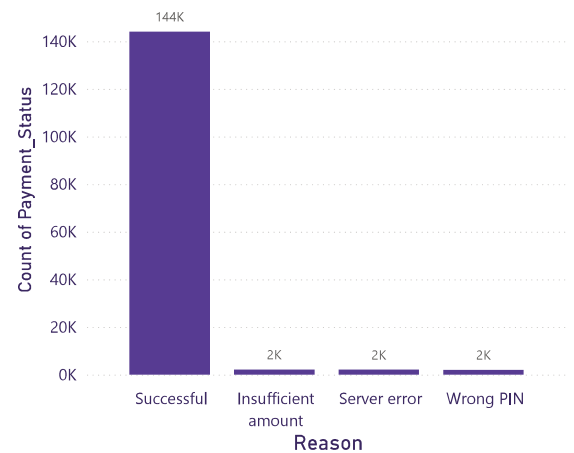
Peak Transfer Value

5.0K

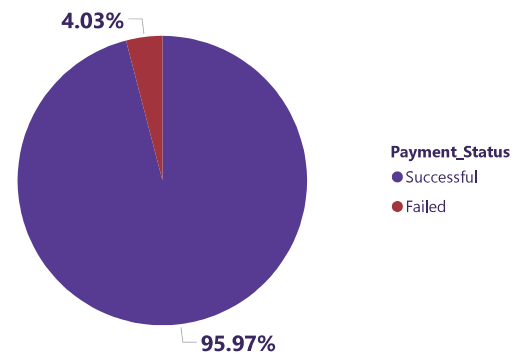
Sum of Amount by Transfer_Type



Payment Status Count by Reason



Sum of Amount by Payment_Status





Recharge_Type

- ☐ (Blank)
- ☐ Cable TV
- ☐ DTH
- ☐ Electricity Bill
- ☐ Mobile Recharge

Reason

- ☐ (Blank)
- ☐ Insufficient amount
- ☐ Server error
- ☐ Successful

50.69M

Sum of Amount



1.01K

Average of Amount



20.00

Min of Amount



2.00K

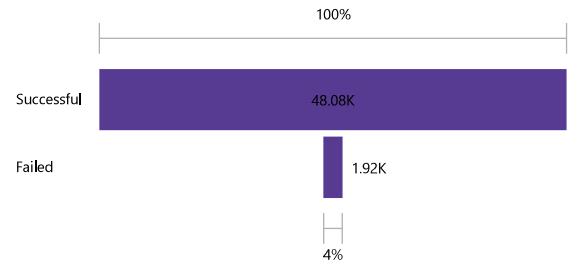
Max of Amount



| Year | Month | Payment_Status |
|------|----------|----------------|
| 2024 | January | Failed |
| 2024 | January | Successful |
| 2024 | February | Failed |
| 2024 | February | Successful |
| 2024 | March | Failed |
| 2024 | March | Successful |
| 2024 | April | Failed |
| 2024 | April | Successful |
| 2024 | May | Failed |
| 2024 | May | Successful |
| 2024 | June | Failed |

| Year | Month | Recharge_Type |
|------|-----------|------------------|
| 2024 | January | Mobile Recharge |
| 2024 | February | Mobile Recharge |
| 2024 | March | Mobile Recharge |
| 2024 | April | Mobile Recharge |
| 2024 | May | Mobile Recharge |
| 2024 | June | Mobile Recharge |
| 2024 | July | Mobile Recharge |
| 2024 | August | Mobile Recharge |
| 2024 | September | Mobile Recharge |
| 2024 | October | Mobile Recharge |
| 2024 | November | Mobile Recharge |
| 2024 | December | Mobile Recharge |
| 2024 | January | Electricity Bill |

Count of Reason by Payment_Status



Count of Payment_Status by Month

