



# College Data Analysis

AWADHESH PRATAP SINGH



## 🎯 Project Objective:

This project focuses on analyzing the admission, academic, and placement data of **XYZ College**, Lucknow to uncover meaningful patterns and insights. The goal is to **understand city-wise and branch-wise student trends, evaluate placement performance including CTC and conversion ratios, and study the impact of CGPA**, attendance, and skills on placement success. The analysis also highlights skill gaps vs industry requirements, identifies top recruiters and hiring patterns, and pinpoints stages where students face the most challenges.

Overall, the objective is to provide actionable insights that help the college **increase admissions, improve placement outcomes**, and strengthen its long-term success.



## Welcome to College Data Analysis Report (Overview)

Total Student

900

Total Placed Student

572

Overall Placement %

63.56

Highest CTC Offered

₹ 19.90

Average CTC Offered

₹ 8.21

Total Branches

8

Top Performing Branch

ME

Total Company Count

300

Average CGPA

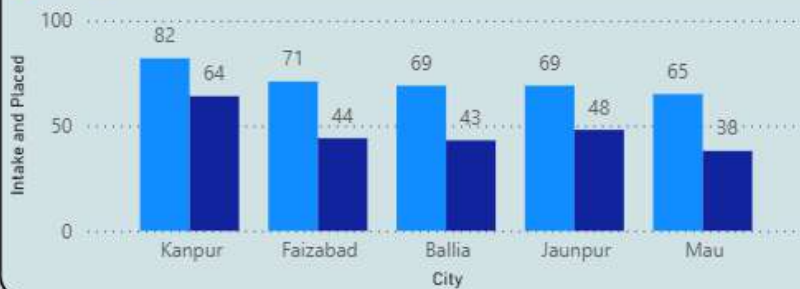
7.99

Max CGPA

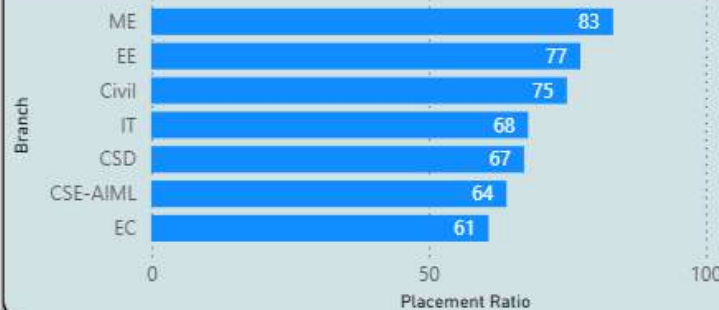
9.80

### City Wise IntakeVS Placement

● Intake ● Placed



### Branch Wise Placement Ratio



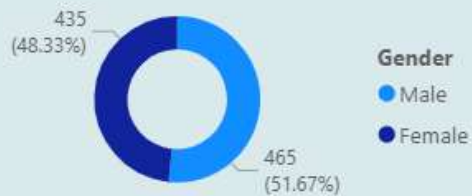
Branch

All

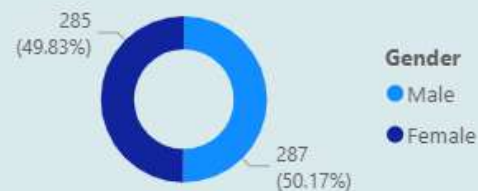
City

All

### Gender wise Intake



### Gender wise Placement



Top Performing City

Kanpur



## Welcome to College Data Analysis Report (Admission Analysis)

Total Seats

1000

Total Intake

900

Total Branches

8

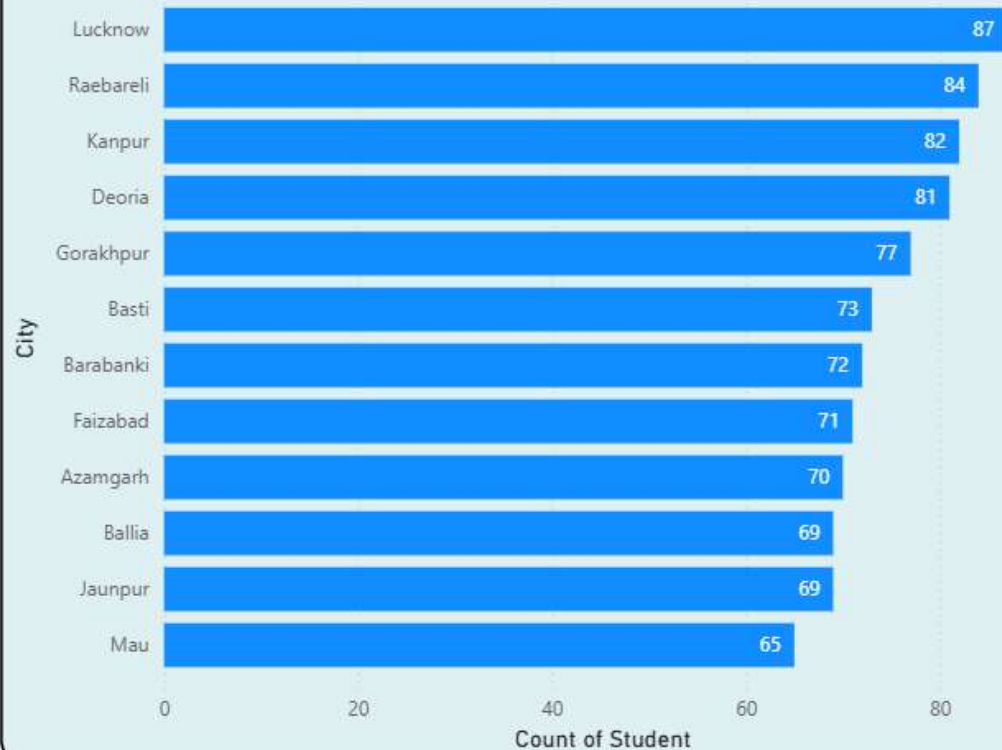
Top Branche

CSE

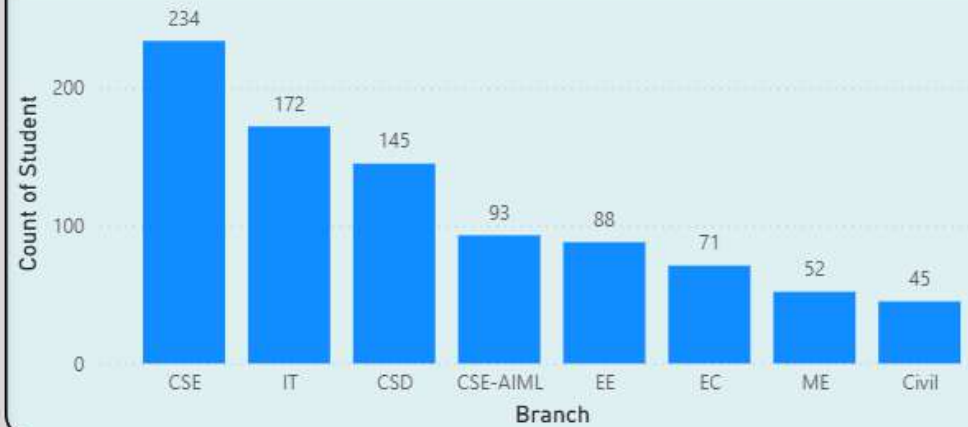
Top City

Lucknow

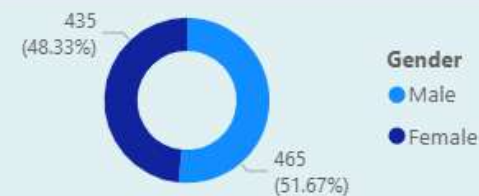
Branch wise Intake



Branch wise Intake



Gender wise Intake



Branch

All





## Welcome to College Data Analysis Report (Academic Analysis)

Total Intake

900

Average CGPA

7.99

MAX CGPA

9.80

Average Attendance

73.18

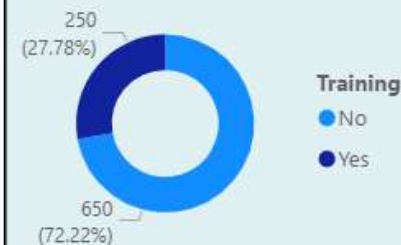
Total Trained Student

250

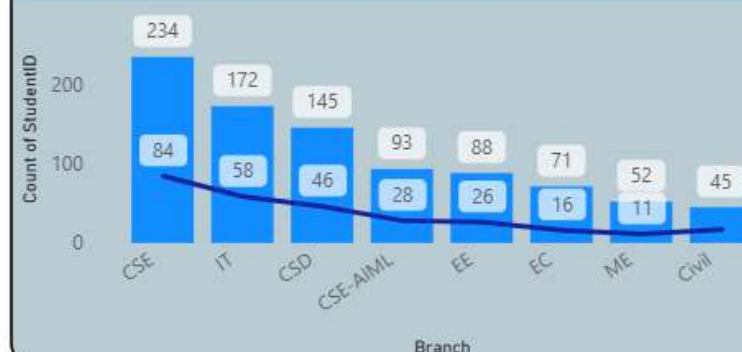
### Branch wise Average CGPA



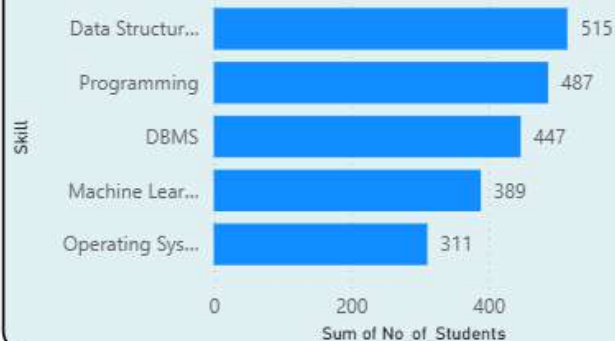
### Training Analysis



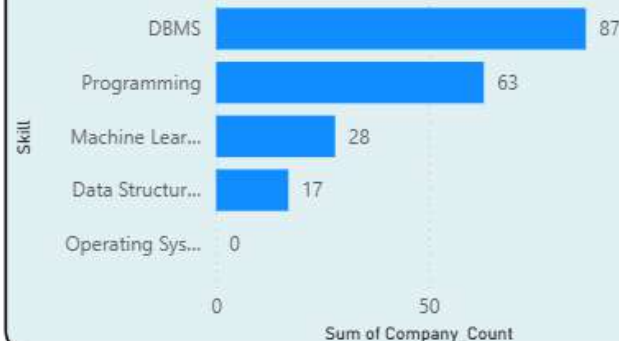
### Backlog Distribution over Branches



### Top 5 Student Skill's



### Most Demanding Skills



### Toppers List

Branch	Topper Name	FinalCGPA	Company Name	Count of Staus_
EC	Gatik Bir	9.76	Groww	1
CSE-AIML	Anaya Deol	9.73	Capgemini	1
ME	Shray Bala	9.79	Ashok Leyland	1
EE	Miraya Sharaf	9.80	Alstom	1
CSD	Nitya Shetty	9.77	Accenture	1
CSE	Umang Gaba	9.79	Accenture	1
IT	Jhanvi Varkey	9.77	Accenture	1
Civil	Jhanvi Vaidya	9.77	ABB India	1



## Welcome to College Data Analysis Report (Company Analysis)

Total Company Came

300

Total Opening

3522

No.of Offers Received

1902

Best Company

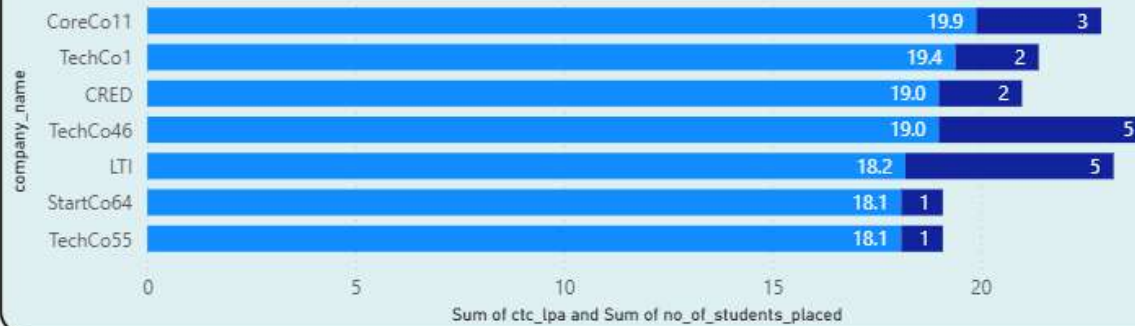
Accenture

No.of Offers Received

18

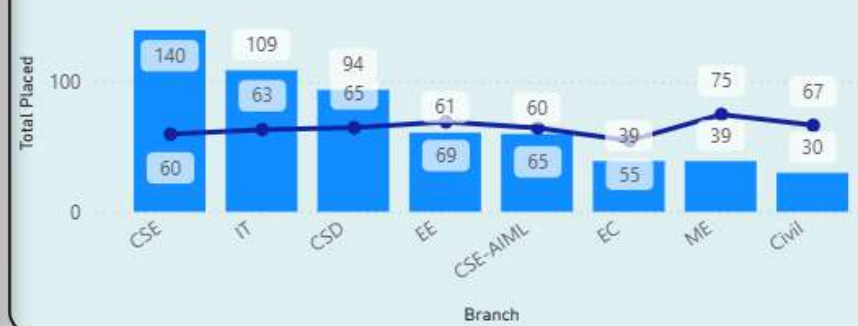
### Company Vs CTC

Sum of ctc\_lpa Sum of no\_of\_students\_placed

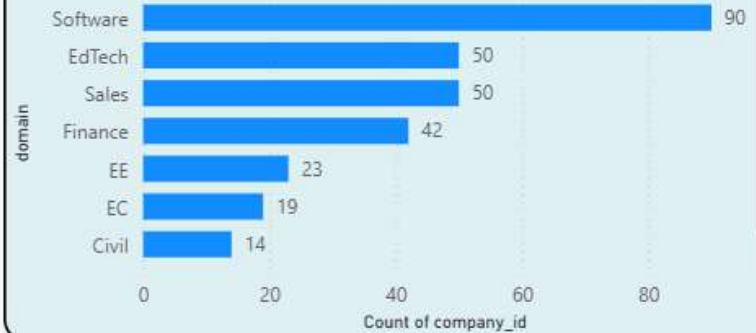


### Placement by Branches

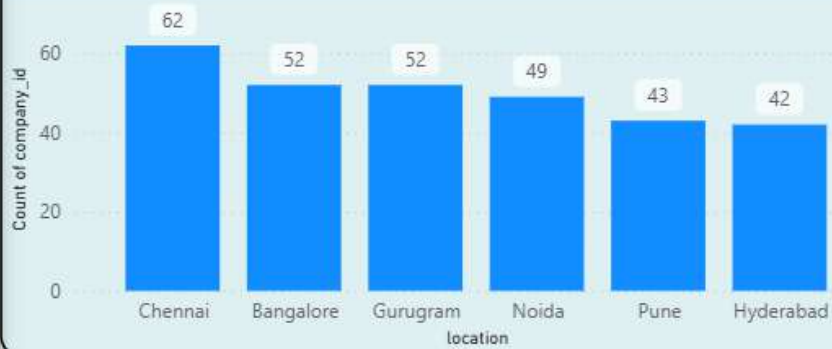
Total Placed Placement Ratio



### Total Company Came



### Company Vs Location



### Domian





## Welcome to College Data Analysis Report (Skill Gap)

Total Unique Skills

90

Total U. Student Skills

45

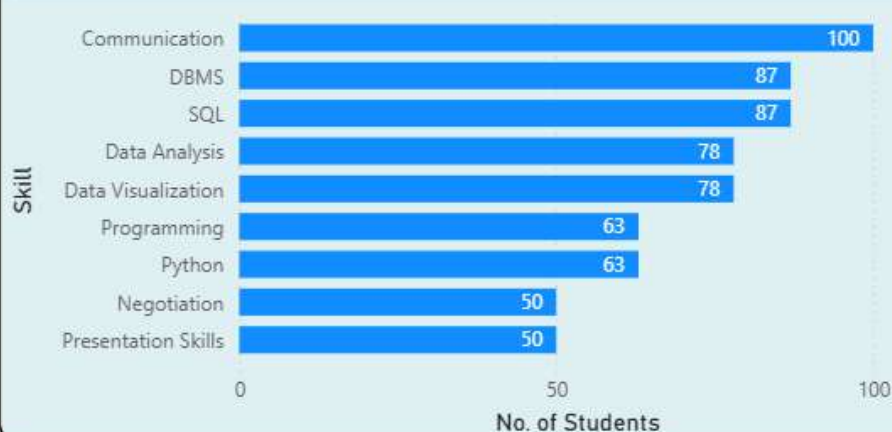
Most Demanding Skill

36

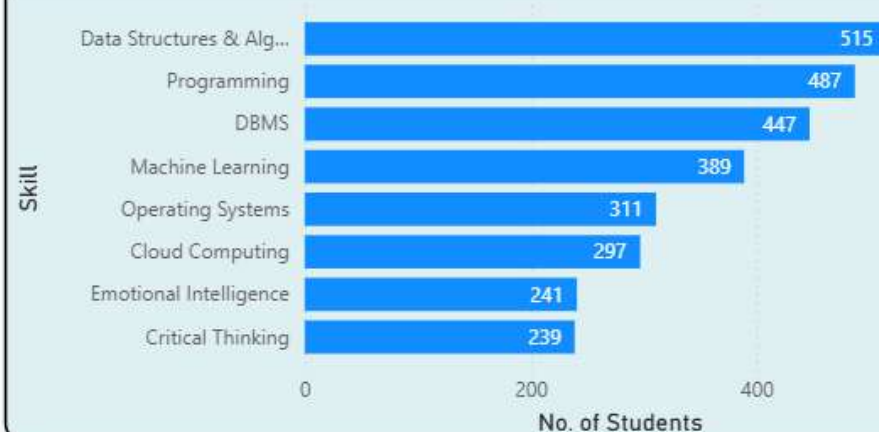
Total Unique Skills

90

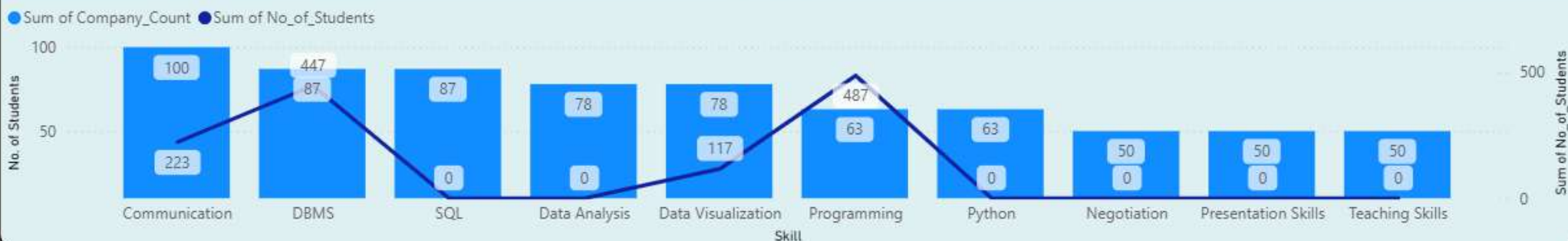
Most demanding Skills



Most Trending Skills in Student's



Skill Gap





## Welcome to College Data Analysis Report (Strategic Table)



### SuccessFull Student's

Hometown	Name	Branch	CTC_lpa	Total Offer
Faizabad	Inaaya Bhavsar	CSD	18.10	5
Jaunpur	Suhana Bhatt	IT	17.40	5
Azamgarh	Purab Sekhon	CSE-AIML	19.40	4
Gorakhpur	Badal Goyal	CSE	19.40	4
Lucknow	Neysa Contractor	CSE-AIML	17.70	4
Mau	Anika Baria	CSE	17.10	4
Raebareli	Onkar Madan	EE	19.90	4
Deoria	Anaya Deol	CSE-AIML	19.00	3
Barabanki	Elakshi Saran	CSD	19.40	2
Ballia	Arhaan Sule	CSE	19.40	1
Basti	Vedika Mandal	CSD	18.20	1
Kanpur	Stuvan Agate	EE	19.90	1

### Student Intake by City

