

Home


Content

Contact

Instructions for

CLASSMATE FINDER


FIND CLASSMATES FROM OTHER CLASSES



Start



Copy Names from People tab on Canvas



Home **Content** Contact

UNLV

Account

Dashboard

Courses

Calendar

Inbox

History

Backpack

Student Resources

Faculty Resources

ClassmateFinder > People

Organization

Home

Announcements

Discussions

Grades 68

People

Modules

Chat

Lucid (Whiteboard)

Google Gemini

Everyone Groups

Search people

All Roles

	Name	Section	Role
			Teacher
			Student
			Student
			Student
			Student
			Student
			Student

◀

▶




Contact

◀				▶
---	--	--	--	---

Contact

The screenshot shows the Google Sheets interface. The 'File' menu is open, and the 'Download' option is selected. A sub-menu is displayed, showing various file formats. The 'Comma Separated Values (.csv)' option is highlighted. The spreadsheet in the background has columns labeled B, C, D, E, F, G, H, I, J. Row 1 contains headers: 'Section', 'Role', and 'Administrative Links'. Rows 2 through 6 contain data: 'Practice Class', 'Teacher', 'Student', 'Student', 'Student', 'Student'.





Classmate Finder

Directions:

- 1. Navigate to the "People" page in one of your classes.
- 2. Copy the list of people and paste into Excel or Google Sheets.
- 3. Save as a .csv file and upload the file below.
- 4. Repeat until all your classes are uploaded.



Drag and drop files here
Limit 200MB per file • CSV

Browse files


Here are your matches:

No matches found.

Fork



Browse and Select Files



Home **Content** Contact

Open

← → ▾ ↑

↓ > Downloads

↻

Search Downloads 🔍

Organize ▾ New folder

Desktop

Documents

Email attachm

Music

Pictures

Scans

Desktop

Downloads

Name	Date modified	Type	Size
Today			
Classmate Finder - Sheet1	8/16/2025 10:24 AM	Comma Separated...	1
Classmate Finder2 - Sheet1	8/16/2025 10:34 AM	Comma Separated...	1
Earlier this year			
A long time ago			

File name: "Classmate Finder2 - Sheet1" "Classmate Finder - Sheet1" Microsoft Excel Comma Separa

Open Cancel


Fork

ge in one of your classes.
paste into Excel or Google Sheets.
oad the file below.
es are uploaded.

Browse files

Here are your matches:
No matches found.





Classmate Finder

Directions:

- 1. Navigate to the "People" page in one of your classes.
- 2. Copy the list of people and paste into Excel or Google Sheets.
- 3. Save as a .csv file and upload the file below.
- 4. Repeat until all your classes are uploaded.



Drag and drop files here
Limit 200MB per file • CSV

Browse files



Classmate Finder2 - Sheet1.csv 261.0B ×



Classmate Finder - Sheet1.csv 269.0B ×

Here are your matches:

Spongebob SquarePants (Classmate Finder - Sheet1.csv, Classmate Finder2 - Sheet1.csv)

Patrick Star (Classmate Finder - Sheet1.csv, Classmate Finder2 - Sheet1.csv)

