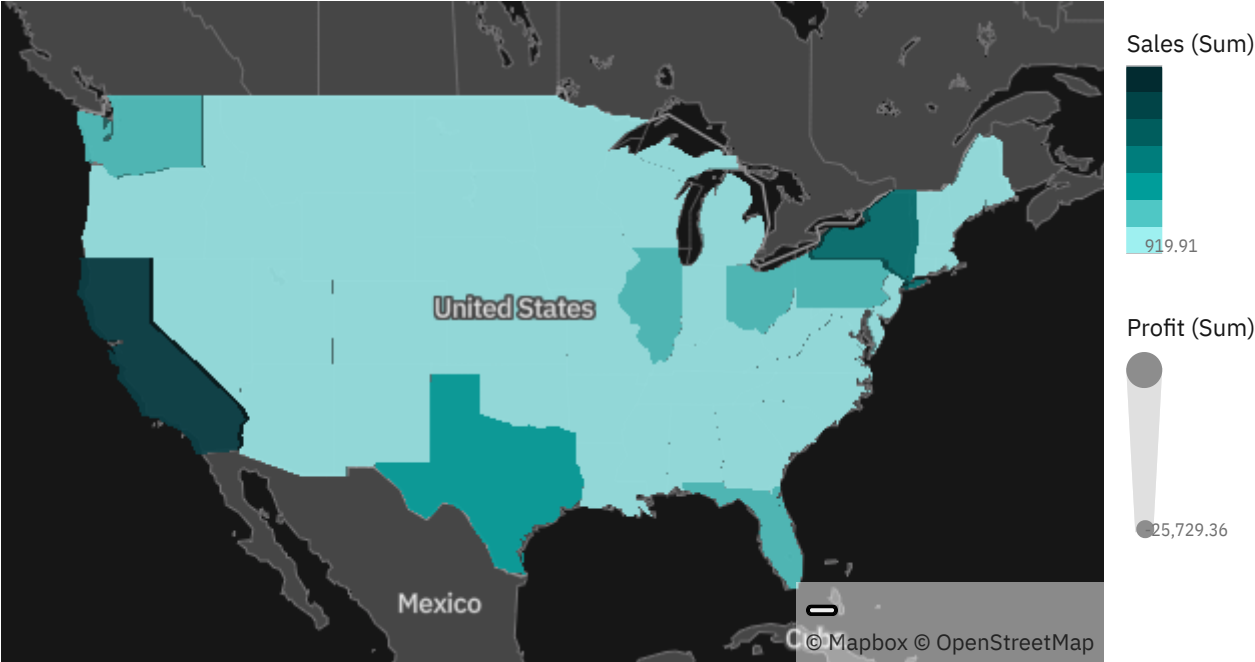


ppt

Sales	Profit	Quantity	State
\$2.3M	\$286,397	37,873	Select... <div></div>
Sales	Profit	Quantity	

Sales and Profit for State regions



ppt1

Category and Sub-Category3

Category	Sub-Category
Furniture	Bookcases
	Chairs
	Furnishings
	Tables
Office Supplies	Appliances
	Art
	Binders
	Envelopes
	Fasteners
	Labels
	Paper
	Storage
	Supplies

Ship Mode1

Ship Mode
First Class
Same Day
Second Class
Standard Class

Segment4

Segment
Consumer
Corporate
Home Office

**Filter(s) applied to the visualization(s) on the previous page:****Widget 1**

Category Includes: Furniture

Sub-Category Includes: Bookcases

**Widget 2**

Category Includes: Furniture

Sub-Category Includes: Bookcases

**Widget 3**

Category Includes: Furniture

Sub-Category Includes: Bookcases

**Widget 4**

Category Includes: Furniture

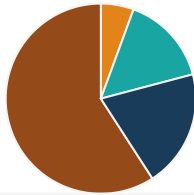
Sub-Category Includes: Bookcases

ppt2

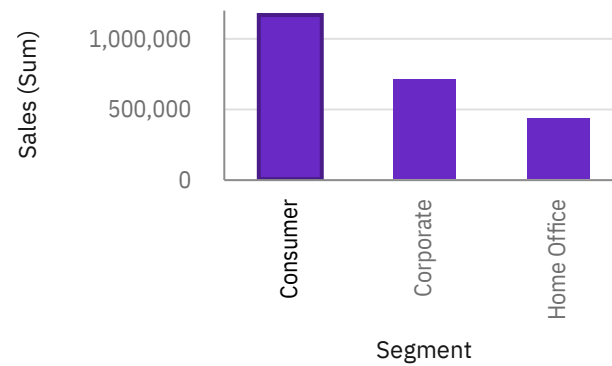
## Sales by Ship Mode

Ship Mode

- Same Day
- First Class
- Second Class
- Standard Class



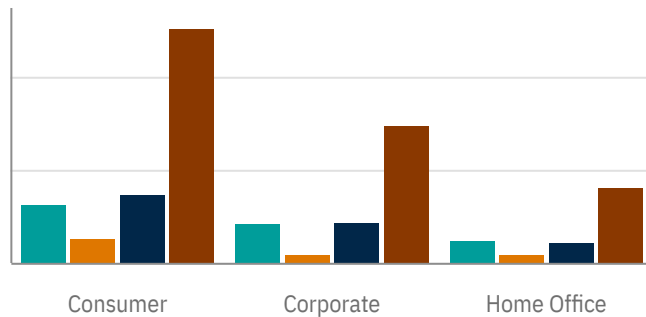
## Sales by Segment



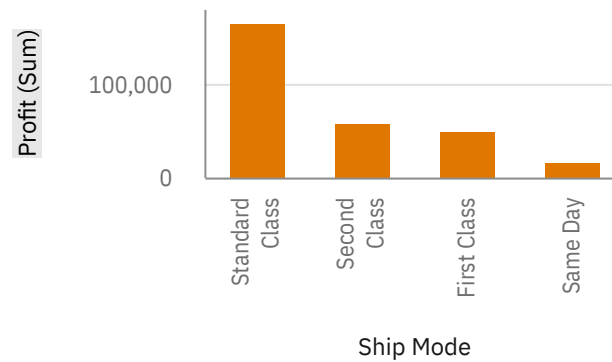
## Discount by Segment colored by Ship Mode

Ship Mode

- First Class
- Same Day
- Second Class
- Standard Class

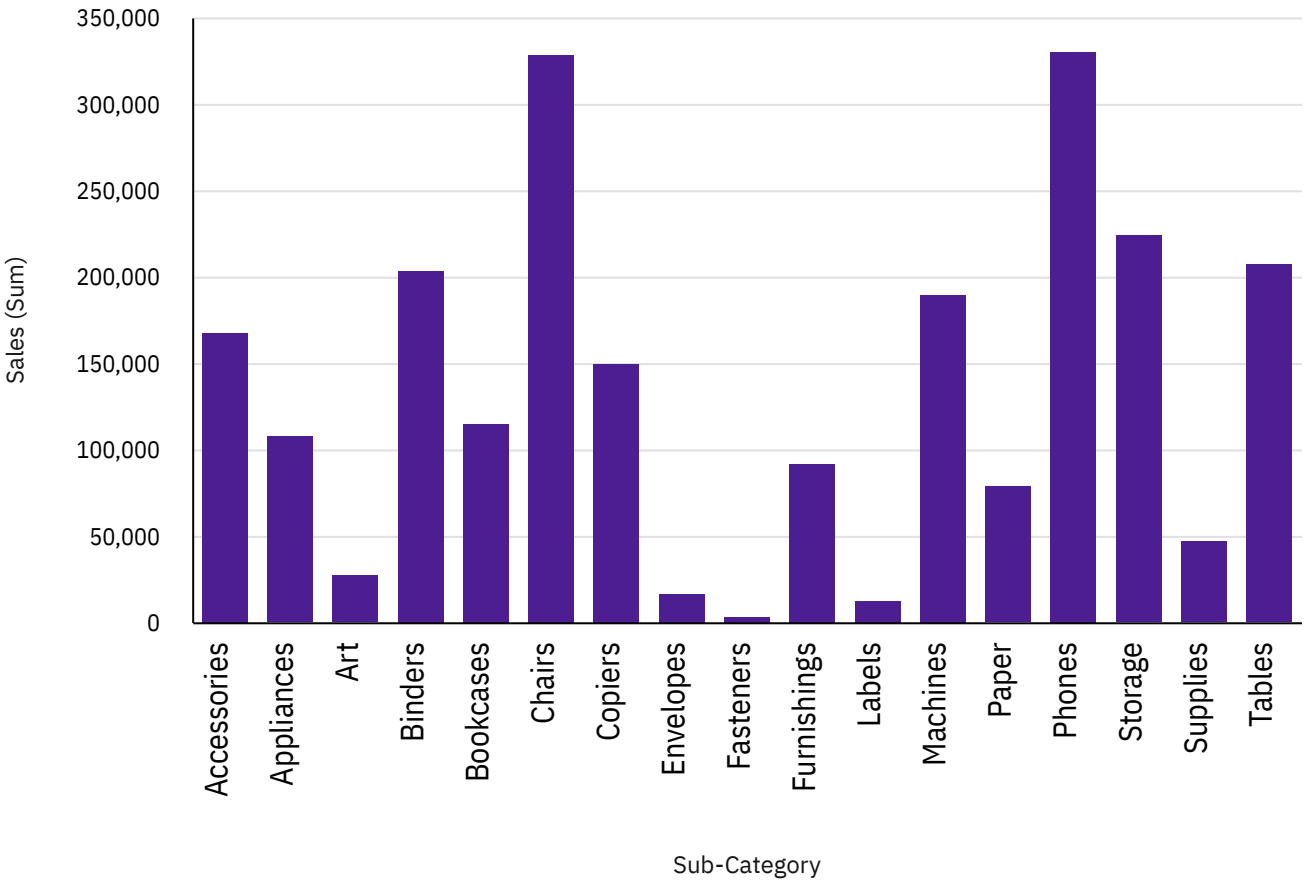


## Profit by Ship Mode



ppt3

Sales by Sub-Category



ppt4

Profit by Sub-Category

