



Clear all slicers

Date

All

Country

All

Category Name

All

Grand Total

\$1,265,799

Sum Of Total

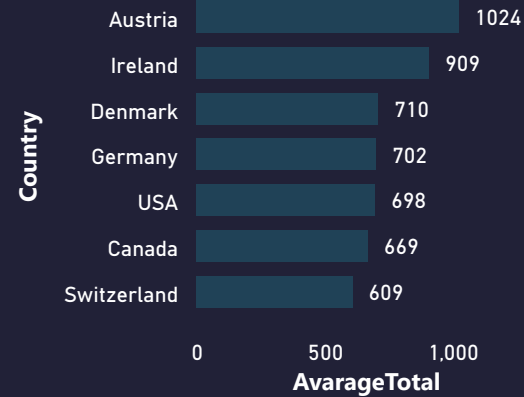
\$1,265,799

PCT

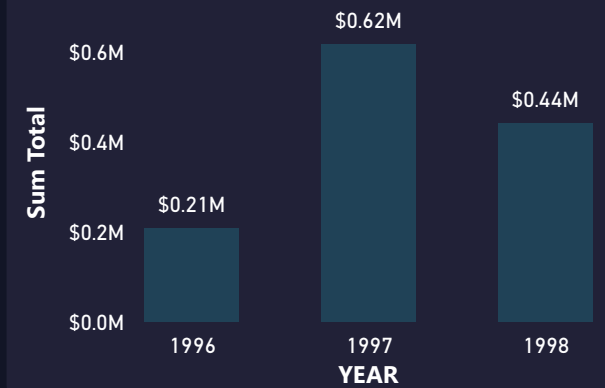
100%

CategoryName	Sum Total	PCT
Beverages	\$267,874	21%
Dairy Products	\$234,515	19%
Confections	\$167,356	13%
Meat/Poultry	\$163,026	13%
Seafood	\$131,257	10%
Condiments	\$106,040	8%
Produce	\$99,981	8%
Grains/Cereals	\$95,750	8%
Total	\$1,265,799	100%

AvarageTotal by Country

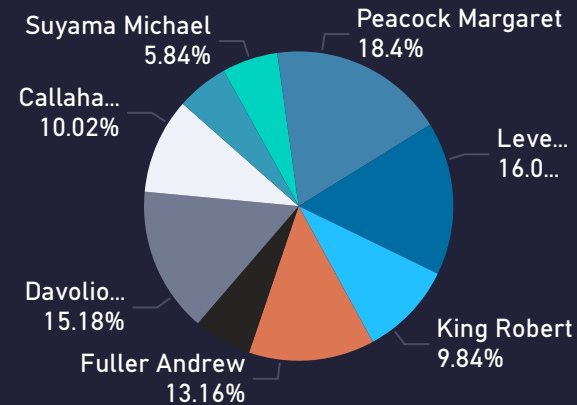


Sum Total by YEAR



FullName	Sum Total	PCT
Suyama Michael	\$73,916	6%
Peacock Margaret	\$232,892	18%
Leverling Janet	\$202,809	16%
King Robert	\$124,564	10%
Fuller Andrew	\$166,533	13%
Dodsworth Anne	\$77,313	6%
Davolio Nancy	\$192,111	15%
Callahan Laura	\$126,867	10%
Buchanan Steven	\$68,794	5%
Total	\$1,265,799	100%

PCT of Grand Total By Full Name



Month Name	1996	1997	1998	Total
January		\$61,257	\$94,223	\$155,480
February		\$38,484	\$99,418	\$137,902
March		\$38,546	\$104,860	\$143,406
April		\$53,032	\$123,798	\$176,830
May		\$53,782	\$18,336	\$72,118
June		\$36,364		\$36,364
July	\$27,863	\$51,020		\$78,883
August	\$25,483	\$47,290		\$72,773
September	\$26,384	\$55,627		\$82,011
October	\$37,515	\$66,748		\$104,263
November	\$45,600	\$43,533		\$89,133
December	\$45,238	\$71,398		\$116,636
	\$208,083	\$617,081	\$440,635	\$1,265,799

PCT Of Grand Total

100%

Number Of Orders

2155

Year

1996

1997

1998

Month Name

January

May

September

February

June

October

March

July

November

April

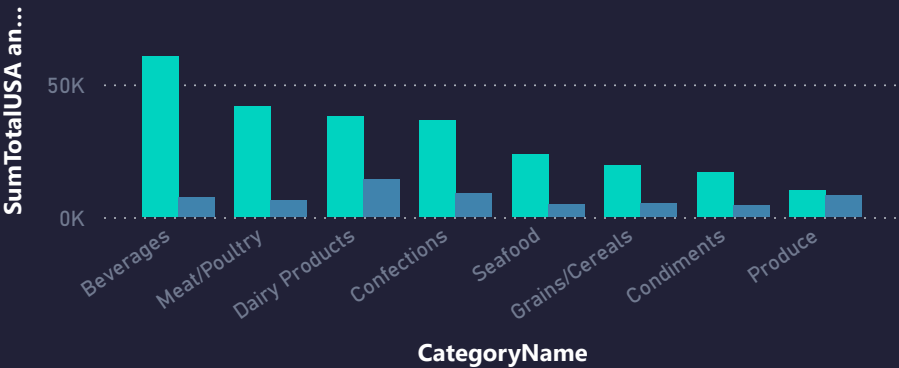
August

December

CategoryName	Sum Total 1996	Sum Total 1997	Sum Total 1998	Sum Total
Beverages	\$47,919	\$103,926	\$116,029	\$267,874
Dairy Products	\$40,981	\$115,389	\$78,145	\$234,515
Confections	\$29,684	\$82,656	\$55,016	\$167,356
Meat/Poultry	\$28,816	\$80,976	\$53,234	\$163,026
Seafood	\$19,387	\$66,957	\$44,913	\$131,257
Condiments	\$17,902	\$55,362	\$32,776	\$106,040
Produce	\$13,885	\$54,938	\$31,158	\$99,981
Grains/Cereals	\$9,509	\$56,877	\$29,364	\$95,750
	\$208,083	\$617,081	\$440,635	\$1,265,799

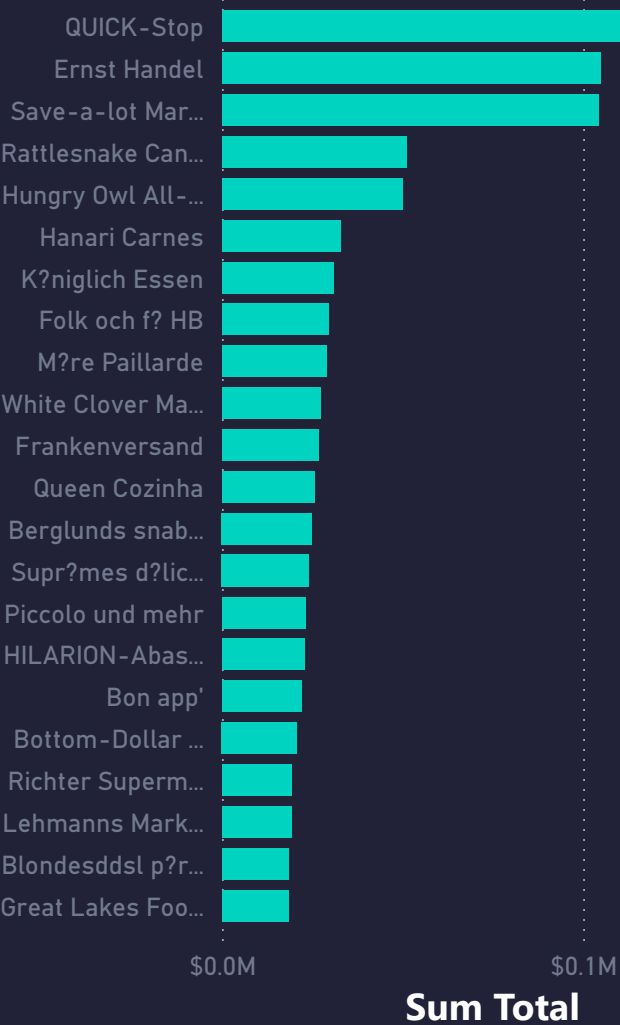
Sum Total USA and Sum Total UK by Category Name

SumTotalUSA SumTotalUK



Sum Total by CompanyName

CompanyName

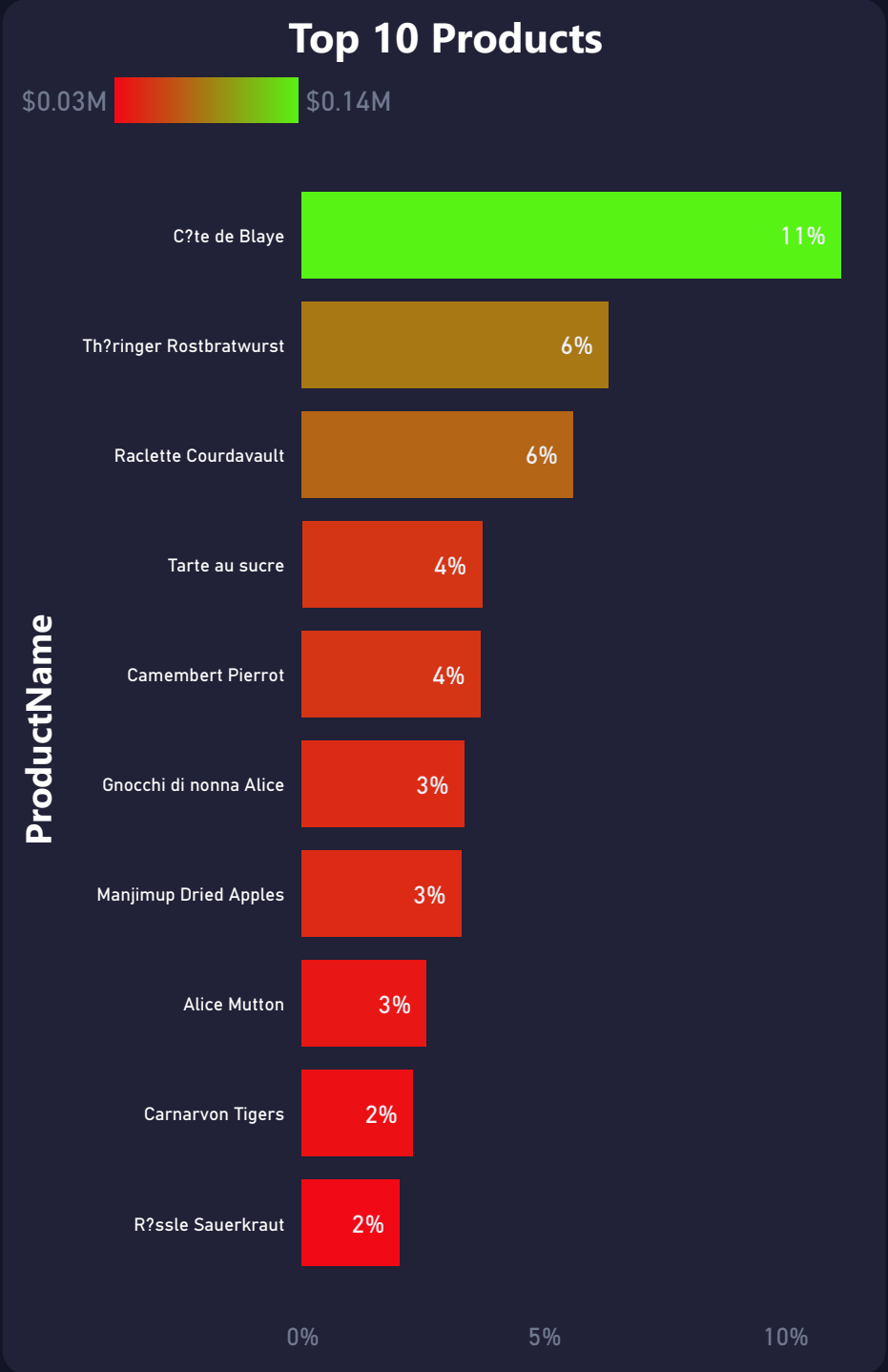

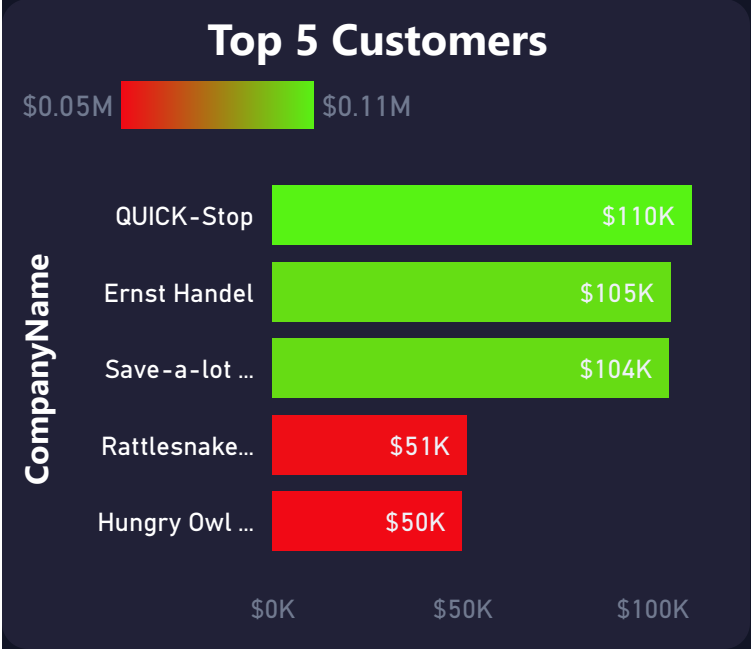


Sum Total by Country



Count Orders by Country





Year

199619971998

Quarter

Q1Q3Q4

Q2

Month Name

JanuaryMaySeptember

FebruaryJuneOctober

MarchJulyNovember

AprilAugustDecember

Sum Total and Sum Total Last Year by Month Name

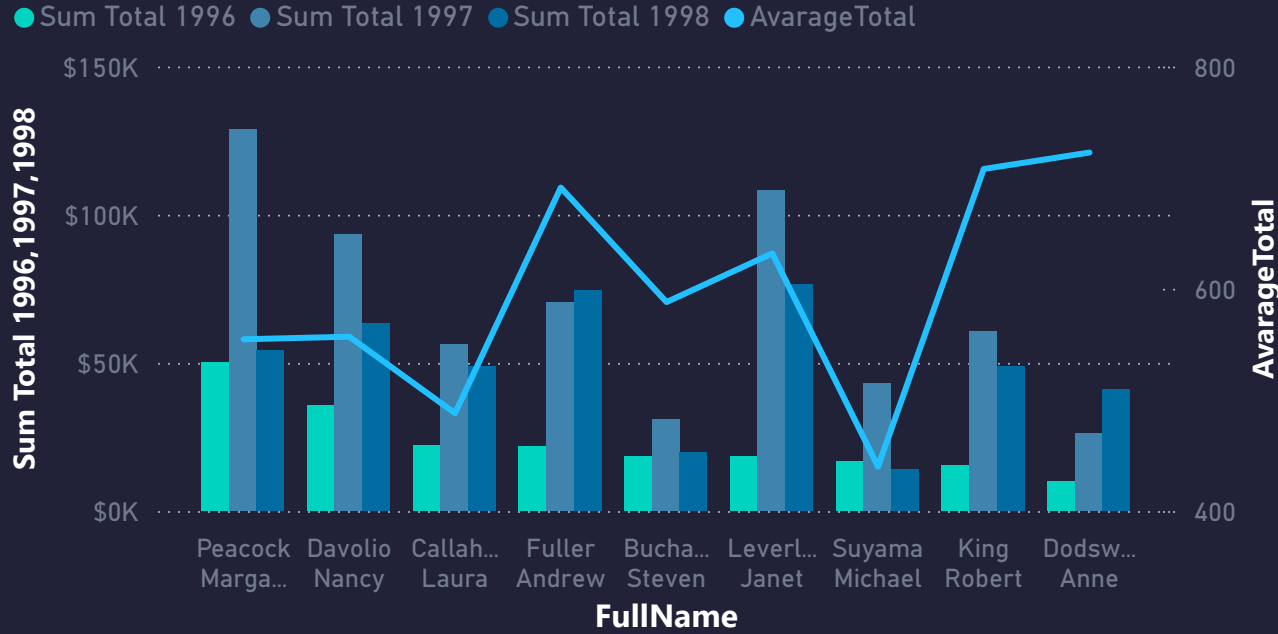
\$116.636K✓

Goal: 116.64K (+0%)

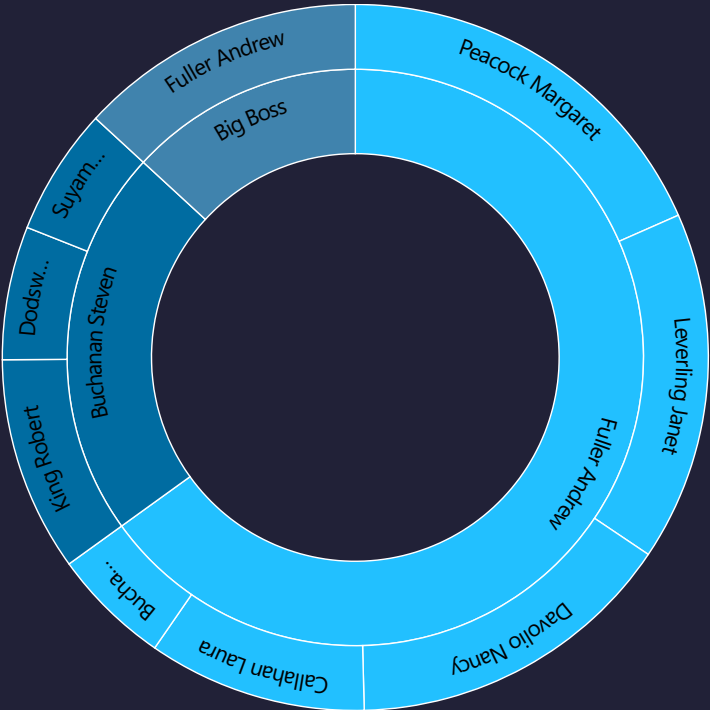
Country	Sum Total	Sum Total Last Year	PCT_Change_Year
Argentina	\$8,118	1,815.00	347%
Norway	\$5,734	1,758.00	226%
Poland	\$3,533	1,667.00	112%
Belgium	\$33,825	17,742.00	91%
Spain	\$17,984	9,955.00	81%
Italy	\$15,771	8,927.00	77%
Brazil	\$106,927	62,088.00	72%
Ireland	\$49,980	29,578.00	69%
UK	\$58,973	36,348.00	62%
USA	\$245,585	152,950.00	61%
Sweden	\$54,493	34,096.00	60%
	\$1,265,799	825,164.00	53%

ManagerName	CountNumOrders
Big Boss	96
Fuller Andrew	96
Buchanan Steven	182
Dodsworth Anne	43
King Robert	72
Suyama Michael	67
Fuller Andrew	552
Buchanan Steven	42
Callahan Laura	104
Davolio Nancy	123
Leverling Janet	127
Total	830

Sum Total 1996, Sum Total 1997, Sum Total 1998 and Avarage Total by Full Name



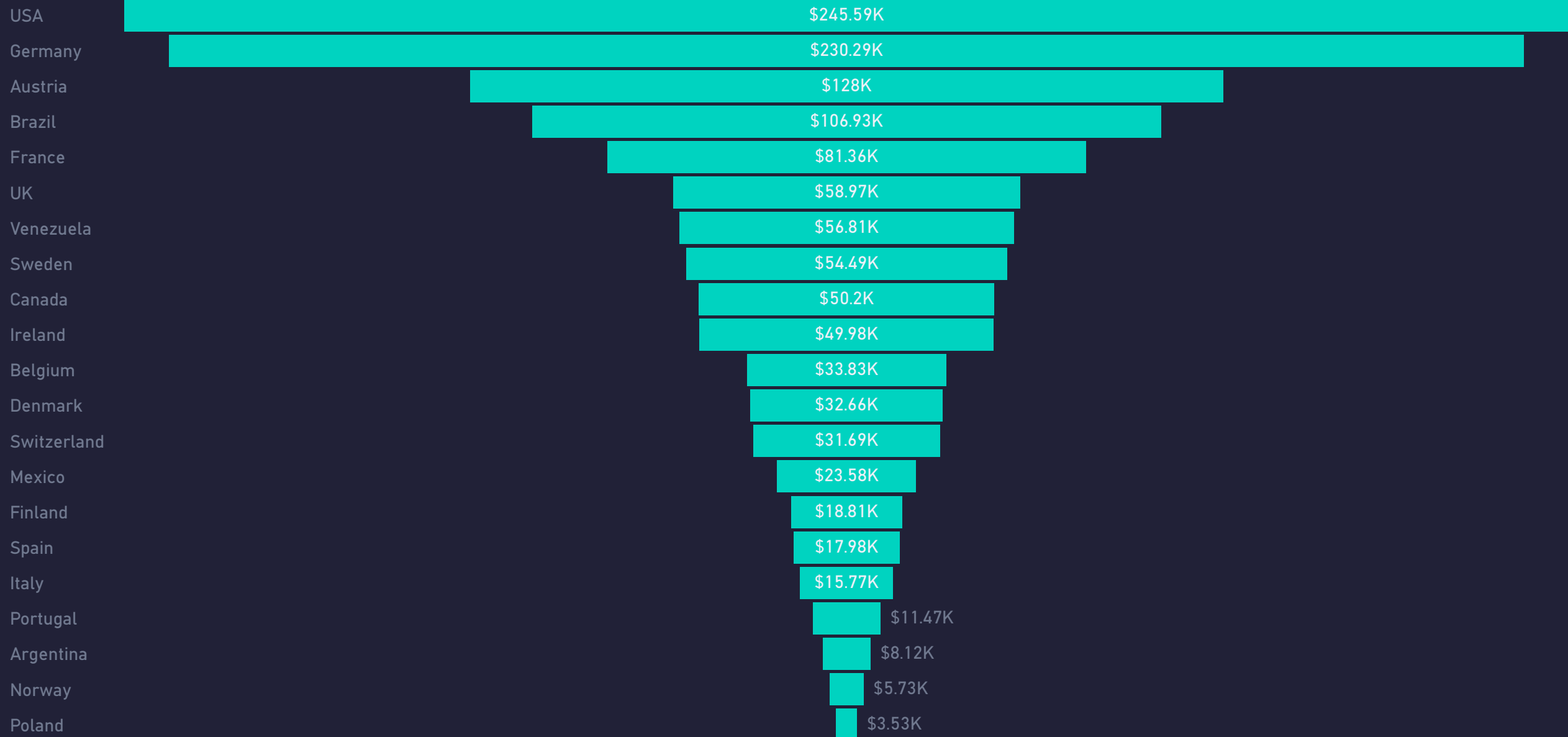
Sum Total by Manager Name and Full Name





Sum Total by Country

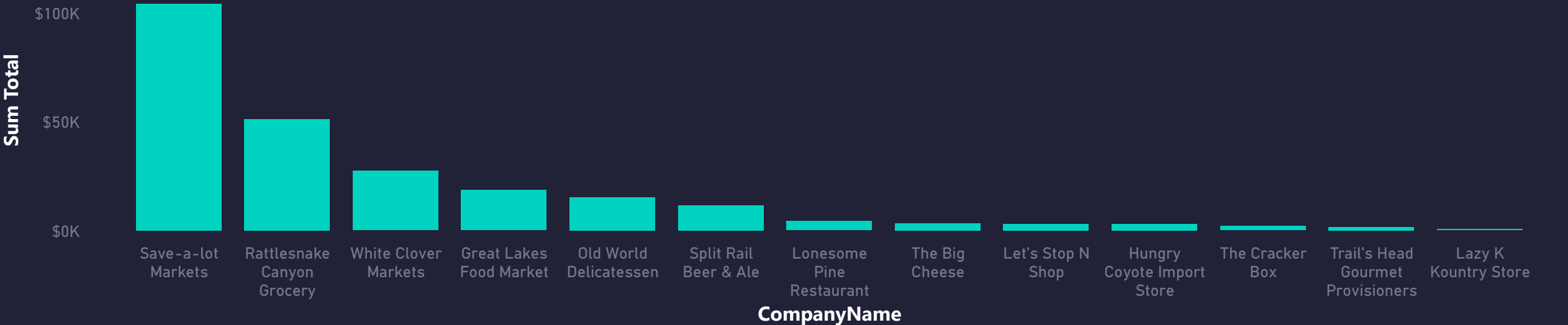
100%



1.4%



Sum Total by CompanyName



Sum Total by City

