

BIKE SALES DASHBOARD

CHART 1

Average of Income

AVERAGE INCOME PER PURCHASE

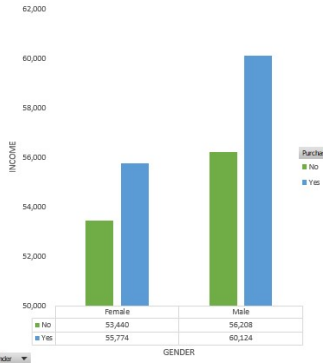


CHART 2

Count of Purchased Bike

Customer commute

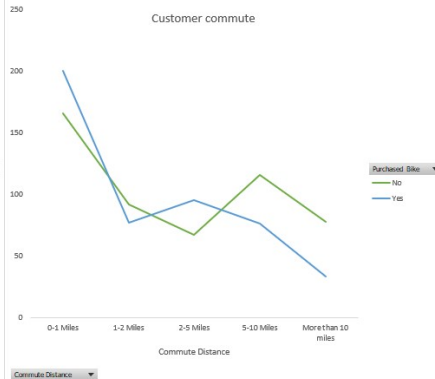
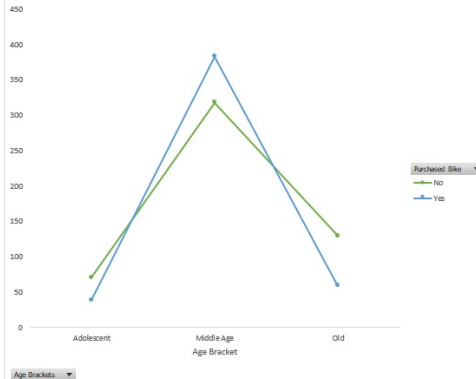


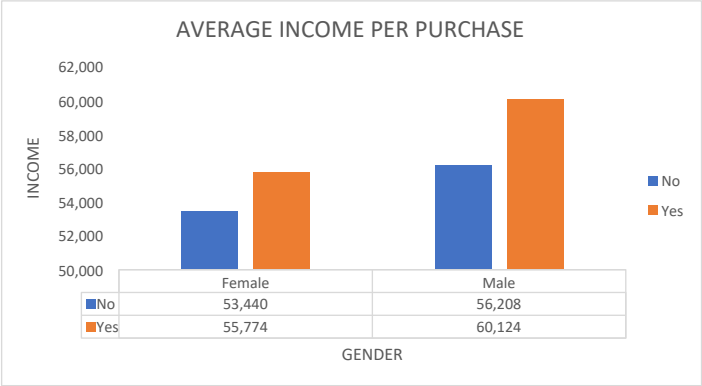
CHART 3

Count of Purchased Bike

Customer Age Brackets



Average of Income	Column Labels	
	No	Yes
Female	53,440	55,774
Male	56,208	60,124



Count of Purchased Bike	Column Labels	
	No	Yes
0-1 Miles	166	200
1-2 Miles	92	77
2-5 Miles	67	95
5-10 Miles	116	76
More than 10 miles	78	33



Count of Purchased Bike	Column Labels		
	No	Yes	Grand Total
Adolescent	71	39	110
Middle Age	318	383	701
Old	130	59	189
Grand Total	519	481	1000

