



# Super Stores Sales Dashboard



Total Sales

£164K

Total Profits

£8K

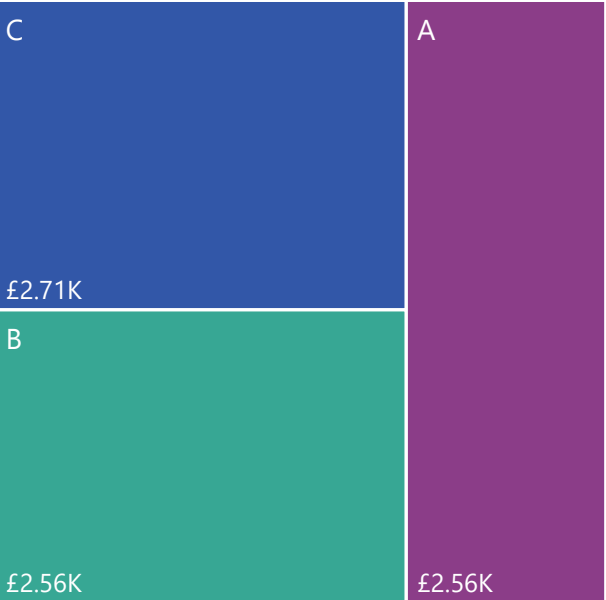
Total Q Sold

2785

Orders Count

501

Total Profits by Branch



Date

01/01/2019 30/03/2019

Branch

All

Category

All

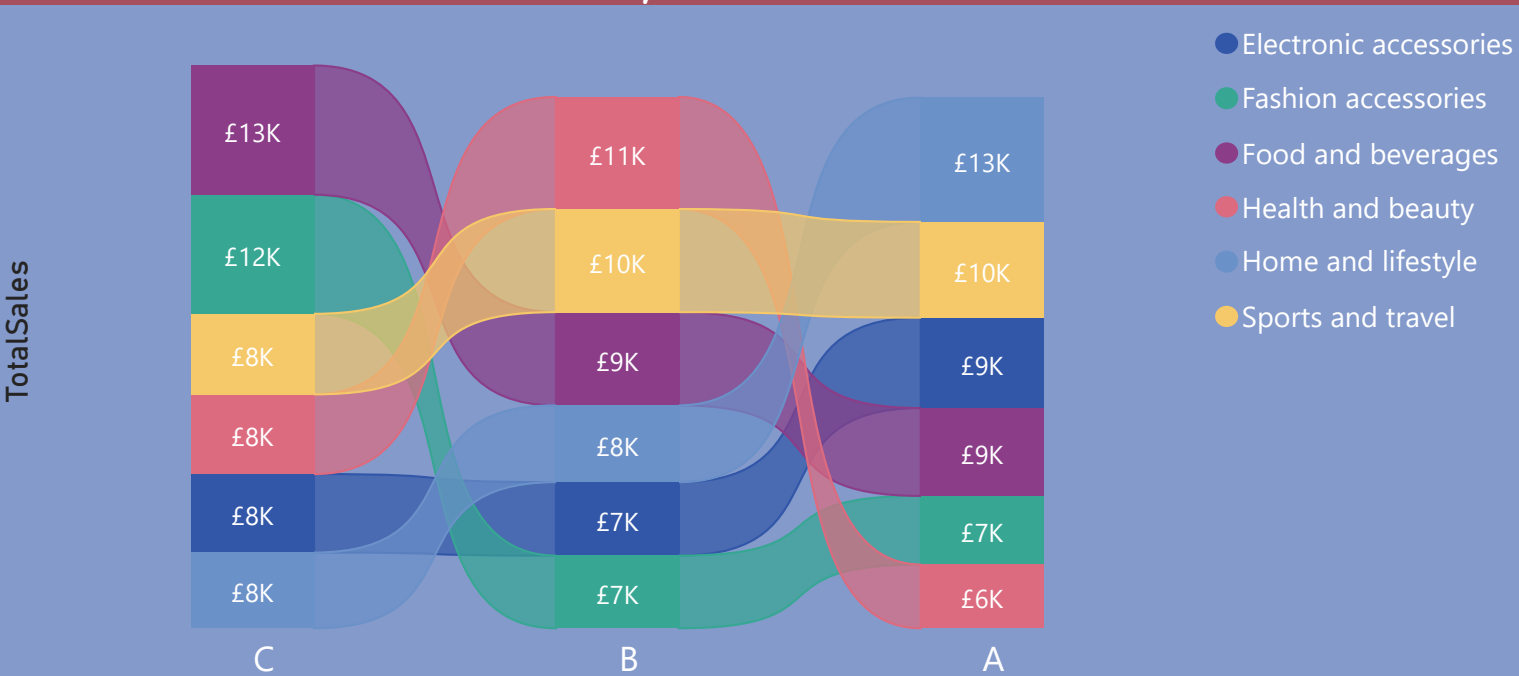
Customer Class

Member

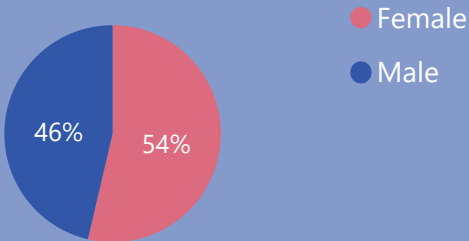
Gender

All

TotalSales by Branch and Product line



TotalSales by Gender



Product-wise Profits %

Elec



# Super Stores Sales Dashboard

Total Sales

£323K

Total Profits

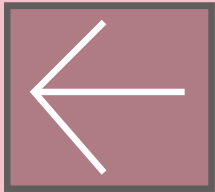
£15K

Total Q Sold

5510

Orders Count

1000



Date

01/01/2019

30/03/2019

Branch

All

Category

All

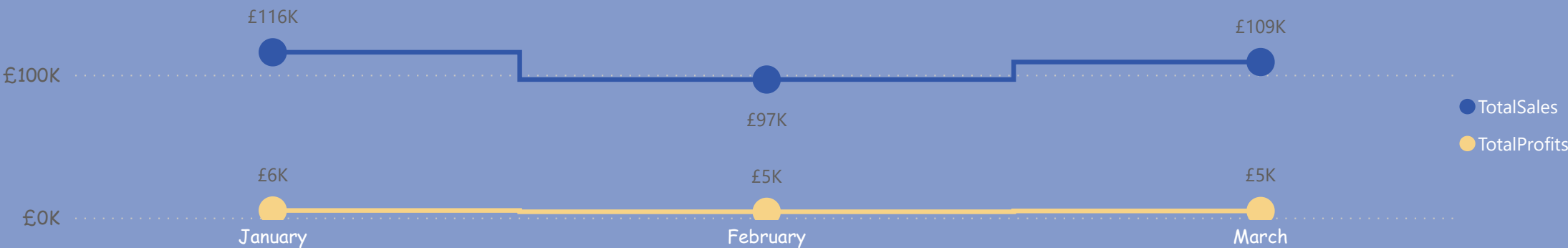
Customer Class

All

Gender

All

TotalSales and TotalProfits by Month



Monthly Sales Comparisons

Start of Month	TotalSales	SalesLastMonth	Monthly Sales Comparison
01/01/2019	£116,294		£116,294 <span>▲</span>
01/02/2019	£97,213	£116,294	£-19,081 <span>▼</span>
01/03/2019	£109,463	£97,213	£12,250 <span>▲</span>
Total	£322,970	£213,507	£109,463

Payment Methods Popularity

