



Clear filters

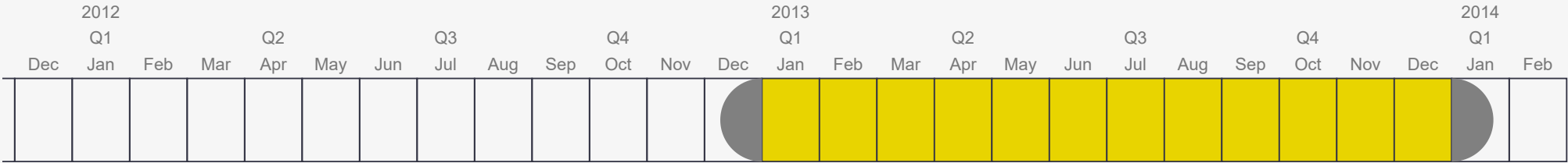
User

Currency

Territory

Executed: 2023-04-05 16:47

Jan 2013 - Dec 2013



Sales amount in CAD is

1.07M

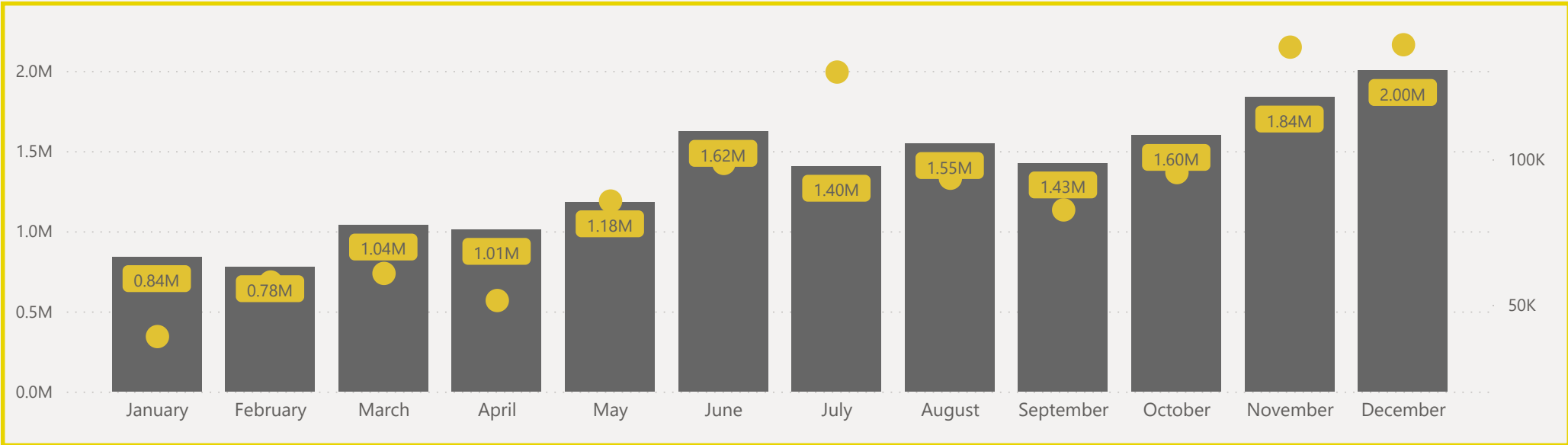
Total Sales Last Month

14.87M

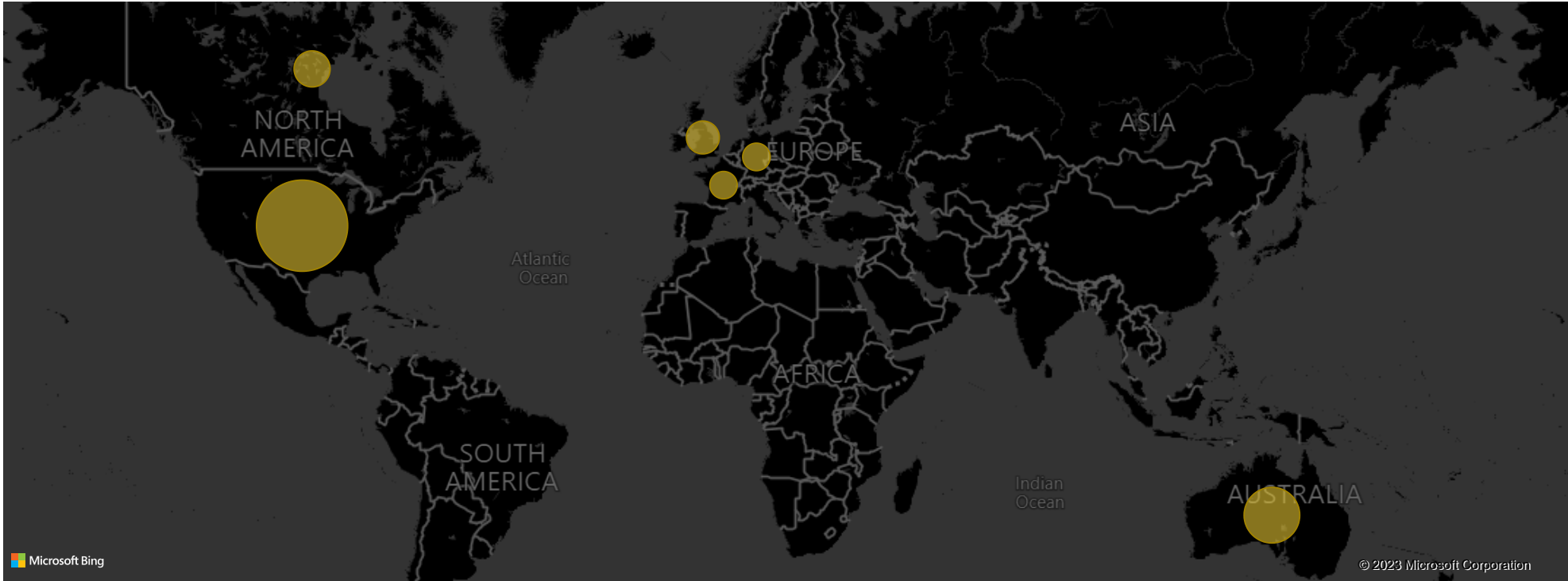
Total Sales Amount

16.28M

Sales in CAD vs All Currencies



Total products sold worldwide



COUNTRY	SALES AMOUNT %%	TOTAL SALES AMOUNT	PREVIOUS 1 MONTH	PREVIOUS 3 MONTHS	PREVIOUS 6 MONTHS
Australia	14.82	4,351,848.98	4,069,684.65	3,625,234.82	3,013,129.09
Canada	3.65	1,072,223.85	941,053.82	748,781.92	507,386.95
France	5.38	1,579,850.04	1,469,726.35	1,264,831.10	994,594.80
Germany	5.99	1,759,041.73	1,605,003.39	1,352,288.67	1,024,342.33
United Kingdom	7.18	2,109,097.42	1,914,382.83	1,631,941.00	1,275,179.96
United States	18.43	5,409,558.12	4,869,520.61	3,877,656.00	2,742,482.78
Total	55.46	16,281,620.14	14,869,371.65	12,500,733.51	9,557,115.91