

# SALES ANALYSIS DASHBOARD

Product

All

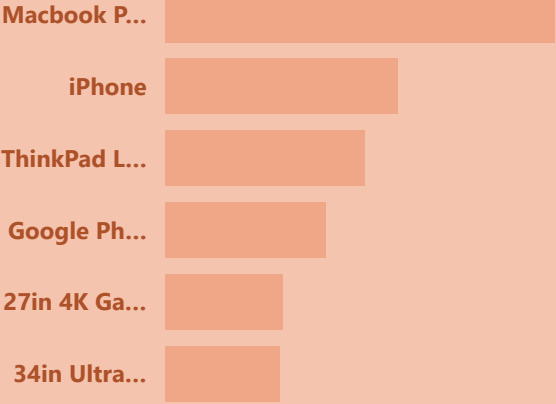
City

All

Order ID

All

## TOP 6 PRODUCTS



TOTAL PRODUCTS SOLD

19

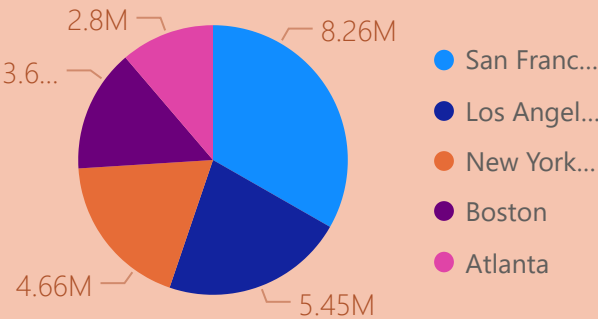
TOTAL REVENUE

34.49M

TOTAL PRODUCT ORDERED

209K

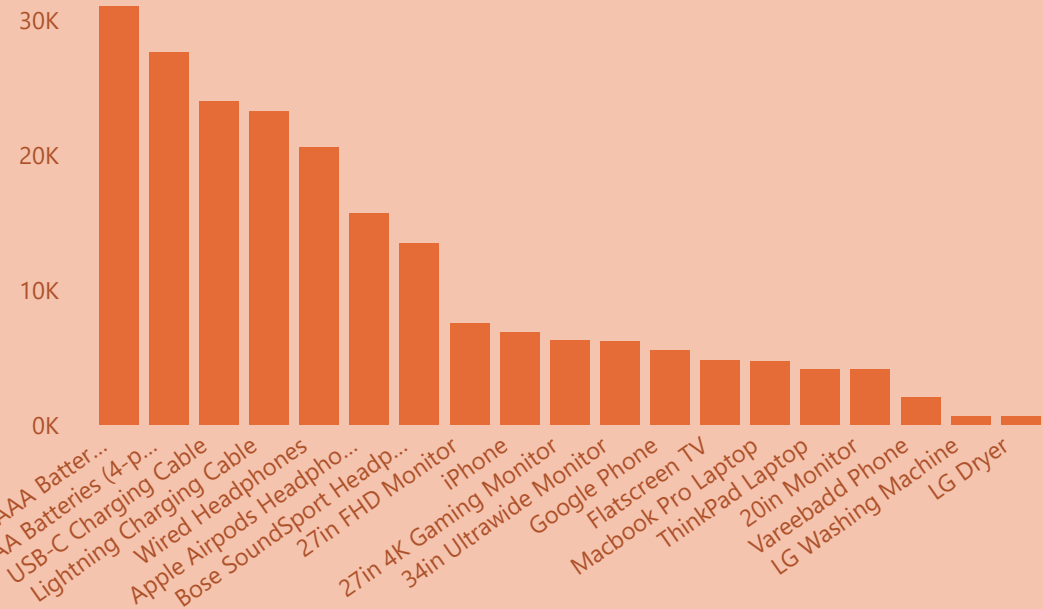
## TOP 5 CITY WITH HIGHEST SALES



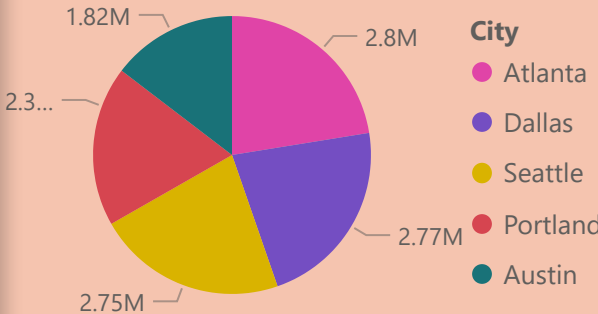
## TOTAL SALES FOR EACH PRODUCT

Product	Sum of Sales
Macbook Pro Laptop	8,037,600.00
iPhone	4,794,300.00
ThinkPad Laptop	4,129,958.70
Google Phone	3,319,200.00
27in 4K Gaming Monitor	2,435,097.56
34in Ultrawide Monitor	2,355,558.01
Apple AirPods Headphones	2,349,150.00
Flatscreen TV	1,445,700.00
Bose SoundSport Headphones	1,345,565.43
27in FHD Monitor	1,132,424.50
Vareebadd Phone	827,200.00
20in Monitor	454,148.71
LG Washing Machine	399,600.00
LG Dryer	387,600.00
Lightning Charging Cable	347,094.15
USB-C Charging Cable	286,501.25
Wired Headphones	246,478.43
AA Batteries (4-pack)	106,118.40
AAA Batteries (4-pack)	92,740.83
Total	34,492,035.97

## TOTAL QUANTITY OF EACH PRODUCT ORDERED



## BOTTOM 5 CITY WITH THE LOWEST SALES



## TOTAL SALES PER MONTH

