



City

New York City




## SALES DASHBOARD



4,664.32K  
Revenue



28K  
SALES QTY



62.06%  
Profit Margin



Product

All

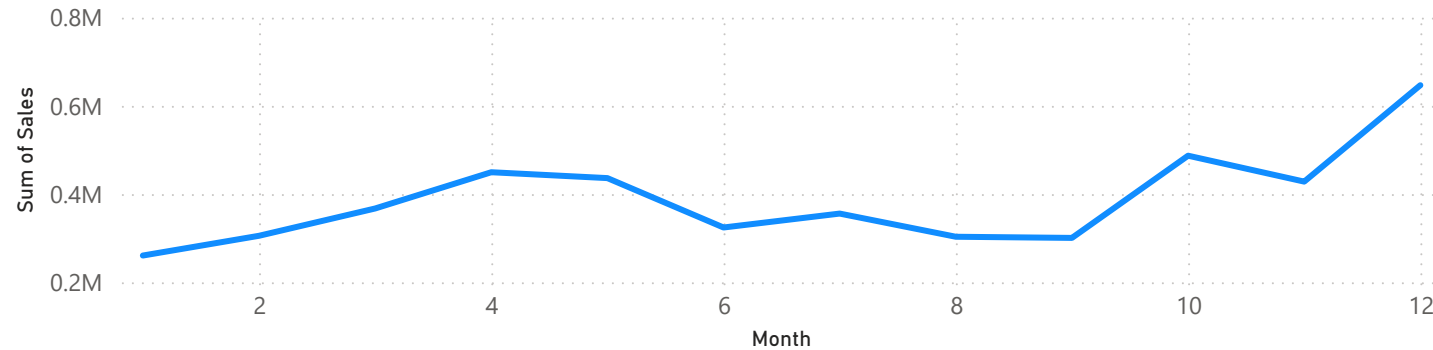
Month

- ☐ January
- ☐ February
- ☐ March
- ☐ April
- ☐ May
- ☐ June
- ☐ ...

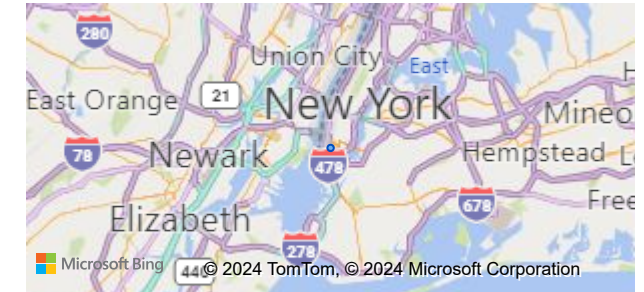
DAY

- ☐ Friday
- ☐ Monday
- ☐ Saturday
- ☐ Sunday
- ☐ Thursday
- ☐ Tuesday


Sum of Sales by Month




Top 5 Cities By Sales



Sum of Sales by Weekday



Top 5 Product by Sales Count



Top 5 Best Selling Products

