

Cucumber Report

Feb 25, 2021 9:08:40 AM

Started At : Feb 25,
9:08:29.457 AM

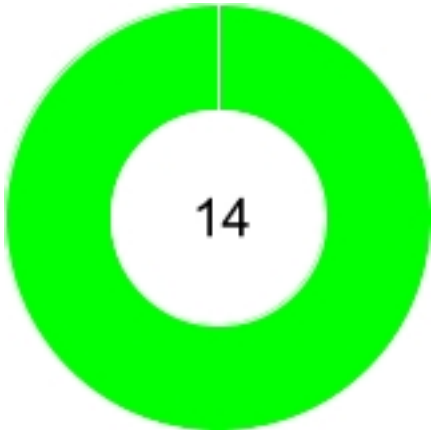
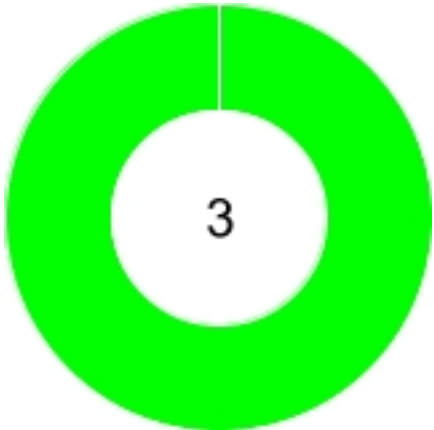
Finished At : Feb 25,
9:08:40.168 AM

Duration :
10.711 s

Features

Scenarios

Steps



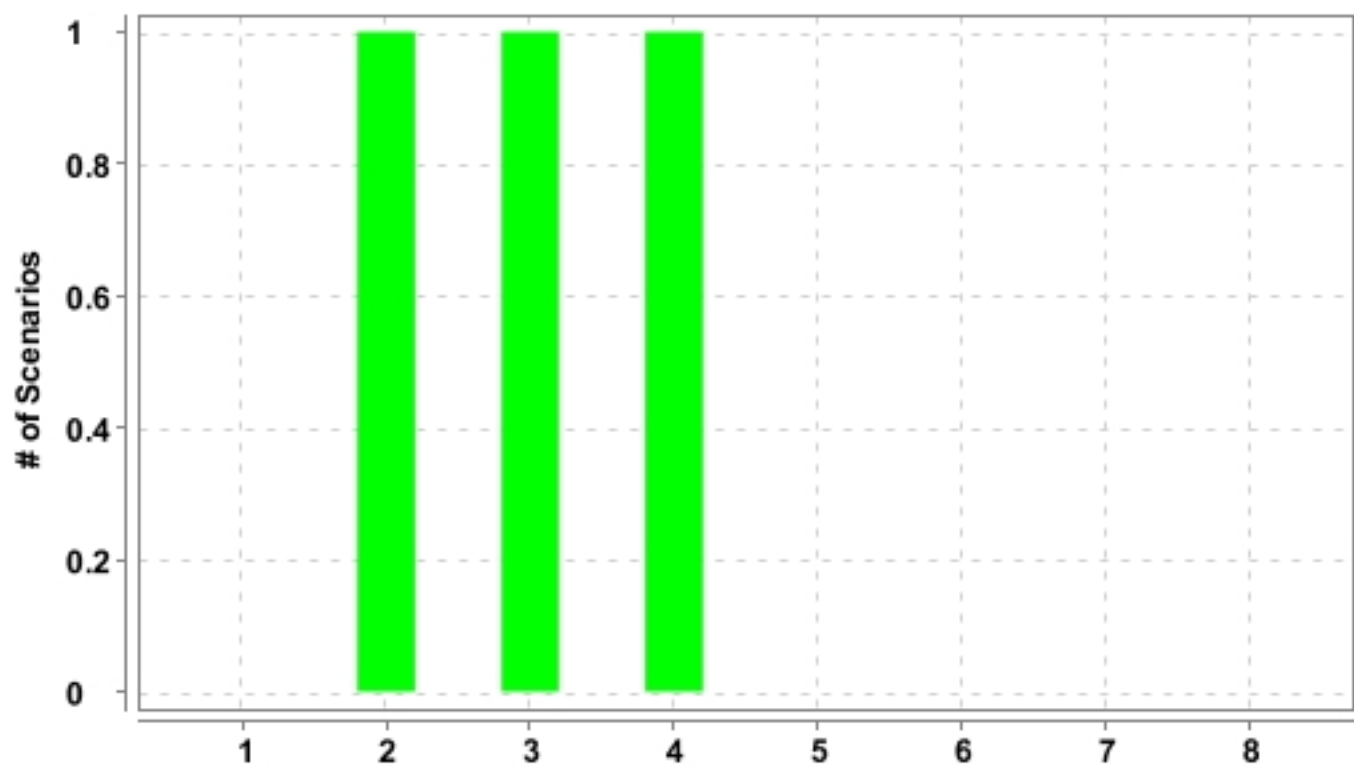
Passed - 4
Failed - 0
Skipped - 0

Passed - 3
Failed - 0
Skipped - 0

Passed - 14
Failed - 0
Skipped - 0

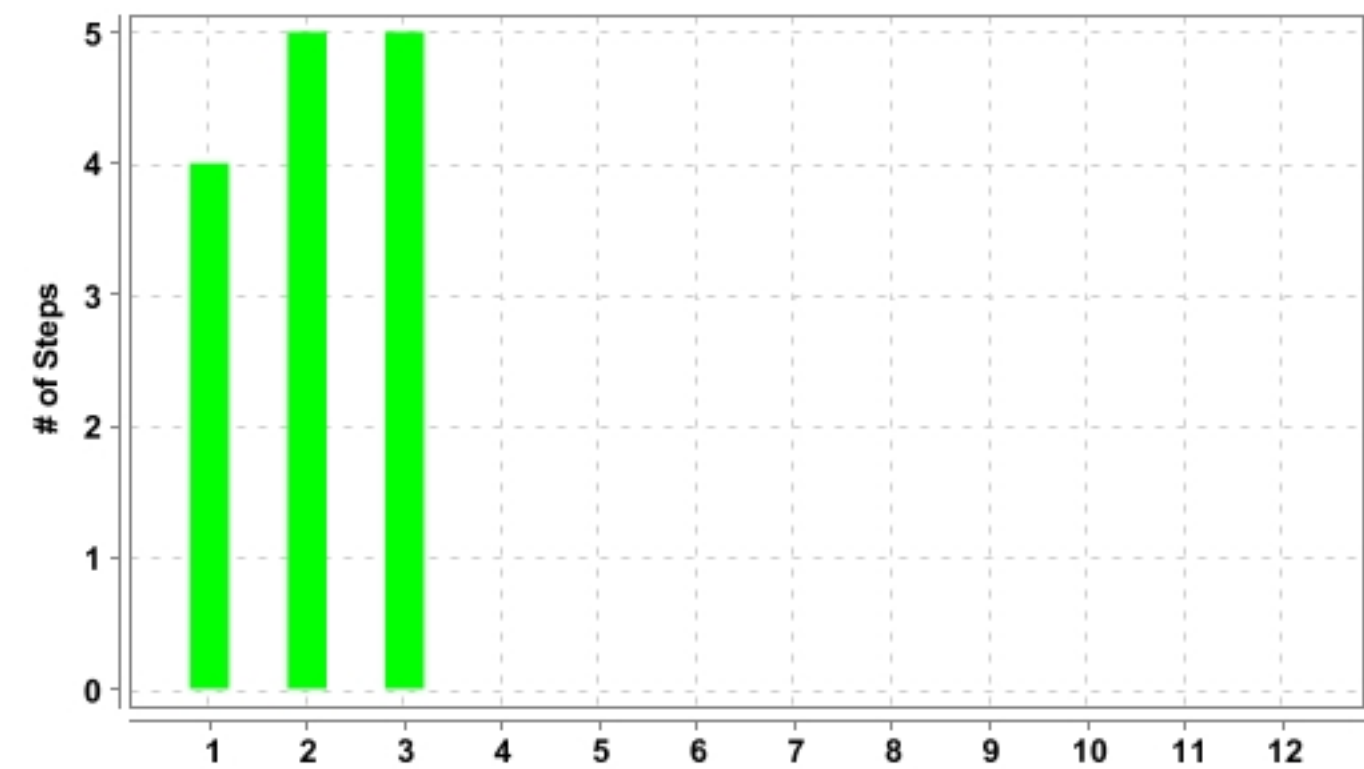


FEATURES SUMMARY 1 - 4



#	Feature Name	T	P	F	S	Duration
1	Borrowing Books	0	0	0	0	0.000 s
2	Add users	1	1	0	0	9.624 s
3	User group category features	1	1	0	0	7.321 s
4	Data Table Values	1	1	0	0	10.692 s

SCENARIOS SUMMARY 1 - 3



#	Feature Name	Scenario Name	T	P	F	S	Duration
1	Add users	Librarian should add user	4	4	0	0	9.624 s
2	User group category...	Verify user categories	5	5	0	0	7.321 s
3	Data Table Values	verify default values in Users p...	5	5	0	0	10.692 s

(F) - Borrowing Books

// Feb 25, 9:08:29.457 AM // Feb 25, 9:08:29.457 AM //

@Tags -

Duration
0.000 s

Scenarios
Total 0
Pass 0
Fail 0
Skip 0

0

Steps
Total 0
Pass 0
Fail 0
Skip 0

0

(F) - Add users

// Feb 25, 9:08:29.459 AM // Feb 25, 9:08:39.083 AM //

@Tags -

Duration
9.624 s

Scenarios
Total 1
Pass 1
Fail 0
Skip 0



Steps
Total 4
Pass 4
Fail 0
Skip 0



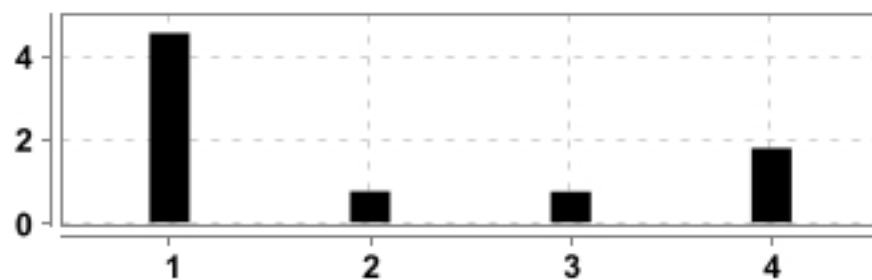
(F) - Add users

(S) - Librarian should add user

// Feb 25, 9:08:29.459 AM // Feb 25, 9:08:39.083 AM //

@Tags - @addUsers

Duration
9.624 s



Steps
Total 4
Pass 4
Fail 0
Skip 0



#	Step / Hook Text	Status	Duration
1	Given the user on login page	PASSED	4.566 s
2	When the user login as a librarian	PASSED	0.749 s
3	When User click on user button	PASSED	0.744 s
4	Then Librarian add user	PASSED	1.789 s

(F) - User group category features

// Feb 25, 9:08:29.476 AM // Feb 25, 9:08:36.797 AM //

@Tags -

Scenarios
Total 1
Pass 1
Fail 0
Skip 0



Steps
Total 5
Pass 5
Fail 0
Skip 0



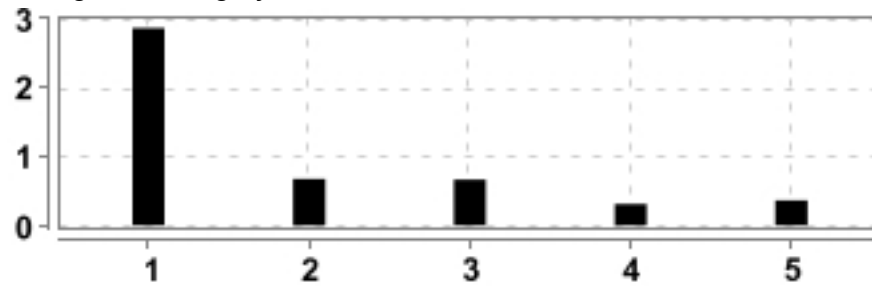
Duration
7.321 s

(F) - User group category features

(S) - Verify user categories

// Feb 25, 9:08:29.476 AM // Feb 25, 9:08:36.797 AM //

@Tags - @category



Steps
Total 5
Pass 5
Fail 0
Skip 0



Duration
7.321 s

#	Step / Hook Text	Status	Duration
1	Given the user on login page	PASSED	2.854 s
2	When the user login as a librarian	PASSED	0.674 s
3	When the user click users module	PASSED	0.660 s
4	And the user click User Group dropdown	PASSED	0.308 s
5	Then the user should see the following options:	PASSED	0.363 s

(F) - Data Table Values

// Feb 25, 9:08:29.476 AM // Feb 25, 9:08:40.168 AM //

@Tags -

Scenarios
Total 1
Pass 1
Fail 0
Skip 0



Steps
Total 5
Pass 5
Fail 0
Skip 0



Duration
10.692 s

(F) - Data Table Values

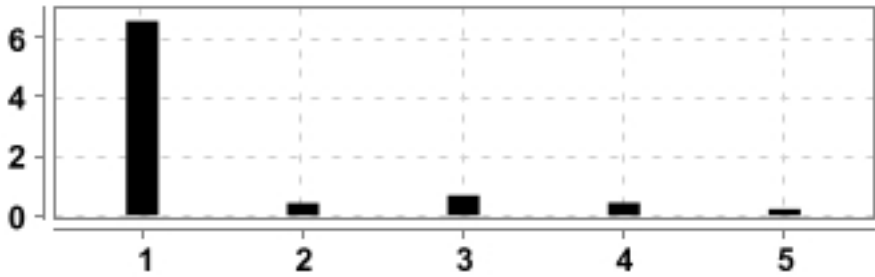
(S) - verify default values in Users page

// Feb 25, 9:08:29.476 AM // Feb 25, 9:08:40.168 AM //

@Tags - @book

Duration

10.692 s



Steps

Total 5

Pass 5

Fail 0

Skip 0



#	Step / Hook Text	Status	Duration
1	Given the user on login page	PASSED	6.558 s
2	When the user login as a librarian	PASSED	0.418 s
3	And User click on "Users" link	PASSED	0.669 s
4	Then show records default value should be 10	PASSED	0.431 s
5	And show records should have following options:	PASSED	0.215 s