

SALES DASHBOARD

Region ▼

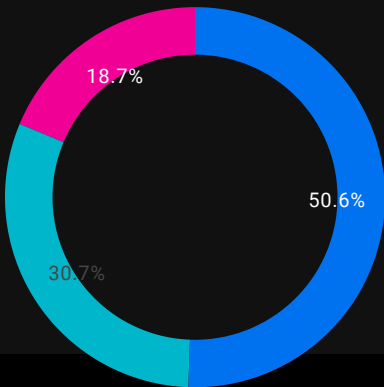
Sales
2.3m

of Orders
9994

of Customers
793

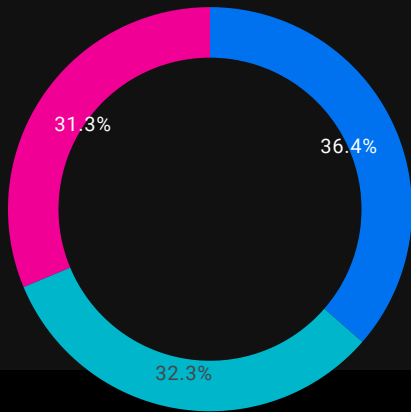
of States
49

Sales By Segment



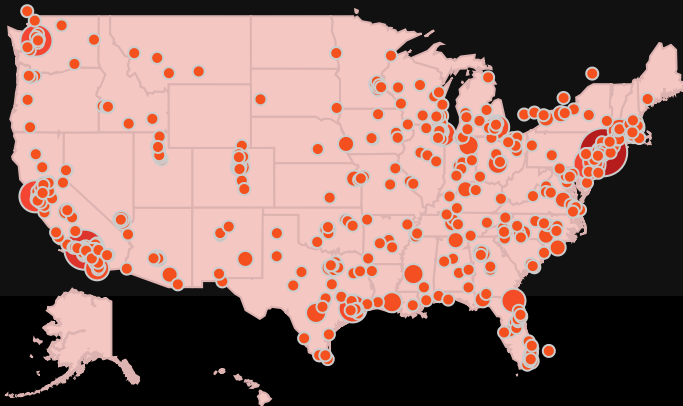
Segment	Sales
Consumer	1,161,401.34
Corporate	706,146.37
Home Office	429,653.15

Sales By Category



Category	Sales
Technology	836,154.03
Furniture	741,999.8
Office Supplies	719,047.03

Sales By State



State	Region	Sales
California	West	457,687.63
New York	East	310,876.27
Texas	Central	170,188.05
Washington	West	138,641.27
Pennsylvania	East	116,511.91
Florida	South	89,473.71
Illinois	Central	80,166.1
Ohio	East	78,258.14
Michigan	Central	76,269.61
Virginia	South	70,636.72
North Carolina	South	55,603.16
Indiana	Central	53,555.36
Georgia	South	49,095.84

Sales & Profit - Trend

