

filter by city

city

All

filter by room

Premium

May 22

Jun 22

Jul 22

19

20

21

22

23

24

25

26

27

28

29

30

31

>

ADR

15.12K

REVPAR

8.71K

DSRN

577.00

Revenue

0.46bn

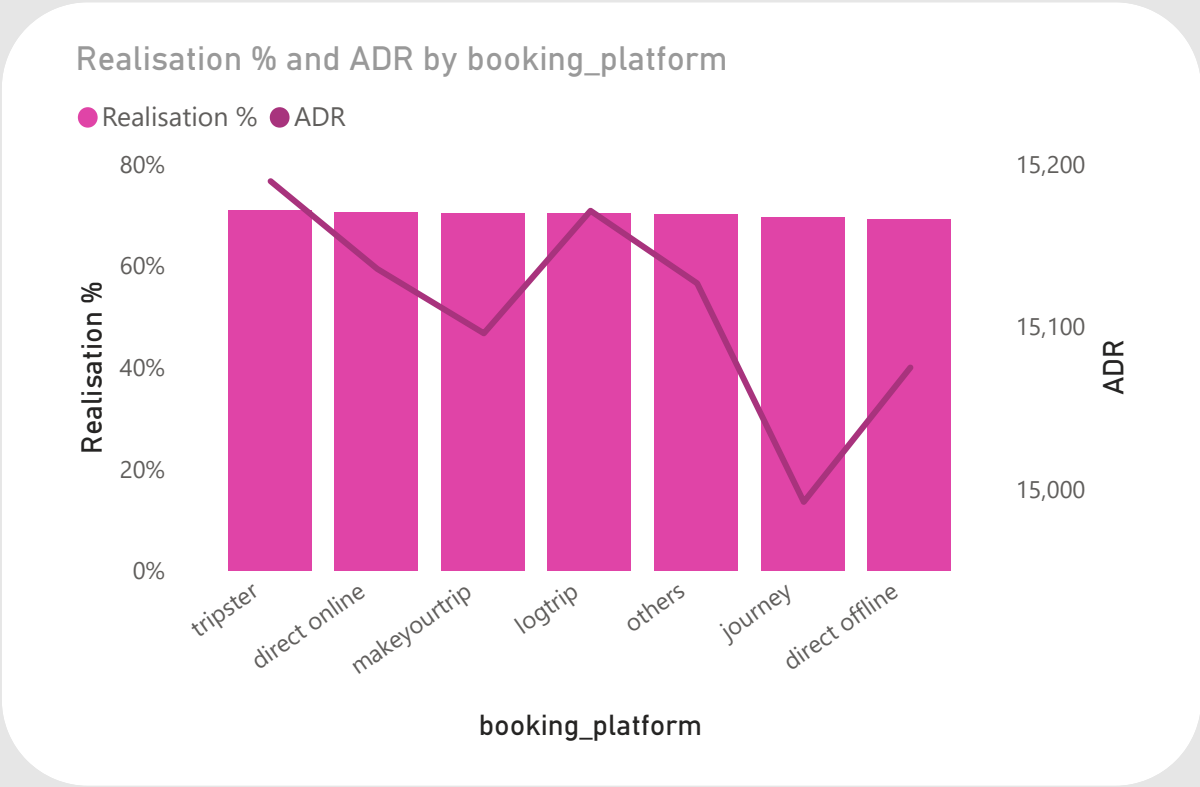
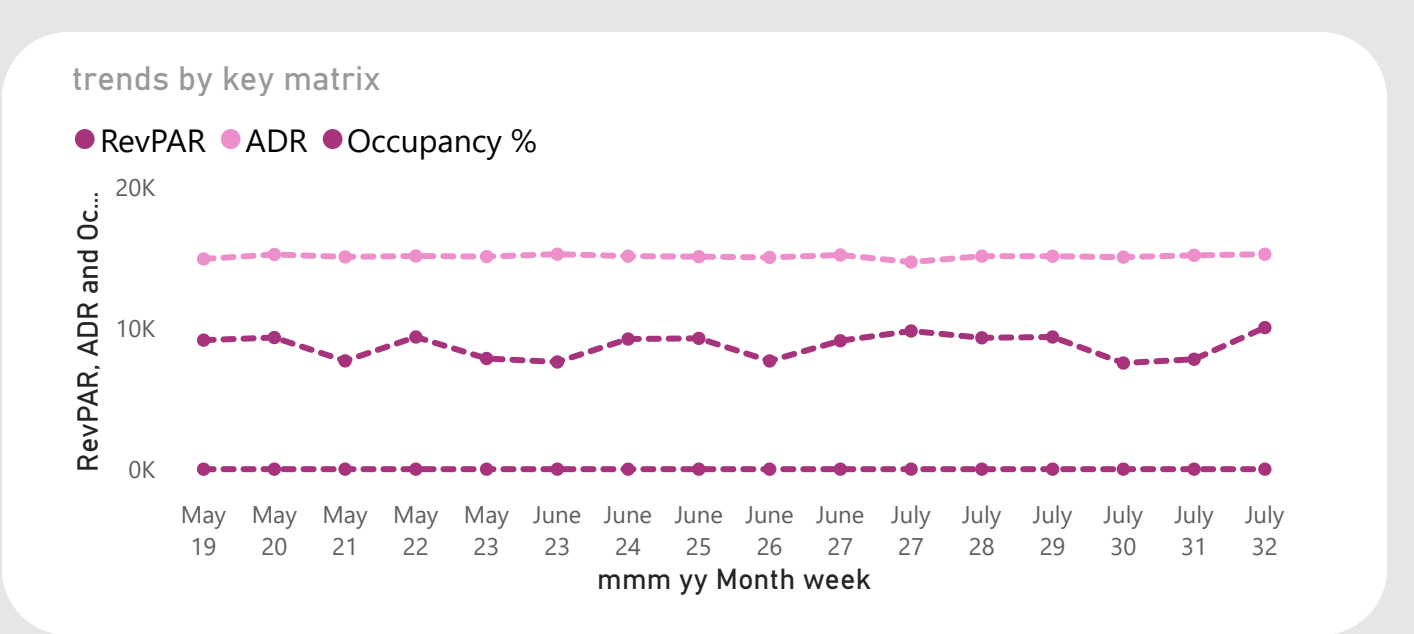
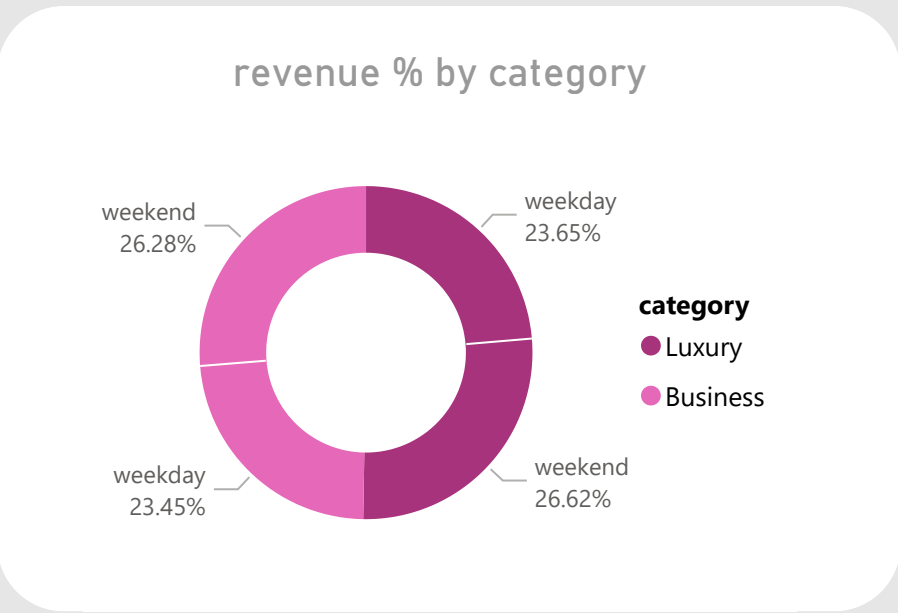
realisation%

8.71K

occupancy %

57.58%

day type	RevPAR	Occupancy %	Realisation %	ADR
weekday	8,415.69	55.64%	70.06%	15,126.55
weekend	9,444.08	62.52%	70.40%	15,106.09
Total	8,706.32	57.58%	70.17%	15,120.28



property_id	property_name	city	revenue	RevPAR	ADR	DSRN	DBRN	DURN	Realisation %	Cancellation %	Average Rating	Occupancy %
19558	Atliq Grands	Bangalore	14M	7,234	16,176	21	9	7	70.95%	23.84%	2.39	44.72%
19559	Atliq Exotica	Bangalore	22M	8,765	16,224	27	15	11	71.98%	23.32%	2.98	54.03%
19560	Atliq City	Bangalore	18M	10,024	15,534	19	12	8	68.97%	28.01%	4.28	64.53%
19561	Atliq Blu	Bangalore	23M	8,555	16,188	29	15	11	70.35%	24.33%	3.11	52.85%
19562	Atliq Bay	Bangalore	28M	10,575	16,140	29	19	13	70.71%	24.43%	4.22	65.52%
19563	Atliq Palace	Bangalore	23M	8,479	15,908	29	15	11	70.46%	24.96%	3.04	53.30%
16558	Atliq Grands	Delhi	7M	9,846	15,160	8	5	4	72.80%	22.80%	4.18	64.95%
16560	Atliq City	Delhi	15M	7,968	14,853	20	11	7	69.60%	25.53%	2.92	53.64%
16561	Atliq Blu	Delhi	19M	9,930	14,976	21	14	10	69.63%	25.37%	4.31	66.30%
16562	Atliq Bay	Delhi	14M	8,154	14,921	18	10	7	68.84%	25.86%	3.13	54.65%
16563	Atliq Palace	Delhi	18M	9,881	14,927	20	13	9	70.28%	24.55%	4.29	66.20%
18558	Atliq Grands	Hyderabad	14M	5,740	10,727	26	14	10	70.47%	24.61%	3.09	53.51%
18559	Atliq Exotica	Hyderabad	10M	4,767	10,732	23	10	7	70.11%	24.26%	2.28	44.42%
18560	Atliq City	Hyderabad	16M	7,050	10,742	24	16	11	70.74%	23.88%	4.27	65.63%
18561	Atliq Blu	Hyderabad	16M	7,133	10,786	25	17	12	70.81%	24.13%	4.26	66.13%
18562	Atliq Bay	Hyderabad	19M	7,162	10,783	29	19	14	70.09%	24.38%	4.28	66.42%
18563	Atliq Palace	Hyderabad	12M	5,603	10,633	23	12	9	70.94%	24.84%	3.10	52.69%
16559	Atliq Exotica	Mumbai	36M	12,061	18,255	32	21	15	70.59%	24.78%	4.32	66.07%
17558	Atliq Grands	Mumbai	24M	9,500	17,837	27	14	10	68.56%	27.21%	3.10	53.26%
Total			462M	8,706	15,120	577	332	233	70.17%	24.88%	3.59	57.58%

revenue by week and category

category ● Business ● Luxury

