

FAILED BANKS

BETWEEN
2001-2003

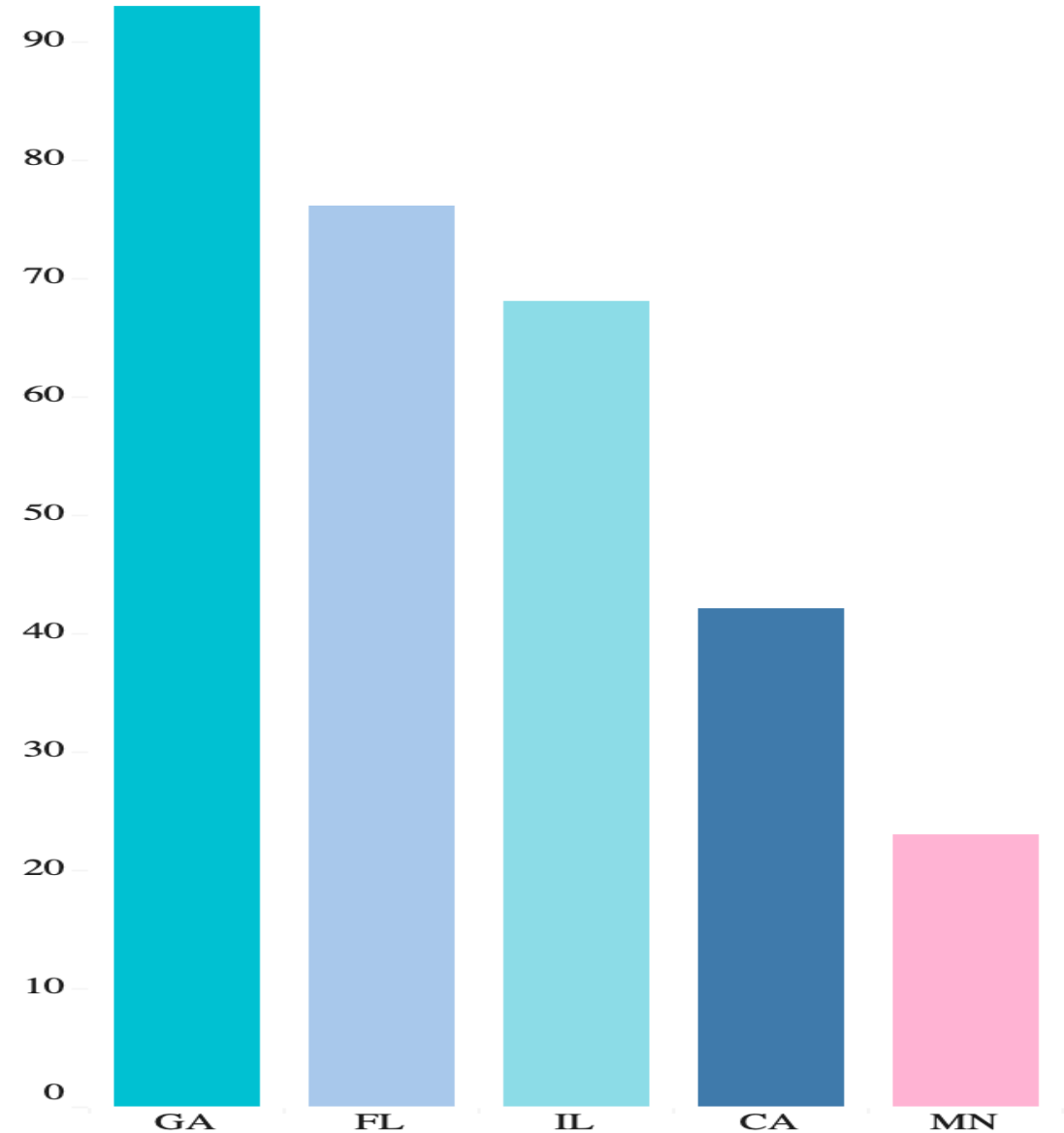
<https://github.com/Ayuk10>



Banks failure by states

Roughly **50%** of all failed banks were located in just **4 states: Georgia, Florida, Illinois, and California.**

The state with the most bank failures since 2001 **is Georgia**, with **92** bank failures.



Source: FDIC.gov

Top 5 failed banks by asset size between 2001 - 2023

The largest failure in U.S. history occurred in 2008 when Washington Mutual bank was seized by the FDIC and sold to JPMorgan Chase.

On Friday, March 10, 2023, Silicon Valley Bank failed marking the second-largest bank failure in U.S. history.

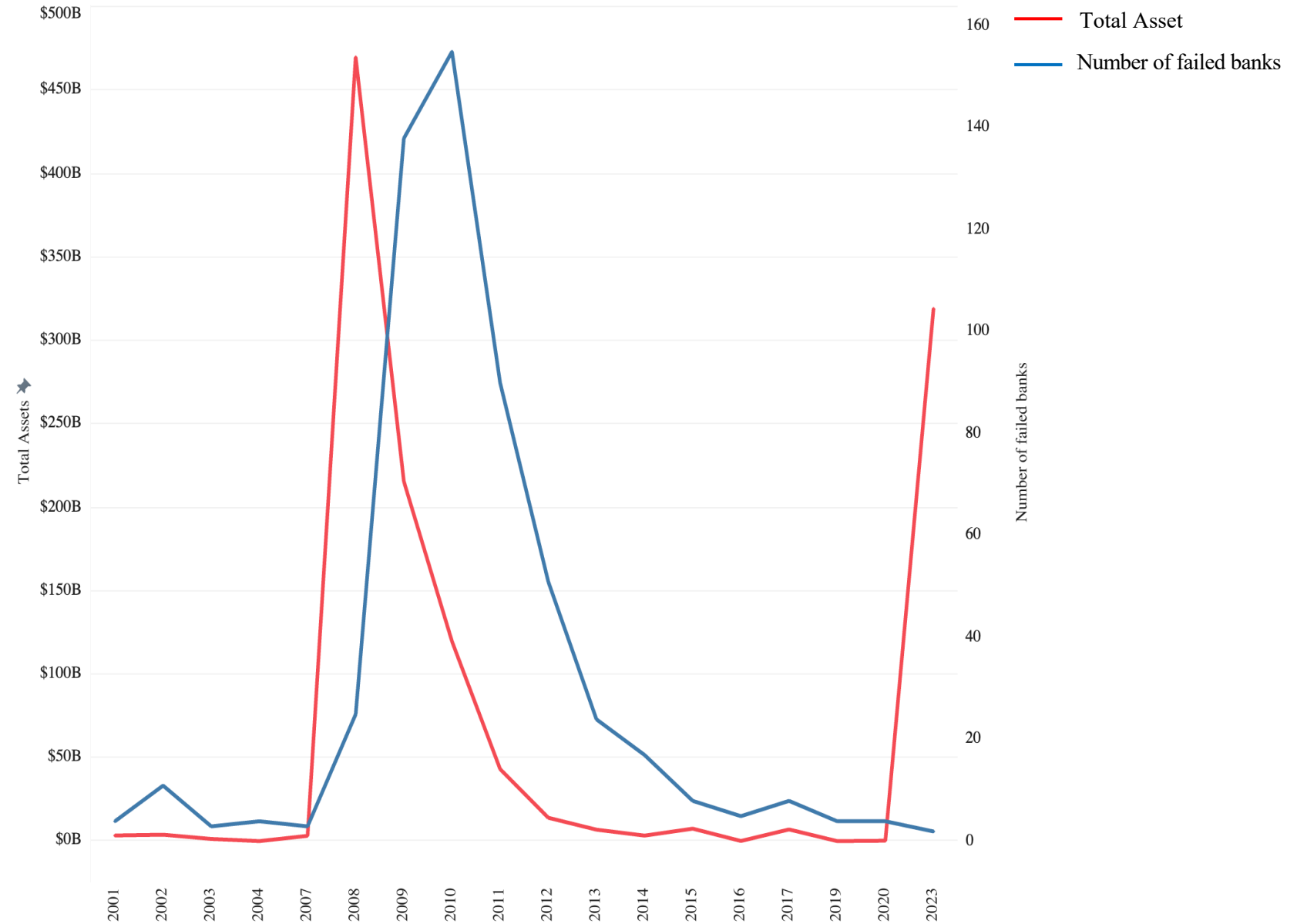
Bank Name	Year..	Total Asset ₹
Washington Mutual Bank (Including its subsidiary Washington Mutual Bank FSB)	2008	\$386B
Silicon Valley Bank	2023	\$209B
Signature Bank	2023	\$110B
IndyMac Bank	2008	\$40B
Colonial Bank	2009	\$32B

563

Total number of failed banks between 2001- 2023

The most bank failure since 2001 is

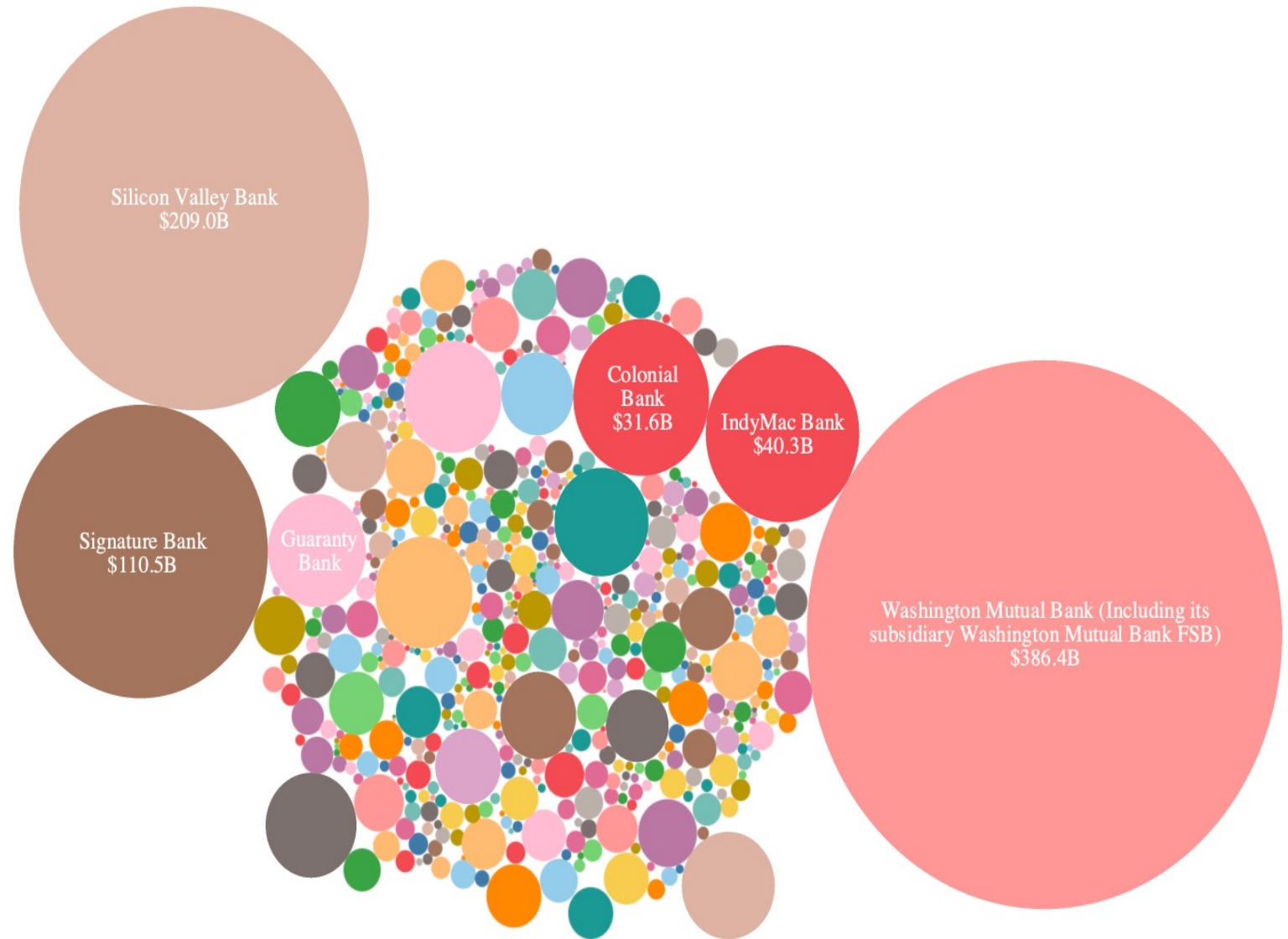
153 in 2010.



Source: FDIC.gov

Failed banks by **assets size** Between 2001– 2023

Washington Mutual, Silicon Valley,
and Signature Bank account for 58%
of failed banks by asset size.



Source: FDIC.gov

Primary acquirers of failed banks

State Bank and Trust company,
First-Citizen Bank & Trust
Company and Ameris Bank led
the way, each acquiring 12,11,10
failed banks respectively.

Acquiring Institution	Number of Acquired Banks
State Bank and Trust Company	12
First-Citizens Bank & Trust Company	11
Ameris Bank	10
U.S. Bank N.A.	9
Community & Southern Bank	8
Stearns Bank, N.A.	7
Centennial Bank	7
Bank of the Ozarks	7
Republic Bank of Chicago	6
MB Financial Bank, N.A.	6
Central Bank	6
CenterState Bank of Florida, N.A.	6

Like, share and comment if you enjoy this content.



Thanks!