



# BANK LOAN REPORT | SUMMARY

Total Loan Applications		Total Funded Amount		Total Received Amount		Average Interest Rate		Avg DTI	
38.6K		\$435.8M		\$473.1M		12.05%		13.33%	
MTD	MoM	MTD	MoM	MTD	MoM	MTD	MoM	MTD	MoM
4.3K	6.9%	\$54.0M	13.0%	\$58.1M	15.8%	12.4%	3.5%	13.7%	2.7%

- Summary
- Overview
- Details

State

All

Grade

All

Purpose

All

GOOD LOAN ISSUED

86.2%

Good Loan Applications

33.2K

Good Loan Funded Amount

\$370.2M

Good Loan Received Amount

\$435.8M

BAD LOAN ISSUED

13.8%

Bad Loan Applications

5.3K

Bad Loan Funded Amount

\$65.5M

Bad Loan Received Amount

\$37.3M

LOAN STATUS							
Loan Status	Total Loan Applications	Total Funded Amount	Total Received Amount	MTD Total Amount Received	MTD Funded Amount	Average Interest Rate	Avg DTI
Current	1098	\$1,88,66,500	\$2,41,99,914	\$49,34,318	\$39,46,625	15.10%	14.72%
Charged Off	5333	\$6,55,32,225	\$3,72,84,763	\$53,24,211	\$87,32,775	13.88%	14.00%
Fully Paid	32145	\$35,13,58,350	\$41,15,86,256	\$4,78,15,851	\$4,13,02,025	11.64%	13.17%
Grand Total	38576	\$43,57,57,075	\$47,30,70,933	\$5,80,74,380	\$5,39,81,425	12.05%	13.33%



# BANK LOAN REPORT | OVERVIEW

Total Loan Applications

38.6K

MTD

4.3K

MoM

6.9%

Total Funded Amount

\$435.8M

MTD

\$54.0M

MoM

13.0%

Total Received Amount

\$473.1M

MTD

\$58.1M

MoM

15.8%

Average Interest Rate

12.05%

MTD

12.4%

MoM

3.5%

Avg DTI

13.33%

MTD

13.7%

MoM

2.7%

Summary

Overview

Details

Select Measure

Total Funded Amount

State

All

Grade

All

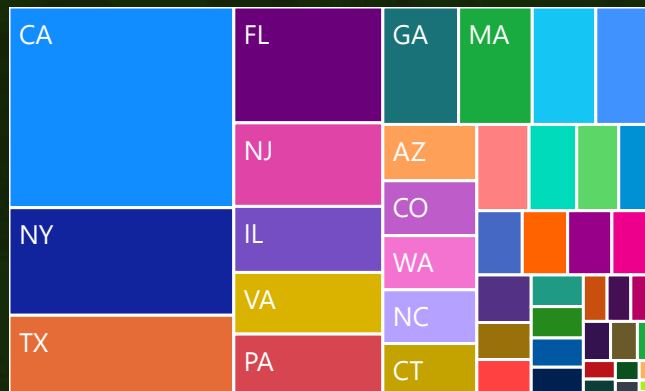
Good vs Bad Loan

All

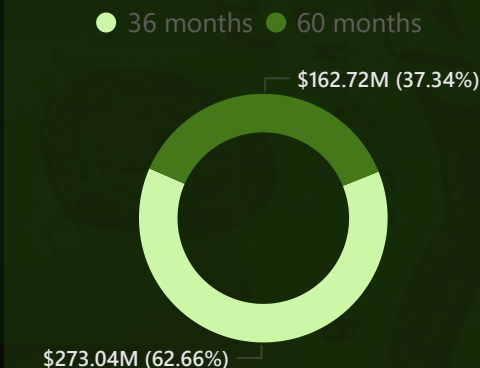
Total Funded Amount by Month



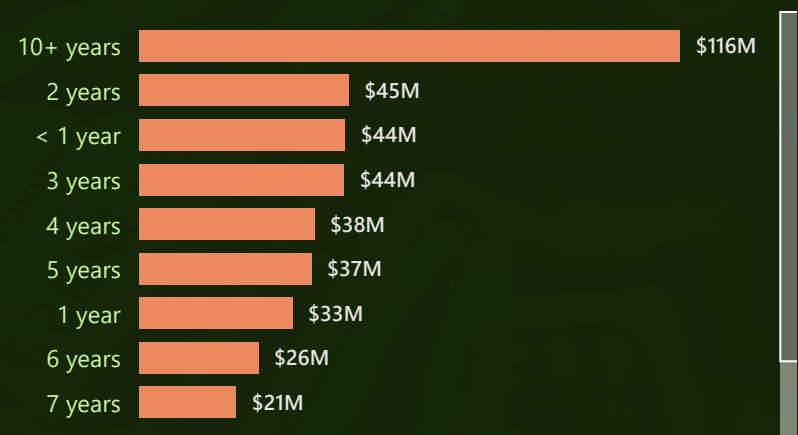
Total Funded Amount by State



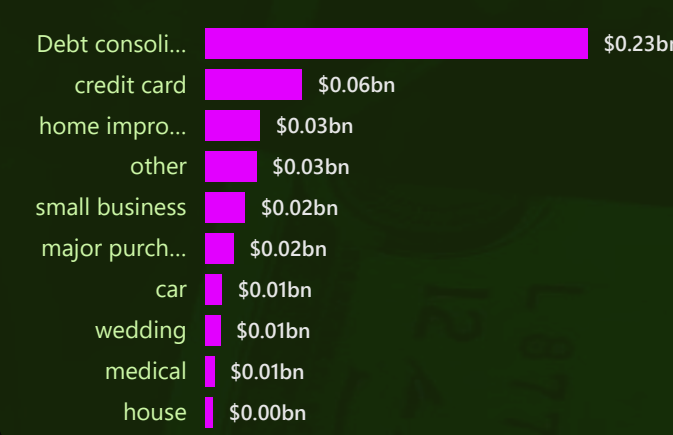
Total Funded Amount by Term



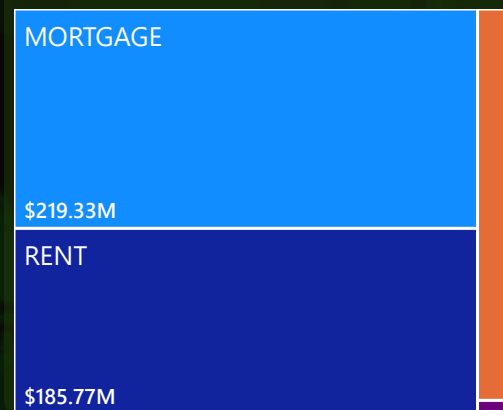
Total Funded Amount by Employee Length



Total Funded Amount by purpose



Total Funded Amount by Home Ownership





# BANK LOAN REPORT | DETAILS

Total Loan Applications		Total Funded Amount		Total Received Amount		Average Interest Rate		Avg DTI	
38.6K		\$435.8M		\$473.1M		12.05%		13.33%	
MTD	MoM	MTD	MoM	MTD	MoM	MTD	MoM	MTD	MoM
4.3K	6.9%	\$54.0M	13.0%	\$58.1M	15.8%	12.4%	3.5%	13.7%	2.7%

Summary

Overview

Details

State

All

Grade

All

Good vs Bad Loan

All

ID	Purpose	Home Ownership	Grade	Sub Grade	Issue Date	Funded Amount	Int Rate	Installment	Received Amount
113179	wedding	MORTGAGE	C	C2	07 August 2021	\$1,000	0.11	32.55	\$704
136316	wedding	RENT	C	C1	07 October 2021	\$3,025	0.10	98.01	\$3,516
152291	wedding	RENT	A	A3	07 November 2021	\$4,800	0.08	149.87	\$5,395
152663	wedding	RENT	B	B5	07 November 2021	\$3,000	0.10	96.75	\$3,162
166437	wedding	RENT	C	C4	07 December 2021	\$9,600	0.11	315.30	\$11,290
169525	wedding	RENT	B	B5	07 December 2021	\$9,000	0.10	290.24	\$10,479
176062	wedding	MORTGAGE	D	D2	07 December 2021	\$2,800	0.12	93.23	\$932
181590	wedding	RENT	D	D5	07 December 2021	\$12,000	0.13	405.03	\$14,581
208827	wedding	RENT	A	A5	08 January 2021	\$10,000	0.08	315.12	\$11,344
211586	wedding	RENT	A	A3	08 February 2021	\$4,000	0.08	124.89	\$4,302
217723	wedding	RENT	B	B4	08 January 2021	\$15,000	0.10	485.00	\$17,460
217987	wedding	OWN	C	C1	08 January 2021	\$4,000	0.11	130.54	\$4,699
218343	wedding	MORTGAGE	C	C1	08 January 2021	\$2,150	0.11	70.17	\$1,518
237776	wedding	MORTGAGE	A	A2	08 January 2021	\$7,000	0.07	217.52	\$7,831
237880	wedding	RENT	B	B3	08 January 2021	\$7,500	0.10	241.41	\$8,689
248108	wedding	RENT	A	A3	08 February 2021	\$3,000	0.08	94.01	\$3,384
249955	wedding	RENT	E	E1	08 March 2021	\$25,000	0.14	856.63	\$18,593
268516	wedding	RENT	B	B2	08 March 2021	\$16,000	0.10	514.48	\$18,521