

# Credit Card Customer Report

Q1

Q2

Q3

Q4

Week\_Start\_Date

All

Revenue

55M

Income

576M

Total Interest

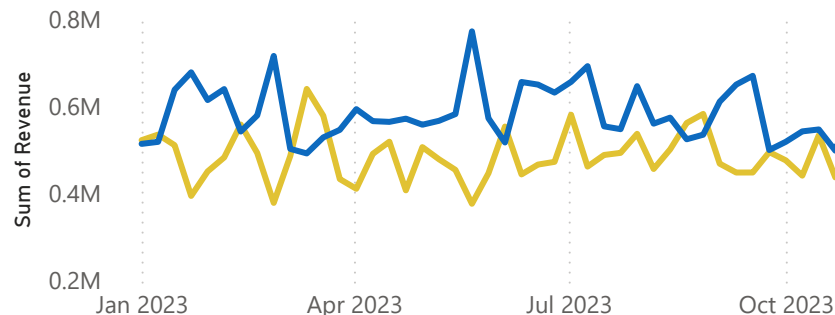
7.8M

CSS

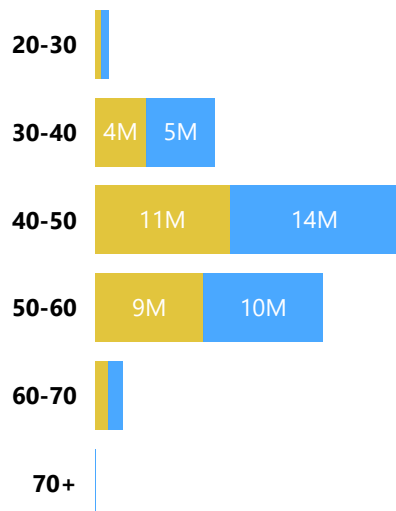
3.19

Revenue by Week

Gender ● F ● M



Age Category



Swipe

Online

Chip

M

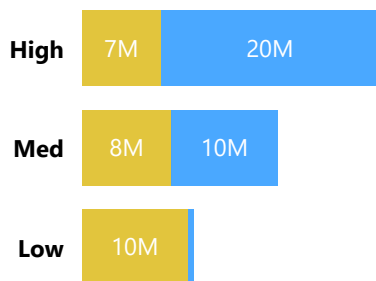
30M

F

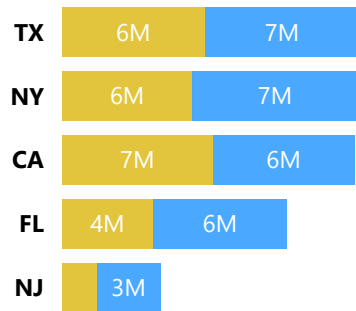
25M

Customer_Job	Sum of Revenue	Sum of Income
Businessman	1,73,87,832.31	186959919
White-collar	1,01,14,655.93	103930055
Selfemployed	82,61,757.81	75313288
Govt	81,11,701.37	88773989
Blue-collar	69,04,278.57	72262158
Retirees	45,35,184.24	48675030
Total	5,53,15,410.23	575914439

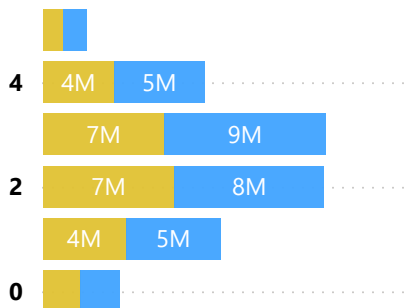
Revenue by Income level



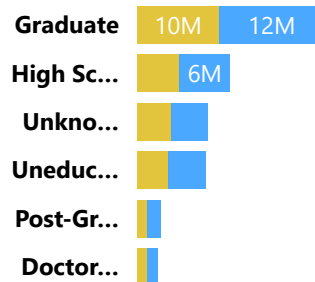
Top 5 State



Revenue by count of Dependent



Revenue by Education Level



Revenue by State\_cd

