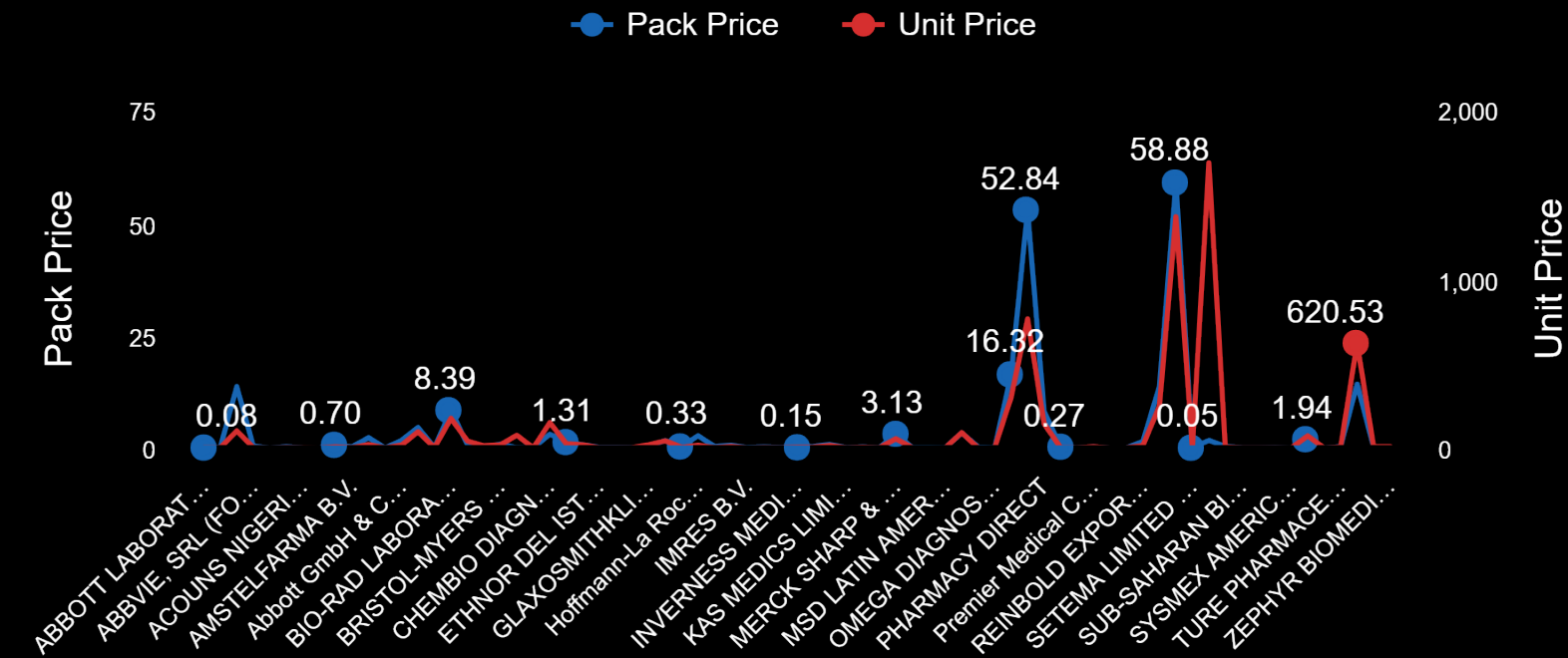


Pack Price, Unit Price per Vendor for Actual

in Thousand, --



The Pack Price for SCMS from RDC is the top contributor, 1800% above the average. The Pack Price variation was driven significantly by Brand, Generic.

Line Item Quantity for Actual

in Million

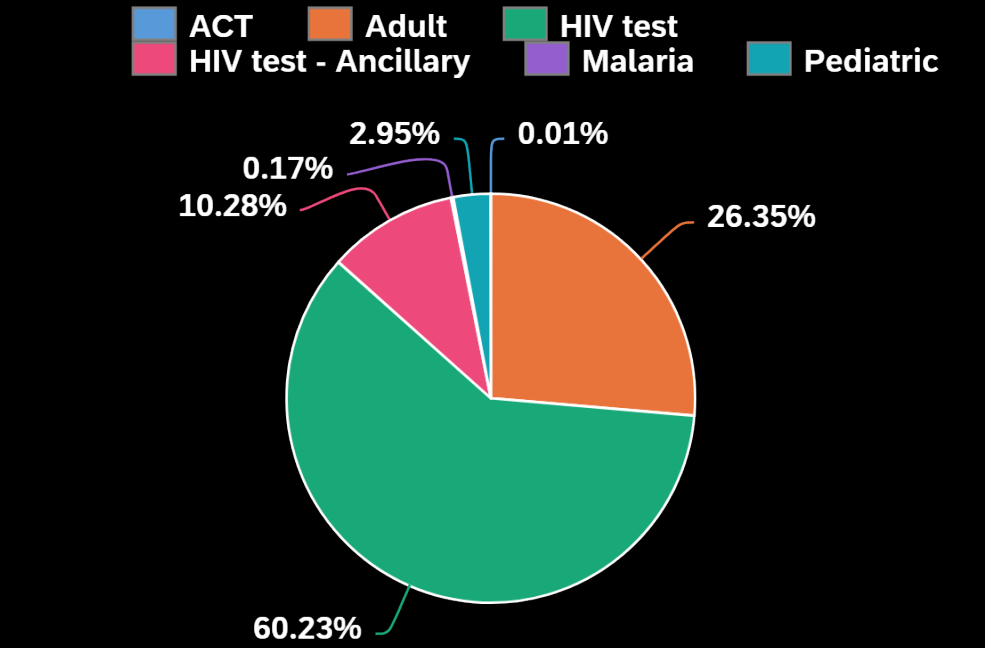
189.27 Million
Line Item Quantity

Line Item Value for Actual

in Million

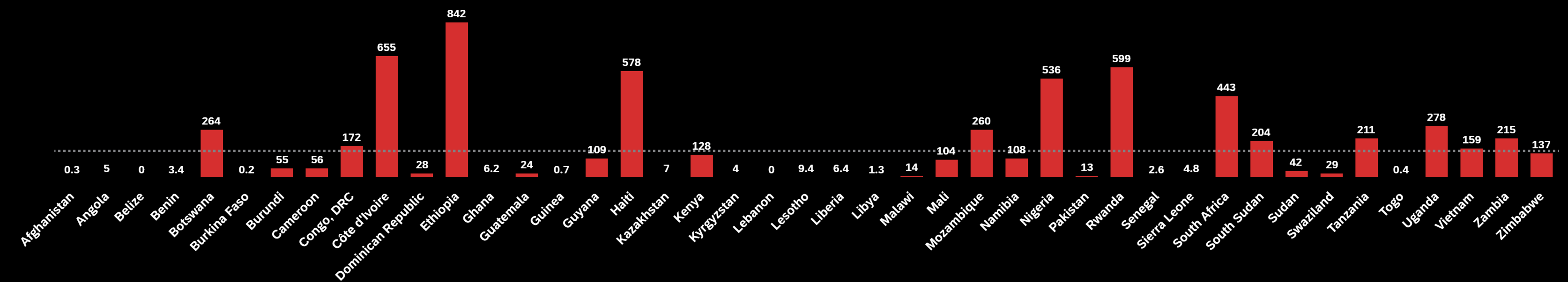
1,627.58 Million
Line Item Value

Unit Price per Sub Classification for Actual



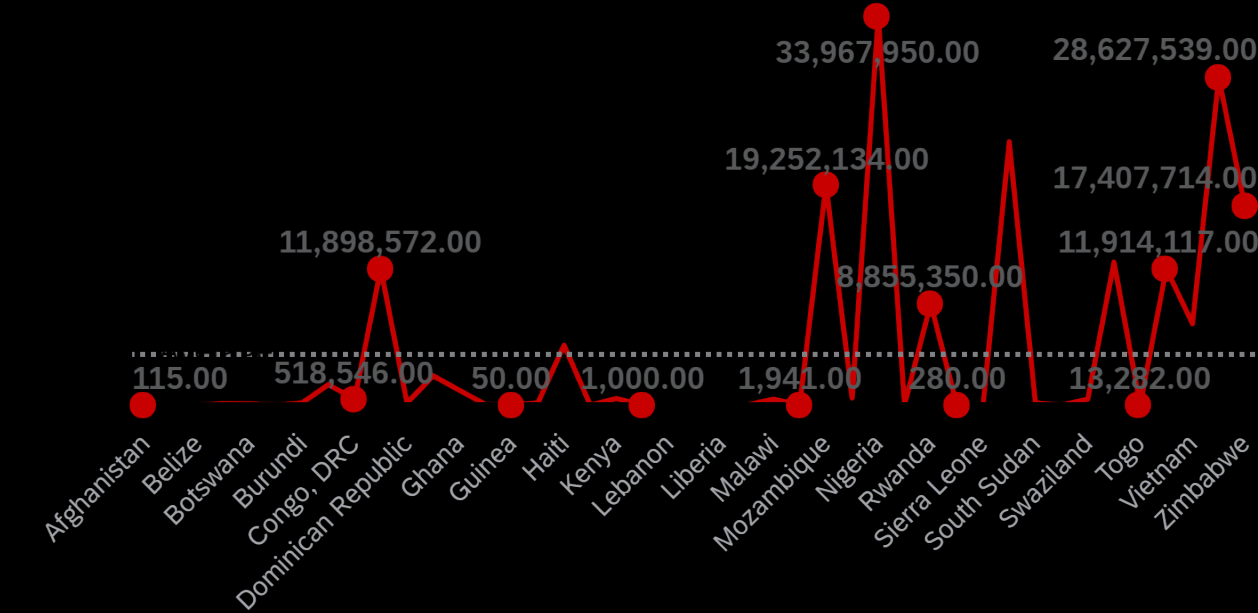
The Unit Price for HIV test is the top contributor, 261% above the average. The Unit Price variation was driven significantly by Brand, Colloidal Gold.

Unit Price per Country for Actual



The Unit Price for Ethiopia is the top contributor, 473% above the average. The Unit Price variation was driven significantly by Brand, Colloidal Gold.

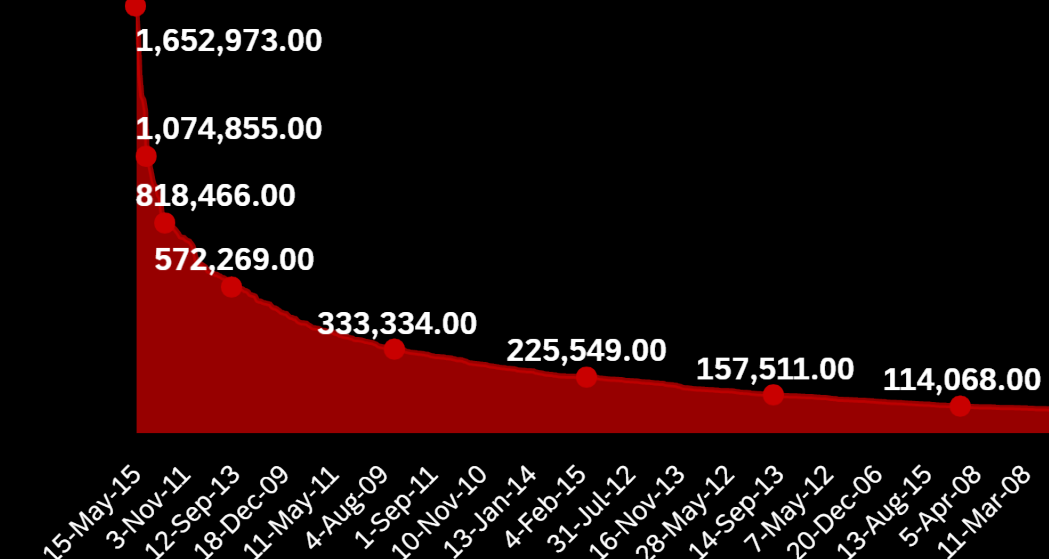
Line Item Quantity per Country for Actual



The Line Item Quantity for Nigeria is the top contributor, 672% above the average. The Line Item Quantity variation was driven significantly by Brand, Generic.

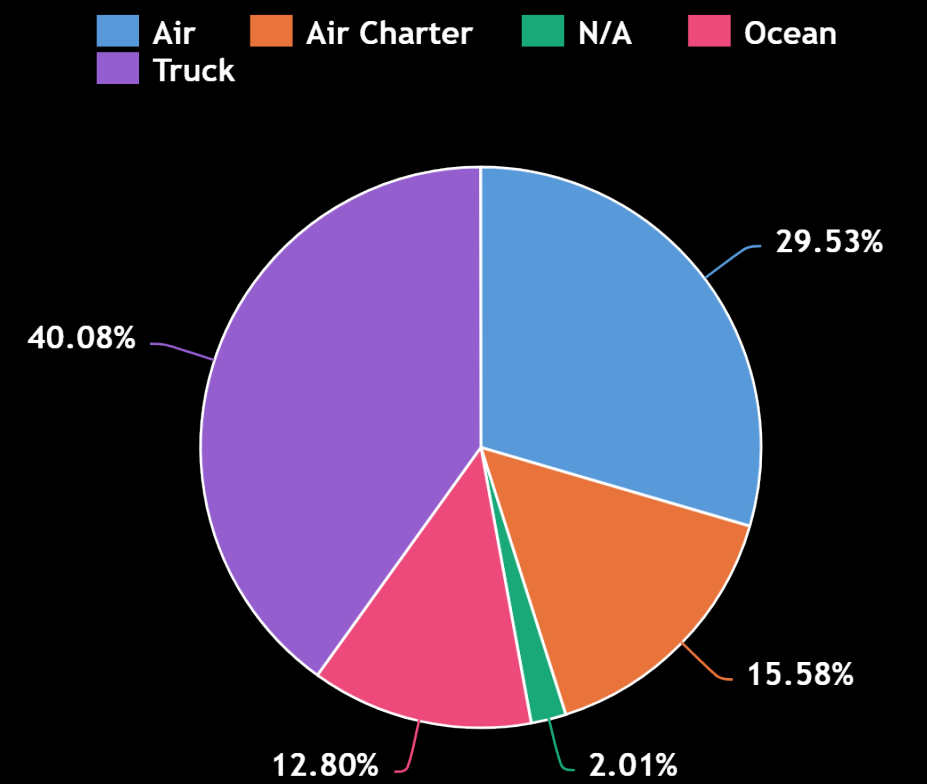
Line Item Quantity per Delivered to Client Date for Ac

Top N (AUTO)



The Line Item Quantity for 15-May-15 is the top contributor, 453% above the average. The Line Item Quantity variation was driven significantly by Dosage Form, Tablet - FDC.

Line Item Quantity per Shipment Mode for Actual



Appendix

New Document(3)

<https://a335fd.eu1.sapanalytics.cloud/sap/fpa/ui/tenants/335fd/bo/story/67A0E2EFF2126B8B1140CABA0C2E8ADB>

Page 1

Unit Price per Country for Actual

Model	Dimension	Value
SCMS_Delivery_History_Dataset.csv	Category	Actual

Unit Price per Sub Classification for Actual

Model	Dimension	Value
SCMS_Delivery_History_Dataset.csv	Category	Actual

Pack Price, Unit Price per Vendor for Actual

Model	Dimension	Value
SCMS_Delivery_History_Dataset.csv	Category	Actual

Line Item Quantity for Actual

Model	Dimension	Value
SCMS_Delivery_History_Dataset.csv	Category	Actual

Line Item Value for Actual

Model	Dimension	Value
SCMS_Delivery_History_Dataset.csv	Category	Actual

Line Item Quantity per Shipment Mode for Actual

Model	Dimension	Value
SCMS_Delivery_History_Dataset.csv	Category	Actual

Line Item Quantity per Country for Actual

Model	Dimension	Value
SCMS_Delivery_History_Dataset.csv	Category	Actual

Line Item Quantity per Delivered to Client Date for Actual

Model	Dimension	Value
SCMS_Delivery_History_Dataset.csv	Category	Actual