





# Sales Dashboard

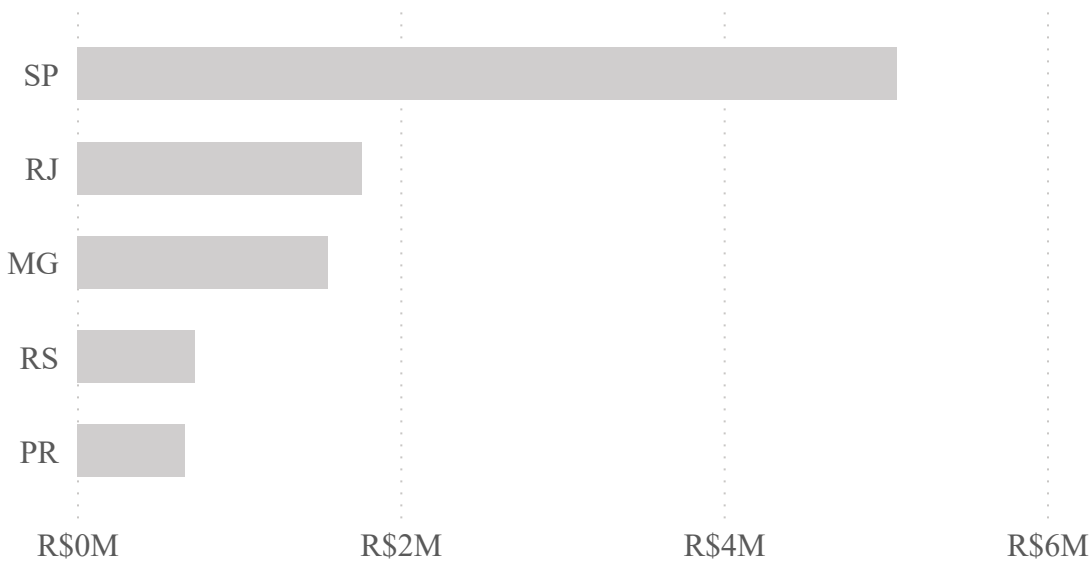
(Data from September 4, 2016 to August 30, 2018)

(My currency is expressed in Brazilian real)

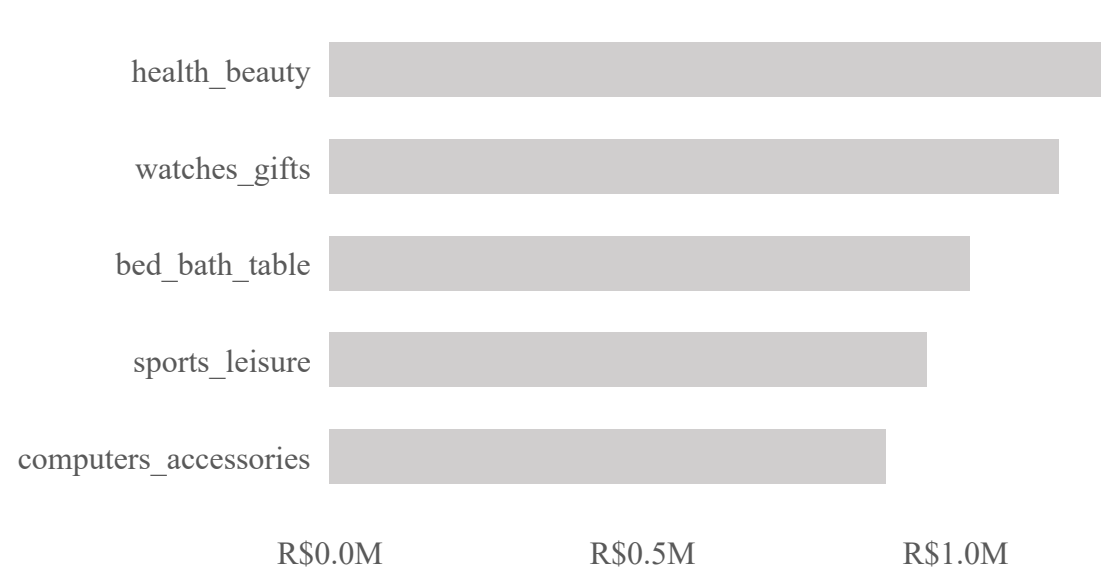
## Key Metrics

Past 12 months	Metric	Actual
	Revenue	<b>R\$13.22M</b>
	Avg Order Value	<b>R\$137.04</b>
	On Time Delivery	<b>92%</b>
	Cust. Satisfaction	<b>4/5</b>

## Top 5 States by Revenue



## Top 5 Product Categories by Revenue



## Top 10 Customers' Unique ID in the last 12 months (Revenue)

Customer Unique ID	Revenue
0a0a92112bd4c708ca5fde585afaa872	R\$13,440
763c8b1c9c68a0229c42c9fc6f662b93	R\$7,160
459bef486812aa25204be022145caa62	R\$6,729
4007669dec559734d6f53e029e360987	R\$5,935
48e1ac109decbb87765a3eade6854098	R\$4,590
a229eba70ec1c2abef51f04987deb7a5	R\$4,400
edde2314c6c30e864a128ac95d6b2112	R\$4,400
fa562ef24d41361e476e748681810e1e	R\$4,100
c8460e4251689ba205045f3ea17884a1	R\$4,080
ca27f3dac28fb1063fadd424c9d95fa	R\$4,059