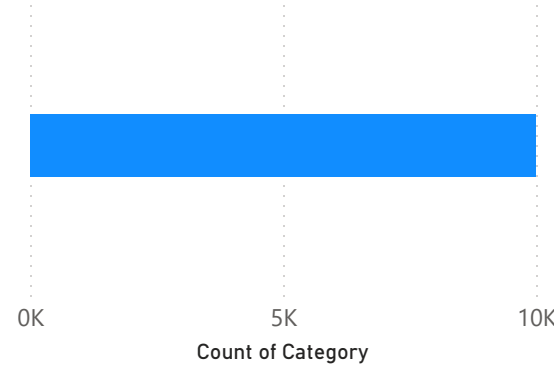


2.30M

Total Sales

Count of Category



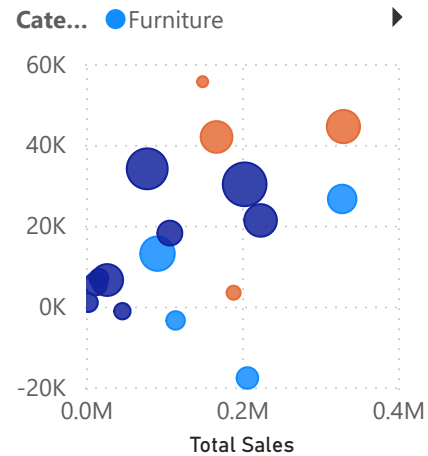
Segment

- ☐ Consumer
- ☐ Corporate
- ☐ Home Office

286.40K


Total Profit

Total Sales, Total Profit and Total Quantity by Sub-Category and Catego...



Year

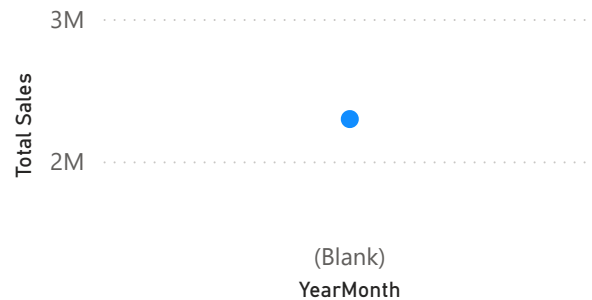
2017 2017



458.61

Avg Order Value

Total Sales and YoY Sales % by YearMonth



Region

- ☐ Central
- ☐ East
- ☐ South
- ☐ West

0.12

Profit Margin



Map and filled map visuals are disabled.
To enable them, go to File > Options and
settings > Options > Global >
Security. [See details](#)