



Total Revenue  
**\$8,17,860**

Average Order Value  
**\$38.31**

Total Pizza's Sold  
**49574**

Total Orders  
**21350**

Avg. Pizza's Per Order  
**2.32**

#### Busiest Days and Hour's

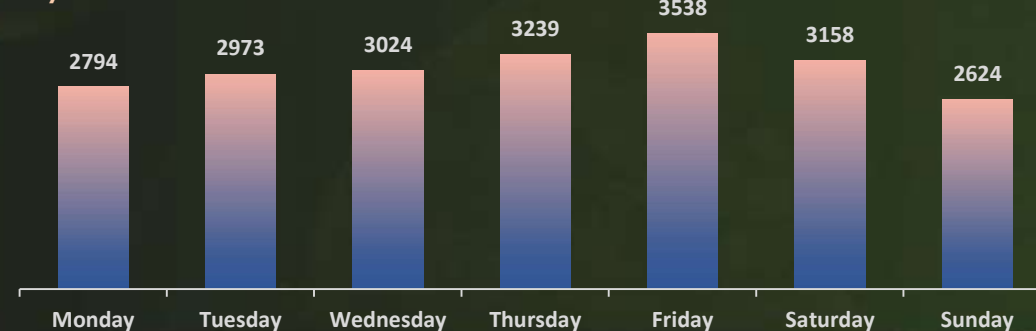
##### DAYS

Orders are the **highest** on days like, **Thursday/Friday** evenings

##### TIMES

There are **maximum** orders from 12-01pm & 4-8 pm.

#### Daily Trend of Total Order's



#### Hourly Trends of Total Order's



#### Sales by

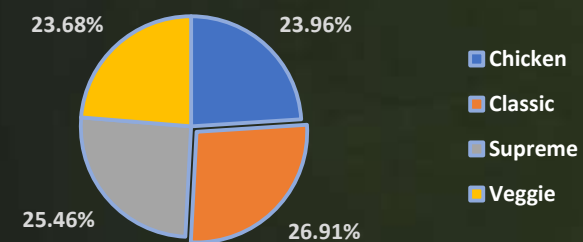
##### CATEGORY

**Classic** Category contributes to maximum sales & total orders.

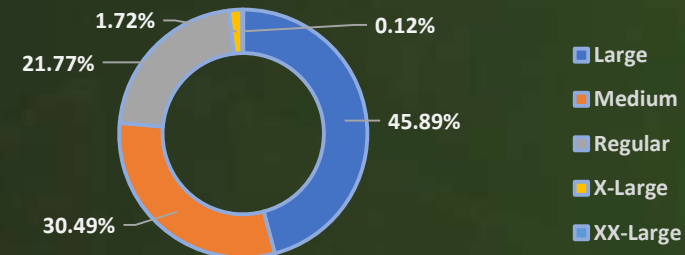
##### SIZE

**Large size** pizza contributes to maximum sales.

#### % of Sales by Pizza Category



#### % of Sales by Pizza Size



#### Total Pizza's Sold by Pizza Category



#### Sales by

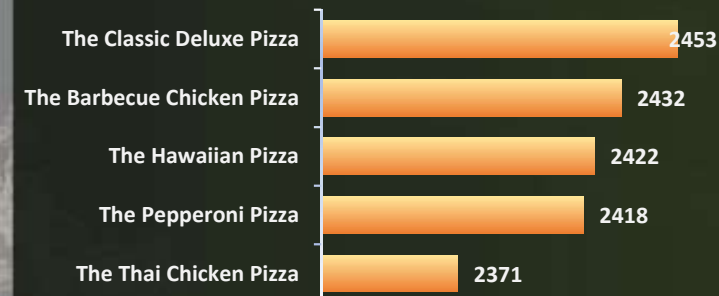
##### BEST

**Classic Deluxe & Barbecue Chicken** pizza's are amongst the best selling Pizza's.

##### Worst

**The Brie Carre** Pizza tops the the list of worst selling pizzas.

#### Top 5 Best Selling Pizza's



#### Top 5 Worst Selling Pizza's



#### order\_date

All Periods

MONTHS

2015

JAN

FEB

MAR

APR

MAY

JUN

JUL