



# SHIELD INSURANCE



## General View

This view provides key KPIs, offering insights into customer growth, segmentation, and revenue by time, city, and age group.



## Sales Mode Analysis

This view analyzes revenue growth over time, showing revenue and customer splits by sales mode for data-driven decisions.



## Age Group Analysis

This view analyzes customer distribution by age, sales mode, policy preferences, and growth over time, with insights on expected settlements. It highlights key trends for informed decisions and strategic planning.



## SHIELD INSURANCE



GENERAL VIEW



SALES MODE ANALYSIS



AGE GROUP ANALYSIS

CLEAR FILTER

### FILTERS

SALES MODE

All

POLICY ID

All

AGE GROUP

All

CITY

All

MONTH

All

Abbreviation

LM : Last Month

MoM % Chg : Month Over Month % Change

No data : No Last Month Data Available

**Total Revenue**  
**989M**

LM: No Data 0.00%

**Total Customer**  
**27K**

LM: No Data 0.00%

**Daily Revenue Growth**  
**5.47M**

LM: No Data 0.00%

**Daily Customer Growth**  
**148**

LM: No Data 0.00%

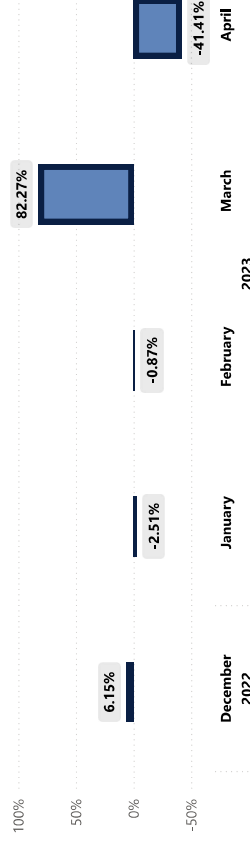
### Total Revenue by Age Group & City

City	18-24	25-30	31-40	41-50	51-65	65+	Total
Delhi NCR	10M	24M	128M	90M	67M	83M	402M
Mumbai	7M	14M	73M	55M	42M	48M	240M
Hyderabad	4M	8M	51M	39M	26M	34M	161M
Chennai	3M	6M	32M	25M	17M	22M	106M
Indore	2M	5M	27M	17M	13M	17M	81M


### Total Customer by Age Group & City

City	18-24	25-30	31-40	41-50	51-65	65+	Total
Delhi NCR	749	1267	4361	2469	1241	920	11007
Mumbai	455	771	2446	1437	783	540	6432
Hyderabad	303	506	1697	1002	476	356	4340
Chennai	205	386	1140	672	322	241	2966
Indore	132	264	816	451	255	178	2096

### MoM Change % of Policies Sold



### Total Customer by Months





## SHIELD INSURANCE



GENERAL VIEW



SALES MODE ANALYSIS



AGE GROUP ANALYSIS

CLEAR FILTER

### FILTERS

SALES MODE

All

POLICY ID

All

AGE GROUP

All

CITY

All

MONTH

All

Abbreviation

LM : Last Month

MoM % Chg : Month Over Month %

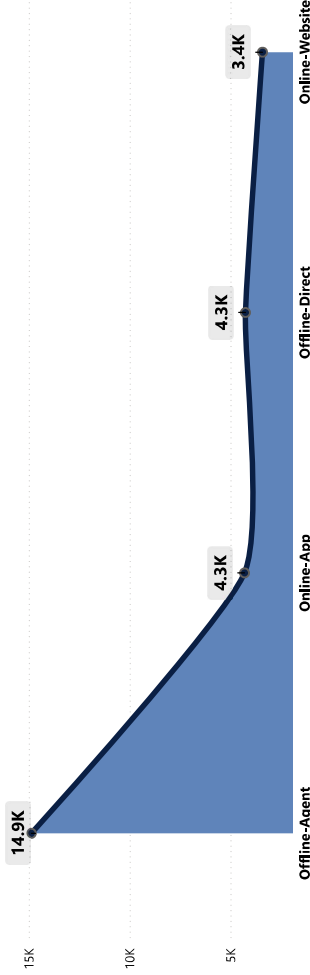
Change

No data : No Last Month Data

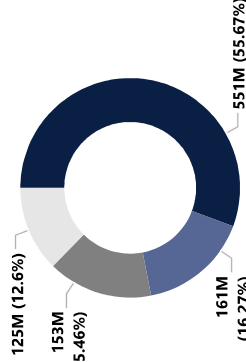
Available



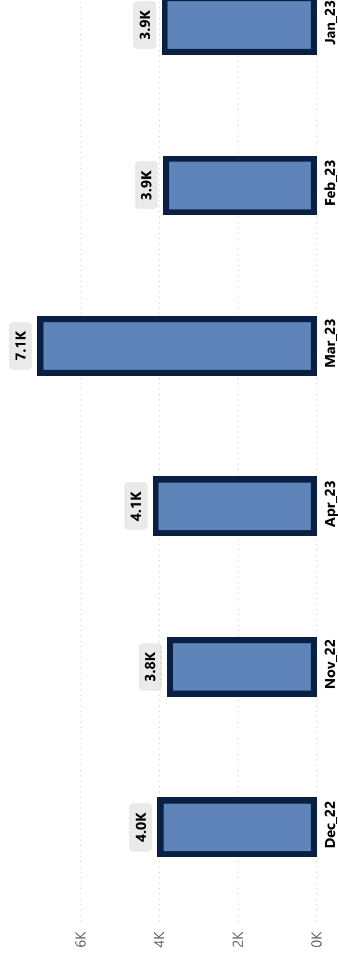
### Total Policies Sold by Sales Mode



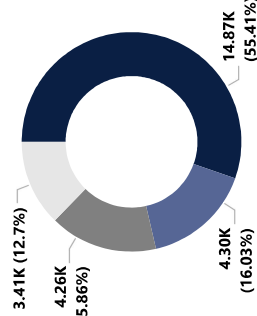
### Total Revenue by Sales Mode



### Trend of Sales Mode



### Total Customer by Sales Mode





## SHIELD INSURANCE



GENERAL VIEW



SALES MODE ANALYSIS



AGE GROUP ANALYSIS

CLEAR FILTER

### FILTERS

SALES MODE

All

POLICY ID

All

AGE GROUP

All

CITY

All

MONTH

All

Abbreviation

LM : Last Month

MoM % Chg : Month Over Month %

Change

No data : No Last Month Data

Available

Total Revenue  
**989M**



LM: No Data 0.00%



Total Customer  
**27K**

LM: No Data 0.00%



Daily Revenue Growth  
**5.47M**

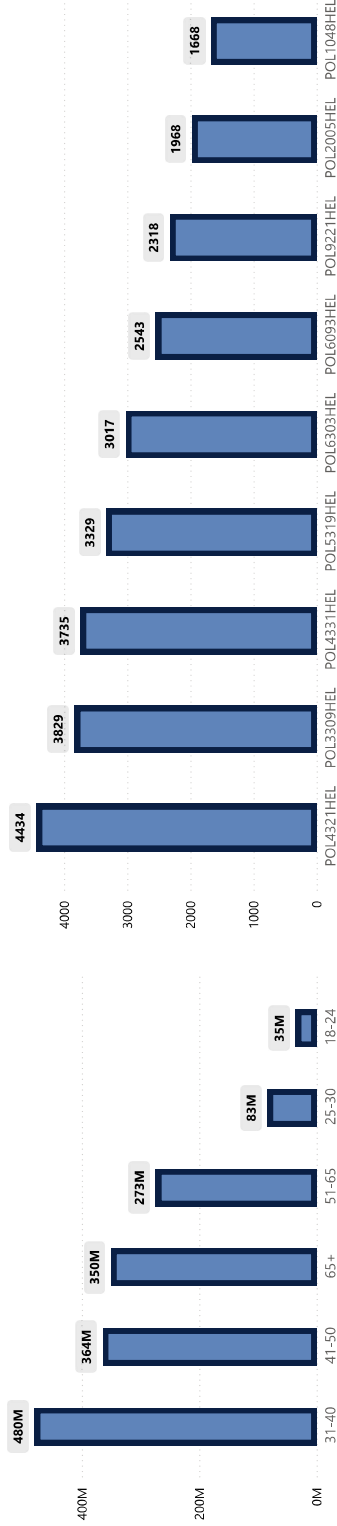
LM: No Data 0.00%



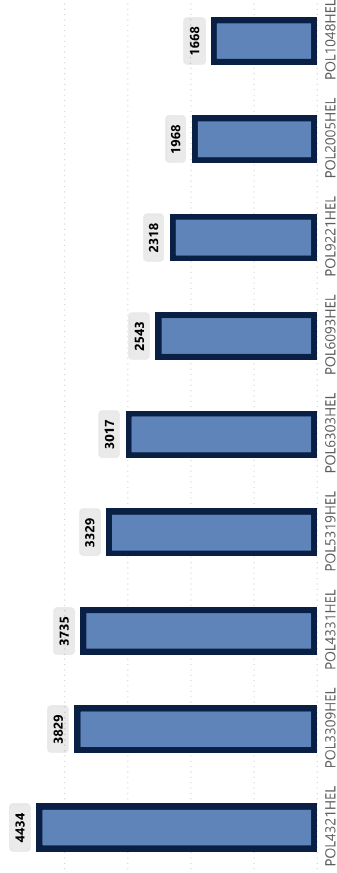
Daily Customer Growth  
**148**

LM: No Data 0.00%

### Settlement Amt



### Policy Preference



### Total Policy Count By Age Group

