

SALES DASHBOARD

BY AYUSH
NAGDAWANE

Ask a question about your data



\$2,297.2K

Sum of Sales

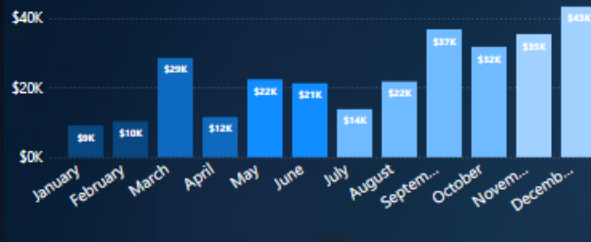
\$286.40K

Sum of Profit

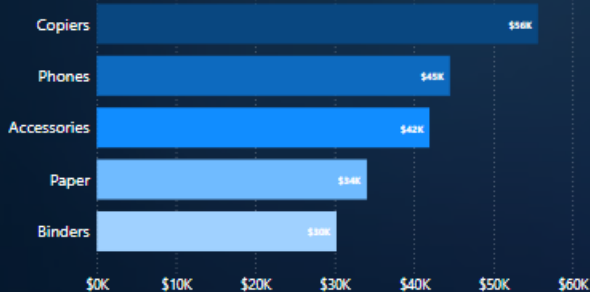
38K

Sum of Quantity

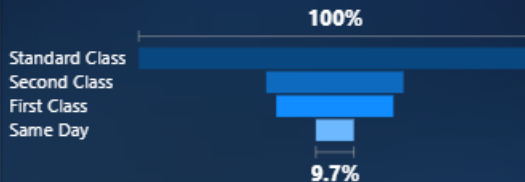
Profit by Month



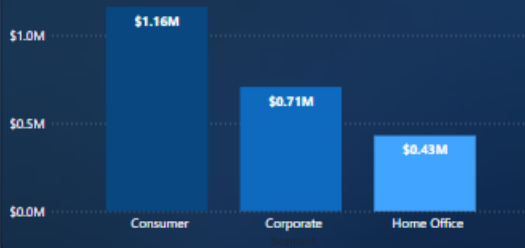
Sum of Profit by Sub-Category



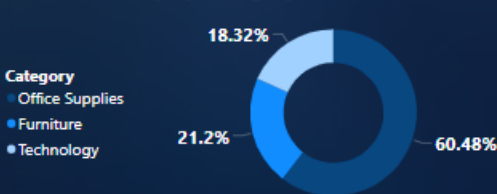
Sum of Profit by Ship Mode



Sum of Sales by Segment



Sum of Quantity by Category



Region



Sum of Profit by Region

