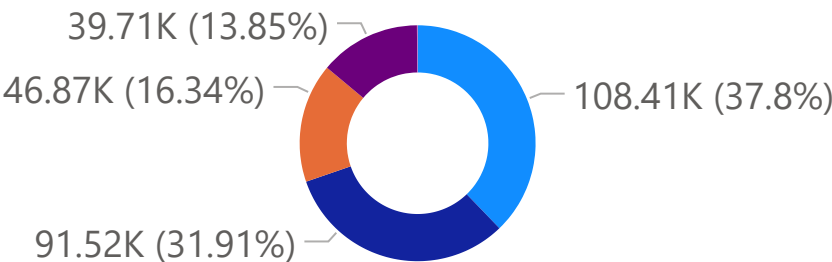
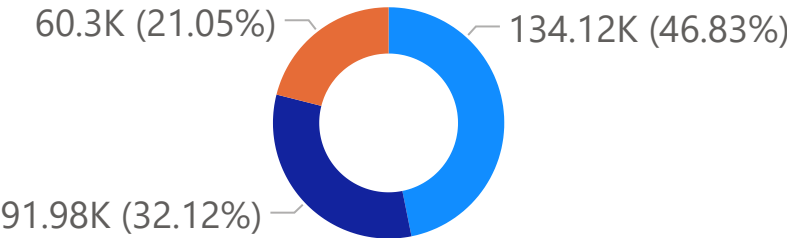


SALES SUMMARY DASHBOARD

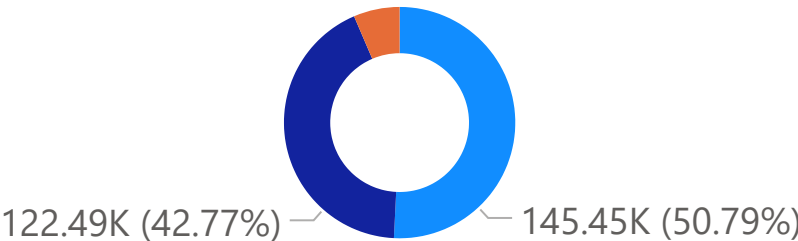
Profit by Region



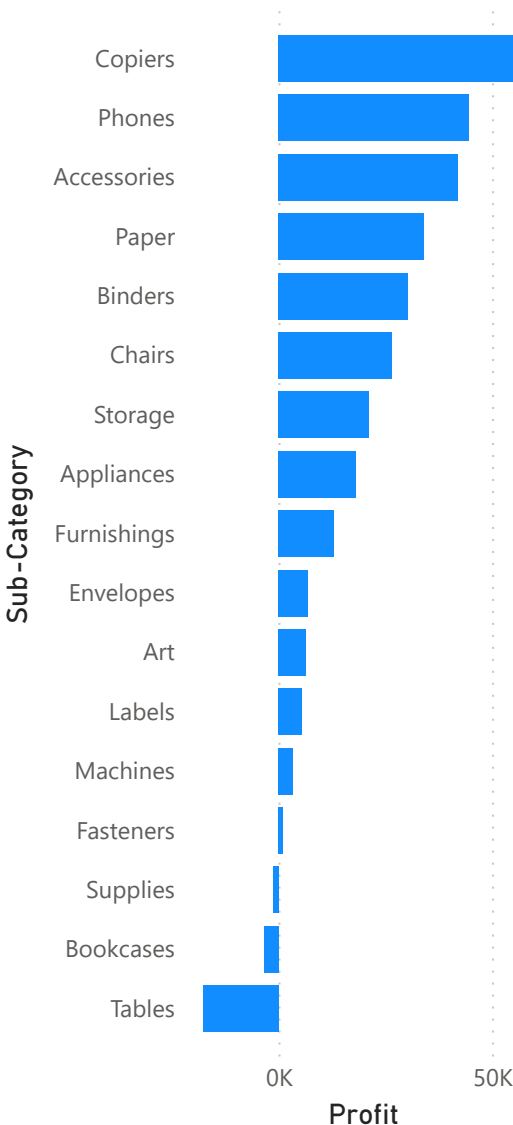
Profit by Segment



Profit by Category



Profit by Sub-Category



State	Sales
Alabama	19,510.64
Arizona	35,282.00
Arkansas	11,678.13
California	457,687.63
Colorado	32,108.12
Connecticut	13,384.36
Delaware	27,451.07
District of Columbia	2,865.02
Florida	89,473.71
Georgia	49,095.84
Idaho	4,382.49
Illinois	80,166.10
Indiana	53,555.36
Iowa	4,579.76
Kansas	2,914.31
Kentucky	36,591.75
Louisiana	9,217.03
Maine	1,270.53
Maryland	23,705.52
Massachusetts	28,634.43
Michigan	76,269.61
Minnesota	29,863.15
Mississippi	10,771.34
Missouri	22,205.15
Montana	5,589.35
Nebraska	7,464.93
Nevada	16,729.10
New Hampshire	7,292.52
Total	2,297,200.86

Ship Mode

Ship Mode	
First Class	Second Class
Same Day	Standard Class