

Sample Superstore Profit Report

- State
- ☐ Alabama
  - ☐ Arizona
  - ☐ Arkansas
  - ☐ California
  - ☐ Colorado
  - ☐ Connecticut
  - ☐ Delaware
  - ☐ District of Columbia
  - ☐ Florida
  - ☐ Georgia
  - ☐ Idaho
  - ☐ Illinois
  - ☐ Indiana
  - ☐ Iowa
  - ☐ Kansas
  - ☐ Kentucky
  - ☐ Louisiana
  - ☐ Maine
  - ☐ Maryland
  - ☐ Massachusetts
  - ☐ Michigan
  - ☐ Minnesota
  - ☐ Mississippi
  - ☐ Missouri
  - ☐ Montana
  - ☐ Nebraska
  - ☐ Nevada
  - ☐ New Hampshire
  - ☐ New Jersey
  - ☐ New Mexico
  - ☐ New York
  - ☐ North Carolina
  - ☐ North Dakota
  - ☐ Ohio
  - ☐ Oklahoma
  - ☐ Oregon
  - ☐ Pennsylvania
  - ☐ Rhode Island
  - ☐ South Carolina
  - ☐ South Dakota
  - ☐ Tennessee
  - ☐ Texas
  - ☐ Utah
  - ☐ Vermont
  - ☐ Virginia
  - ☐ Washington
  - ☐ West Virginia
  - ☐ Wisconsin
  - ☐ Wyoming

2.30M

Sales

286.40K

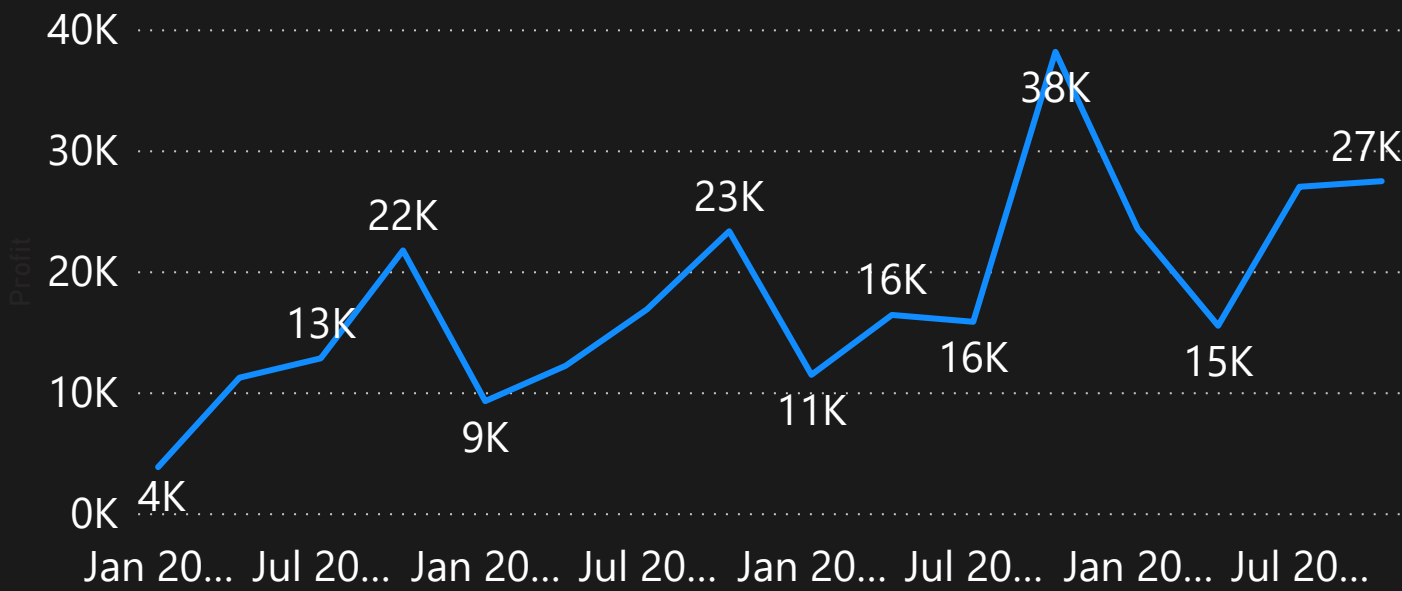
Profit

38K

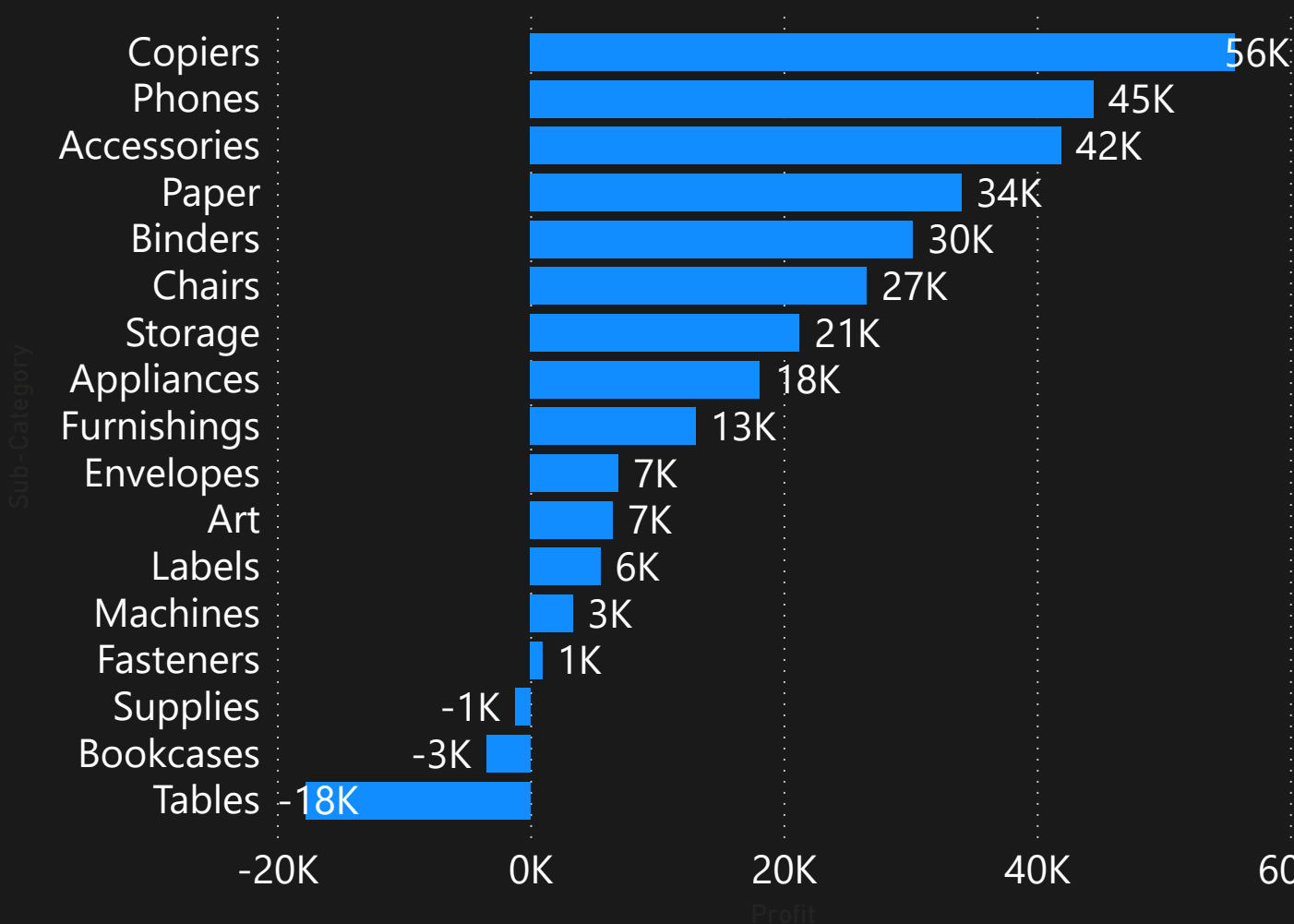
Quantity

| Sub-Category | Central    | East       | South      | West       | Total        |
|--------------|------------|------------|------------|------------|--------------|
| Accessories  | 33,956.08  | 45,033.37  | 27,276.75  | 61,114.12  | 167,380.32   |
| Appliances   | 23,582.03  | 34,188.47  | 19,525.33  | 30,236.34  | 107,532.16   |
| Art          | 5,765.34   | 7,485.76   | 4,655.62   | 9,212.07   | 27,118.79    |
| Binders      | 56,923.28  | 53,498.00  | 37,030.34  | 55,961.11  | 203,412.73   |
| Bookcases    | 24,157.18  | 43,819.33  | 10,899.36  | 36,004.12  | 114,880.00   |
| Chairs       | 85,230.65  | 96,260.68  | 45,176.45  | 101,781.33 | 328,449.10   |
| Copiers      | 37,259.57  | 53,219.46  | 9,299.76   | 49,749.24  | 149,528.03   |
| Envelopes    | 4,636.87   | 4,375.87   | 3,345.56   | 4,118.10   | 16,476.40    |
| Fasteners    | 778.03     | 819.72     | 503.32     | 923.22     | 3,024.28     |
| Furnishings  | 15,254.37  | 29,071.38  | 17,306.68  | 30,072.73  | 91,705.16    |
| Labels       | 2,451.47   | 2,602.93   | 2,353.18   | 5,078.73   | 12,486.31    |
| Machines     | 26,797.38  | 66,106.17  | 53,890.96  | 42,444.12  | 189,238.63   |
| Paper        | 17,491.90  | 20,172.60  | 14,150.98  | 26,663.72  | 78,479.21    |
| Total        | 501,239.89 | 678,781.24 | 391,721.91 | 725,457.82 | 2,297,200.86 |

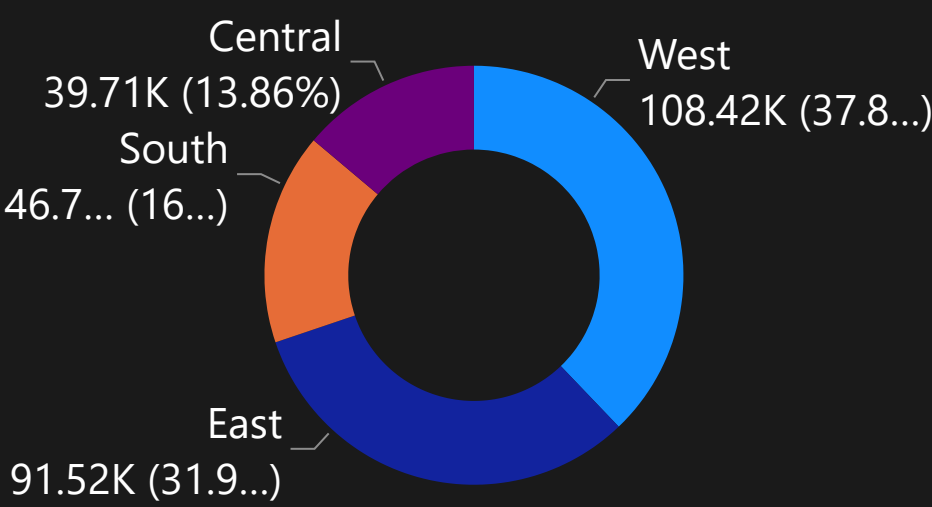
Profit by Year and Quarter



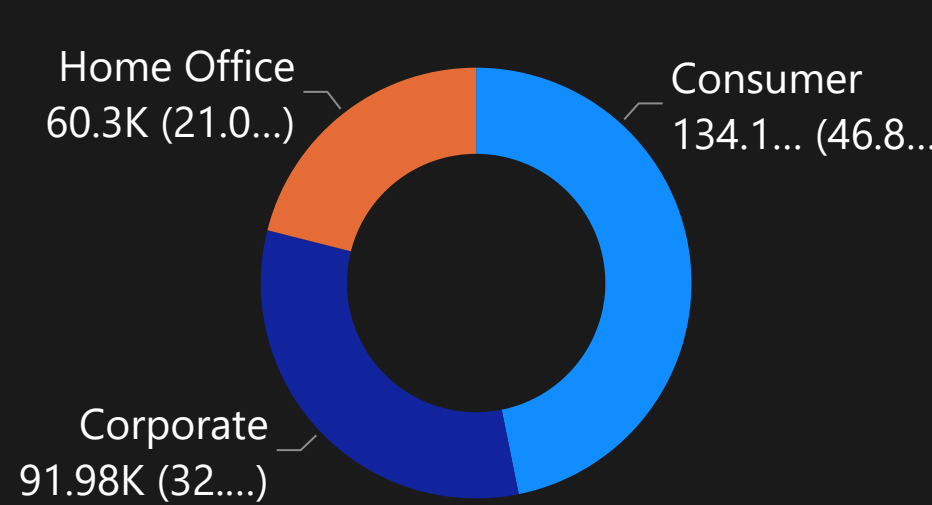
Profit by Sub-Category



Profit by Region



Profit by Segment



Profit by Category

