



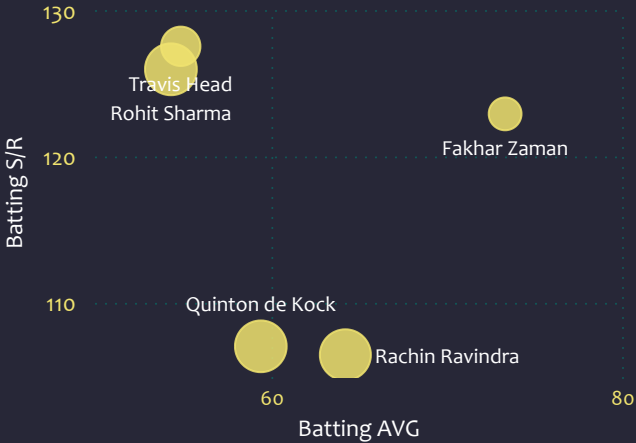
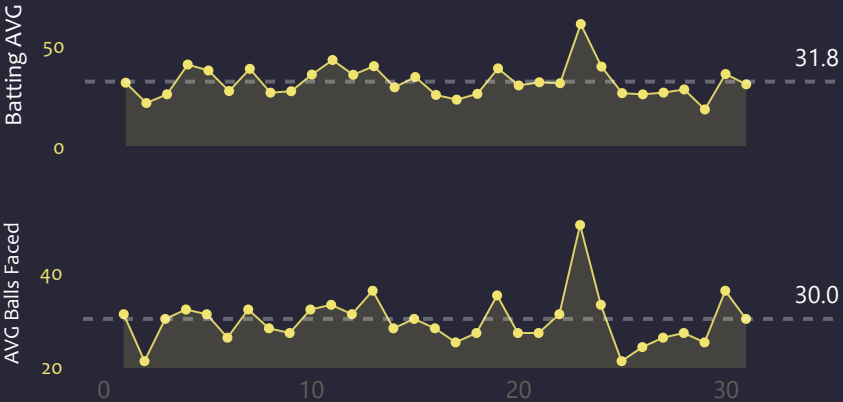
Openers

Group Stage

Knockouts

Select Player(s) by clicking on player's name to see their individual or combined strength

Name	Team	Batting Style	Batting Position	Innings Batted	Runs	Balls Faced	Batting AVG	Batting S/R	Boundary %
Rohit Sharma	India	Right hand Bat	1	11	597	474	54.27	125.95	75.4%
Quinton de Kock	South Africa	Left hand Bat	2	10	594	555	59.40	107.03	59.6%
Rachin Ravindra	New Zealand	Left hand Bat	3	10	578	543	64.22	106.45	55.7%
Travis Head	Australia	Left hand Bat	2	6	329	258	54.83	127.52	68.7%
Fakhar Zaman	Pakistan	Left hand Bat	2	4	220	179	73.33	122.91	74.5%





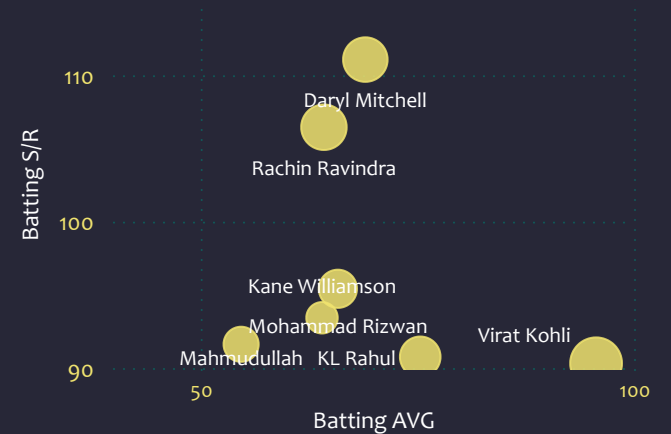
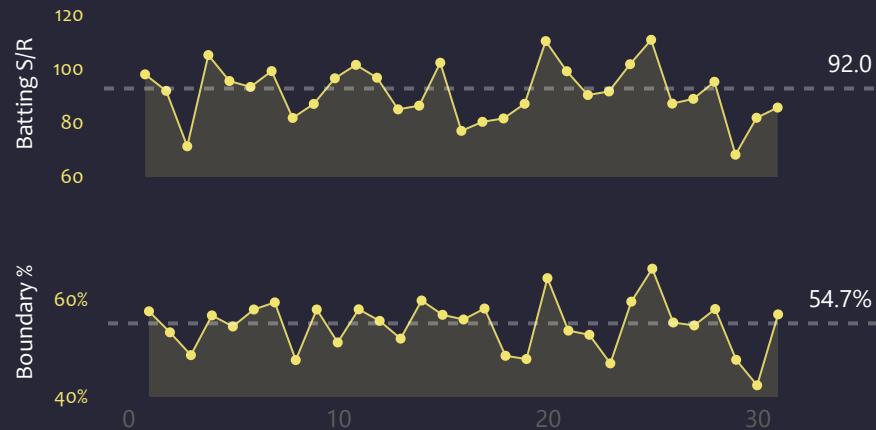
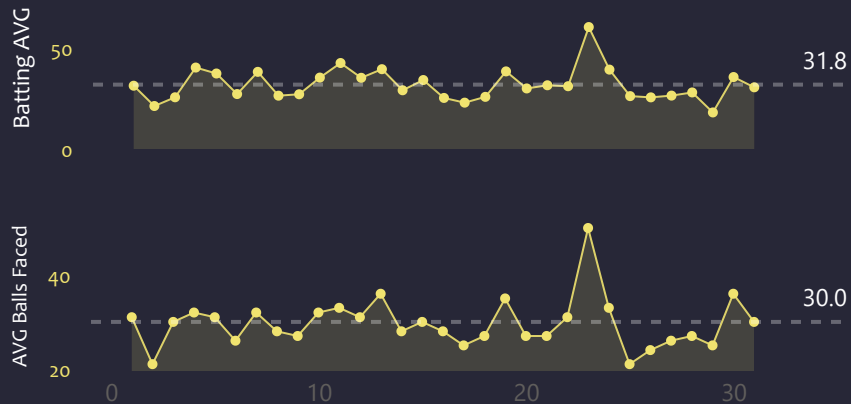
Anchors/Middle Order

Group Stage

Knockouts

Select Player(s) by clicking on player's name to see their individual or combined strength

Name	Team	Batting Style	Batting Position	Innings Batted	Runs	Balls Faced	Batting AVG	Batting S/R	Boundary %
Virat Kohli	India	Right hand Bat	3	11	765	847	95.63	90.32	42.6%
Rachin Ravindra	New Zealand	Left hand Bat	3	10	578	543	64.22	106.45	55.7%
Daryl Mitchell	New Zealand	Right hand Bat	4	9	552	497	69.00	111.07	58.7%
KL Rahul	India	Right hand Bat	5	10	452	498	75.33	90.76	45.6%
Mohammad Rizwan	Pakistan	Right hand Bat	4	8	395	414	65.83	95.41	46.1%





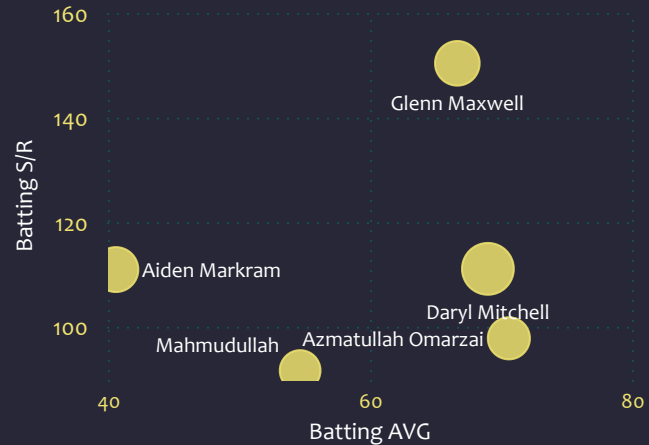
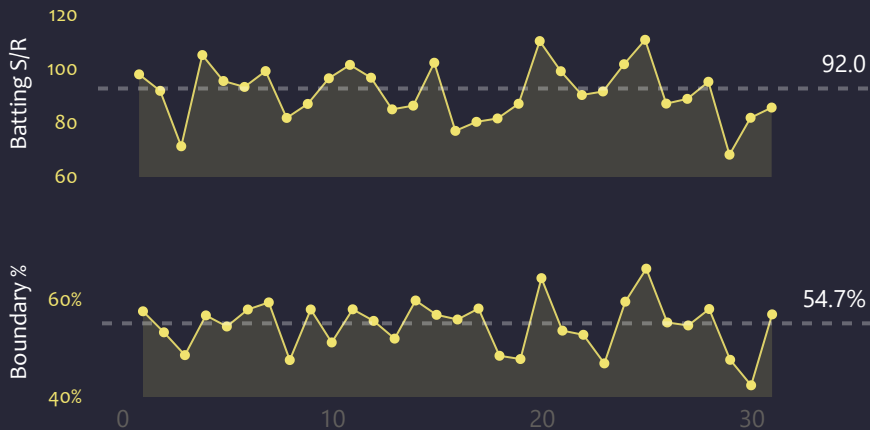
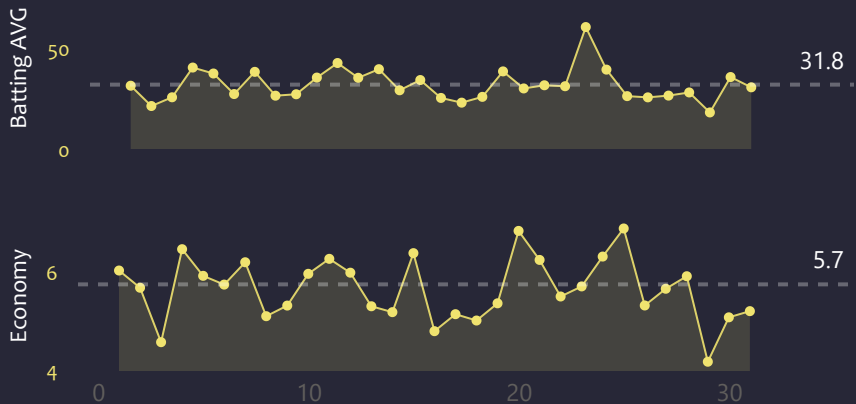
Finishers/Lower Order

Group Stage

Knockouts

Select Player(s) by clicking on player's name to see their individual or combined strength

Name	Team	Batting Style	Bowling_Style	Batting Position	Innings Batted	Runs	Batting AVG	Batting S/R	Boundary %	Innings Bowled	Wickets	Bowling AVG	Bowling S/R	Bowling Economy
Glenn Maxwell	Australia	Right hand Bat	Right arm Offbreak	6	9	400	66.67	150.38	73.0%	8	6	55.00	68.50	4.82
Daryl Mitchell	New Zealand	Right hand Bat	Right arm Medium	4	9	552	69.00	111.07	58.7%	2	0	Infinity	Infinity	8.00
Aiden Markram	South Africa	Right hand Bat	Right arm Offbreak	5	10	406	40.60	110.93	56.7%	4	1	85.00	111.00	4.59
Azmatullah Omarzai	Afghanistan	Right hand Bat	Right arm	6	8	353	70.60	97.78	51.6%	9	7	38.57	32.57	7.11





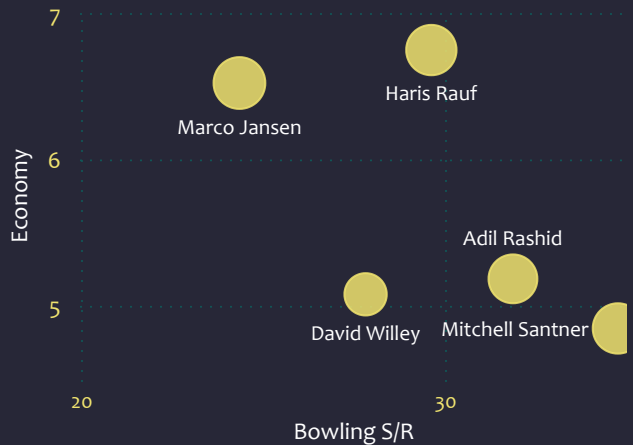
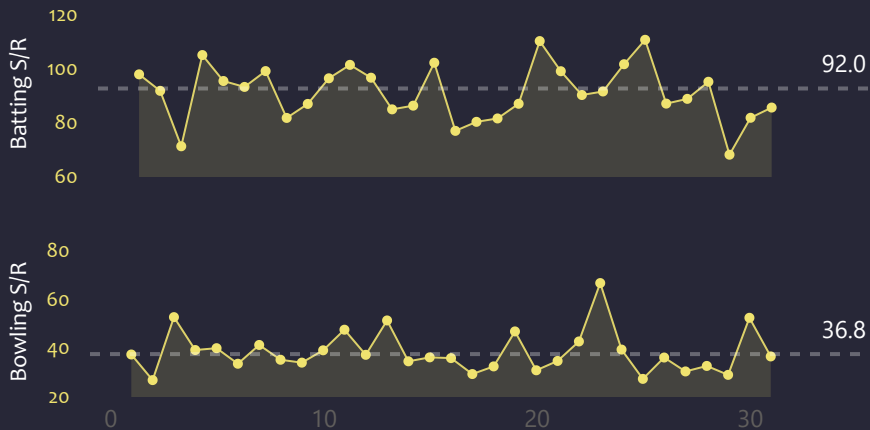
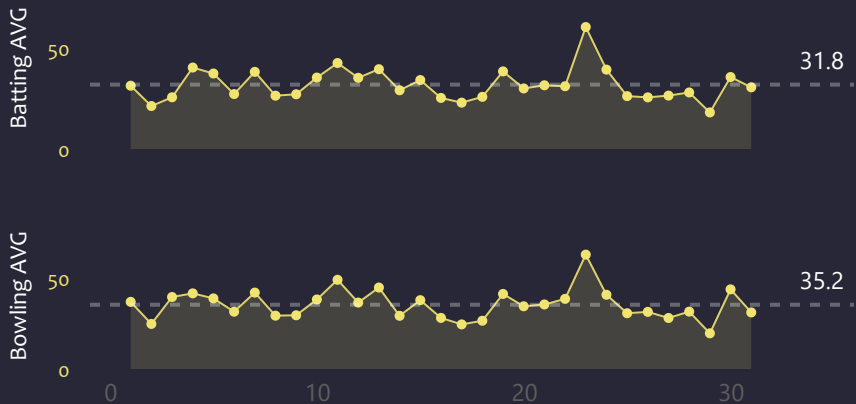
All Rounders

Group Stage

Knockouts

Select Player(s) by clicking on player's name to see their individual or combined strength

Name	Team	Batting Style	Bowling_Style	Batting Position	Innings Batted	Runs	Batting AVG	Batting S/R	Innings Bowled	Wickets	Bowling AVG	Bowling S/R	Bowling Economy	Dot Ball %
Marco Jansen	South Africa	Left hand Bat	Left arm Medium fast	7	8	157	31.40	110.56	9	17	26.47	24.35	6.52	62.6%
Haris Rauf	Pakistan	Right hand Bat	Right arm Fast	11	5	53	17.67	117.78	9	16	33.31	29.63	6.75	47.9%
Mitchell Santner	New Zealand	Left hand Bat	Slow Left arm Orthodox	8	7	103	25.75	127.16	10	16	28.06	34.75	4.85	49.6%
Adil Rashid	England	Right hand Bat	Legbreak	10	9	92	15.33	101.10	9	15	27.53	31.87	5.18	46.2%





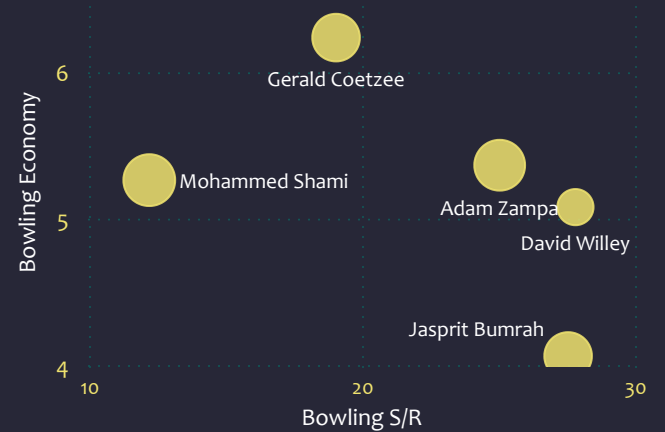
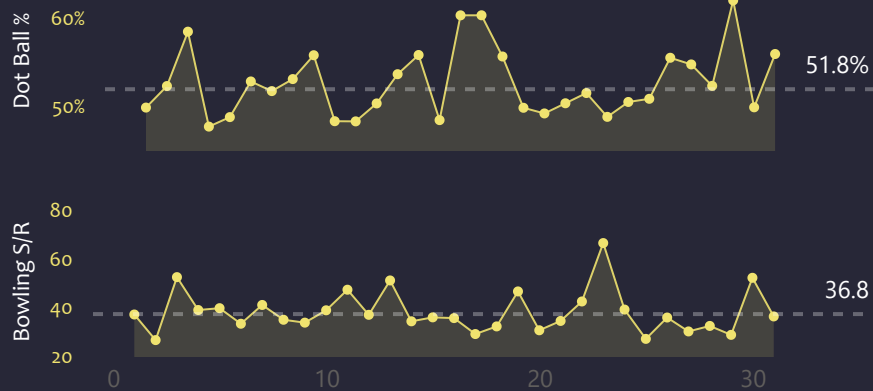
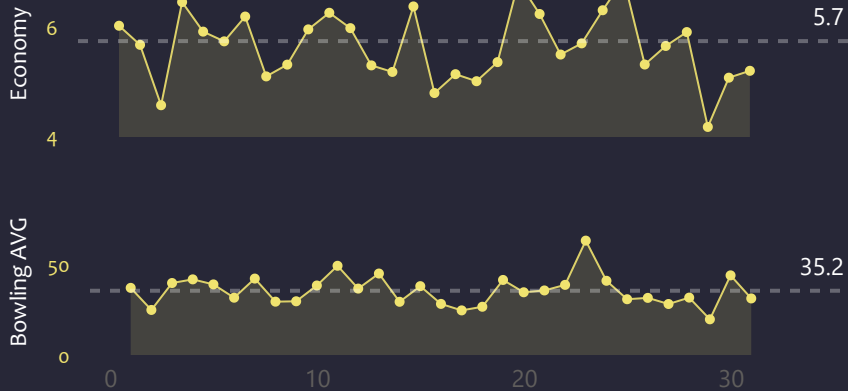
Specialist Bowlers

Group Stage

Knockouts

Select Player(s) by clicking on player's name to see their individual or combined strength

Name	Team	Bowling_Style	Innings Bowled	Wickets	Bowling AVG	Bowling S/R	Bowling Economy	Dot Balls Bowled	Dot Ball %
Mohammed Shami	India	Right arm Fast	7	24	10.71	12.21	5.26	183	62.5%
Adam Zampa	Australia	Legbreak Googly	11	23	22.39	25.04	5.36	261	45.3%
Gerald Coetzee	South Africa	Right arm Fast	8	20	19.80	19.05	6.24	214	56.2%
Jasprit Bumrah	India	Right arm Fast medium	11	20	18.65	27.55	4.06	372	67.5%
David Willey	England	Left arm Medium fast	6	11	23.55	27.82	5.08	185	60.5%





Select Your Final 11

-
- ☐

(Blank)
- ☐

Abdullah Shafiq...
- ☒

Adam Zampa
- ☐

Adil Rashid
- ☐

Agha Salman
- ☐

Aiden Markram
- ☐

Alex Carey
- ☐

Andile Phehluk...
- ☐

Angelo Mathews
- ☐

Aryan Dutt
- ☐

Azmatullah Om...
- ☐

Babar Azam
- ☐

Bas de Leede
- ☐

Ben Stokes
- ☐




Cameron Green
- ☐

Chamika Karuna...
- ☐

Charith Asalanka
- ☐

Chris Woakes
- ☐

Colin Ackermann

Player's Name	Image	Team Name	Batting Order	Batting Style	Playing Role	Bowling Style	Batting AVG	Batting S/R	Bowling AVG	Bowling S/R	Economy
Rohit Sharma		India	1	Right hand Bat	Top order Batter	Right arm Offbreak	54.27	125.95	7.00	5.00	8.40
Quinton de Kock		South Africa	2	Left hand Bat	Wicketkeeper Batter		59.40	107.03			
Virat Kohli		India	3	Right hand Bat	Top order Batter	Right arm Medium	95.63	90.32	15.00	21.00	4.29

Team Performance

54.60
Batting AVG

108.76
Batting S/R

40
AVG Balls

58.6%
Boundary %

24.79
Bowling AVG

28.58
Bowling S/R

5.20
Economy



Abdullah Shafique
Afghanistan

23K

Total Runs

31.79

Batting AVG

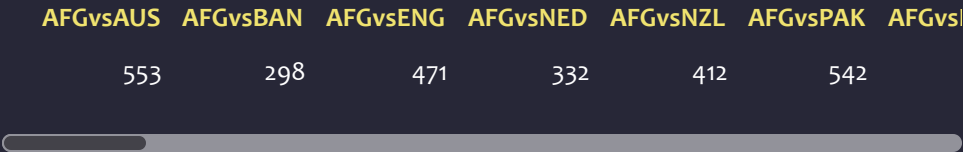
92.04

Batting S/R

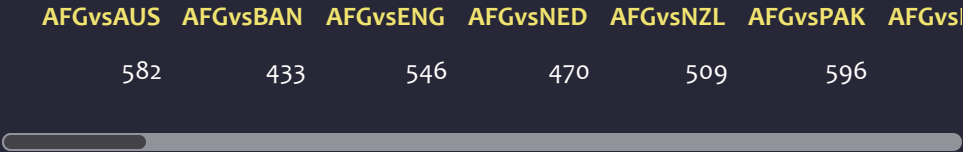
54.7%

Boundary %

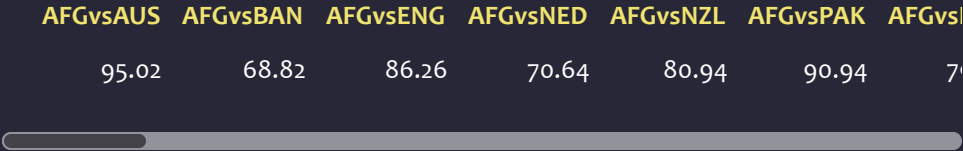
Runs
Scored



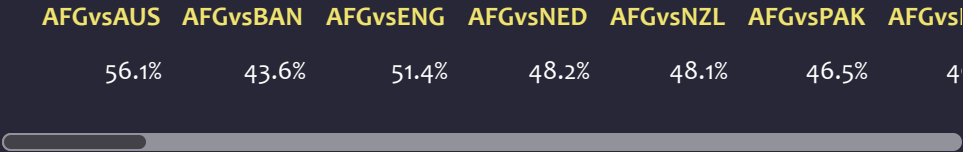
Balls
Faced



Strike
Rate



Boundary
%





Abdullah Shafique

Afghanistan

23K

Total Runs

31.79

Batting AVG

92.04

Batting S/R

54.7%

Boundary %

Runs
Scored

AFGvsAUS

553

AFGvsBAN

298

AFGvsENG

471

AFGvsNED

332

AFGvsNZL

412

AFGvsPAK

542

AFGvsI

Balls
Faced

AFGvsAUS

582

AFGvsBAN

433

AFGvsENG

546

AFGvsNED

470

AFGvsNZL

509

AFGvsPAK

596

AFGvsI

Strike
Rate

AFGvsAUS

95.02

AFGvsBAN

68.82

AFGvsENG

86.26

AFGvsNED

70.64

AFGvsNZL

80.94

AFGvsPAK

90.94

AFGvsI

71.43

Boundary
%

AFGvsAUS

56.1%

AFGvsBAN

43.6%

AFGvsENG

51.4%

AFGvsNED

48.2%

AFGvsNZL

48.1%

AFGvsPAK

46.5%

AFGvsI

41.9%



Abdullah Shafique
Afghanistan

31.79
Batting AVG


92.04
Batting S/R

54.7%
Boundary %

5.74
Economy

Runs
Scored

AFGvsAUS	AFGvsBAN	AFGvsENG	AFGvsNED	AFGvsNZL	AFGvsPAK	AFGvsI
553	298	471	332	412	542	




Balls
Faced

AFGvsAUS	AFGvsBAN	AFGvsENG	AFGvsNED	AFGvsNZL	AFGvsPAK	AFGvsI
582	433	546	470	509	596	




Strike
Rate

AFGvsAUS	AFGvsBAN	AFGvsENG	AFGvsNED	AFGvsNZL	AFGvsPAK	AFGvsI
95.02	68.82	86.26	70.64	80.94	90.94	71.43



Economy

AFGvsAUS	AFGvsBAN	AFGvsENG	AFGvsNED	AFGvsNZL	AFGvsPAK	AFGvsI
5.93	4.32	5.47	4.55	5.00	5.70	5.74





Abdullah Shafique

Afghanistan

31.79
Batting AVG


92.04
Batting S/R

35.21
Bowling AVG

5.74
Economy

Runs
Scored

AFGvsAUS	AFGvsBAN	AFGvsENG	AFGvsNED	AFGvsNZL	AFGvsPAK	AFGvsI
553	298	471	332	412	542	




Strike
Rate

AFGvsAUS	AFGvsBAN	AFGvsENG	AFGvsNED	AFGvsNZL	AFGvsPAK	AFGvsI
95.02	68.82	86.26	70.64	80.94	90.94	71.43




Wickets
Taken

AFGvsAUS	AFGvsBAN	AFGvsENG	AFGvsNED	AFGvsNZL	AFGvsPAK	AFGvsI
11	13	18	9	16	9	



Economy

AFGvsAUS	AFGvsBAN	AFGvsENG	AFGvsNED	AFGvsNZL	AFGvsPAK	AFGvsI
5.93	4.32	5.47	4.55	5.00	5.70	5.74





Abdullah Shafique
Afghanistan

690 Wickets 35.21 Bowling AVG 36.81 Bowling S/R 5.74 Economy

Wickets
Taken

AFGvsAUS	AFGvsBAN	AFGvsENG	AFGvsNED	AFGvsNZL	AFGvsPAK	AFGvsI
11	13	18	9	16	9	

Economy

AFGvsAUS	AFGvsBAN	AFGvsENG	AFGvsNED	AFGvsNZL	AFGvsPAK	AFGvsI
5.93	4.32	5.47	4.55	5.00	5.70	

Dot Ball %

AFGvsAUS	AFGvsBAN	AFGvsENG	AFGvsNED	AFGvsNZL	AFGvsPAK	AFGvsI
52.2%	58.8%	52.4%	58.3%	55.5%	48.7%	5

Bowling
S/R

AFGvsAUS	AFGvsBAN	AFGvsENG	AFGvsNED	AFGvsNZL	AFGvsPAK	AFGvsI
52.82	33.23	30.11	52.00	31.75	66.00	4