

Report - Job 125284

Ecommerce 2019 Sales Insights - 2019_Ecomm_Sales_Data_Trifacta

Execution summary

Job Status
Completed

Job Type
Manual

Start time
Wed, Feb 12, 2020 4:37 AM -05:00

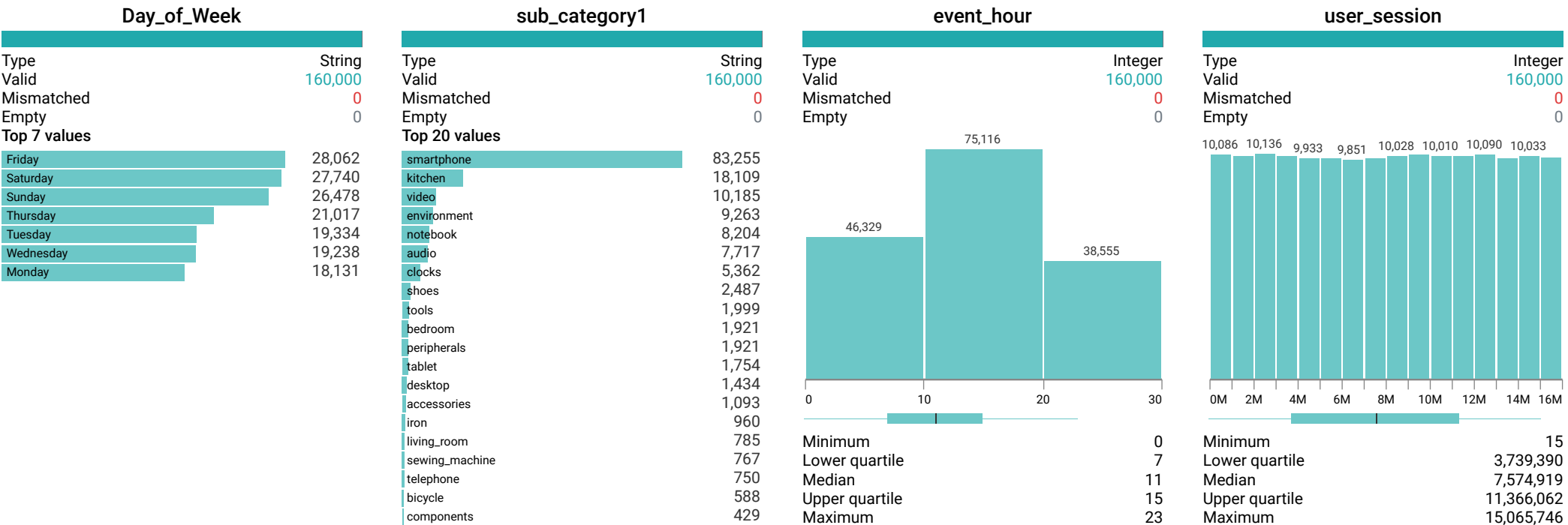
End time
Wed, Feb 12, 2020 4:41 AM -05:00

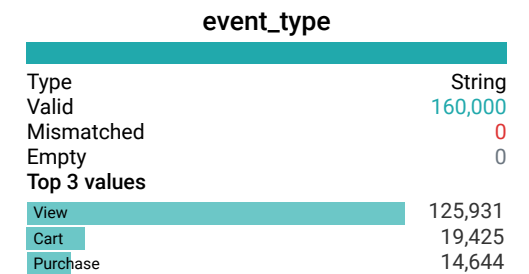
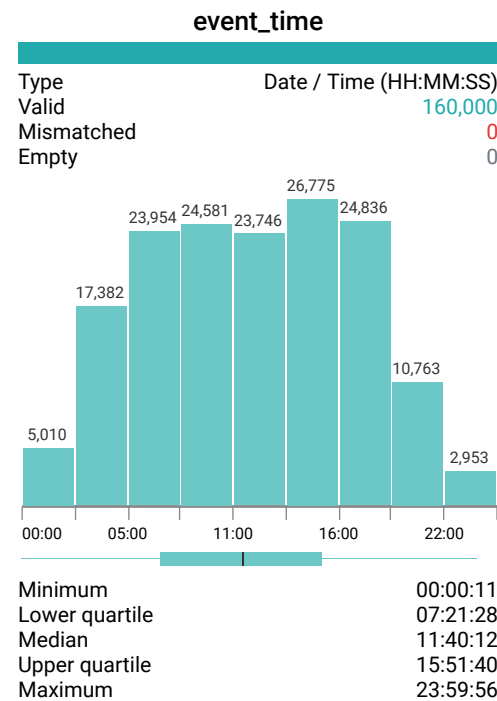
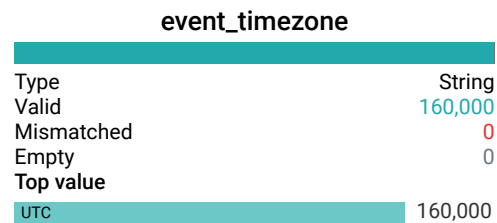
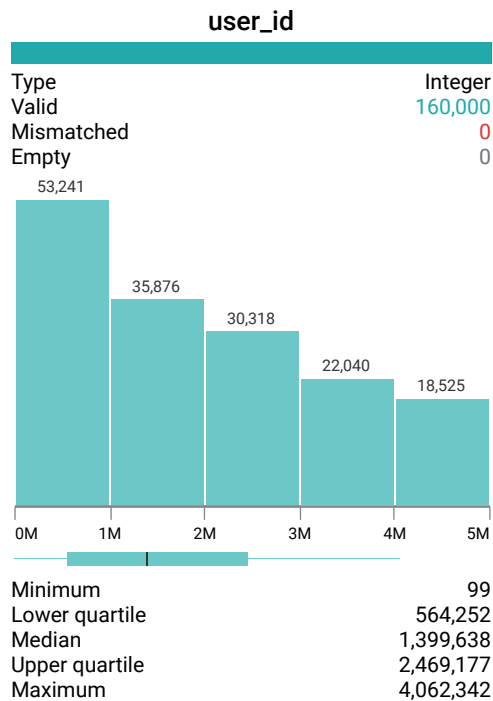
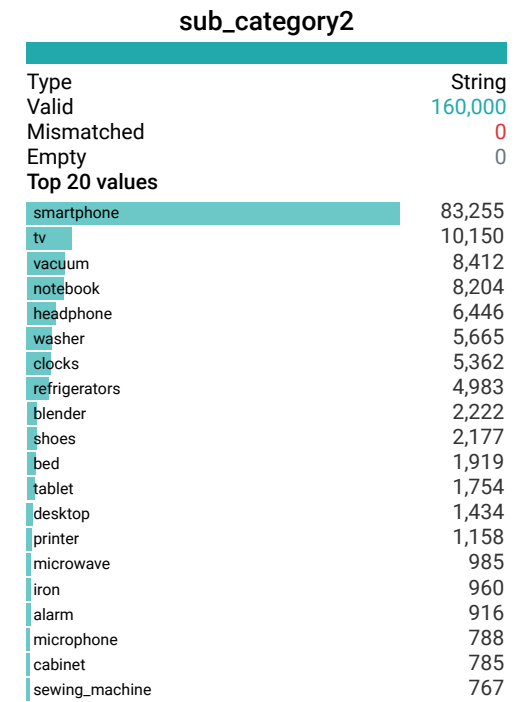
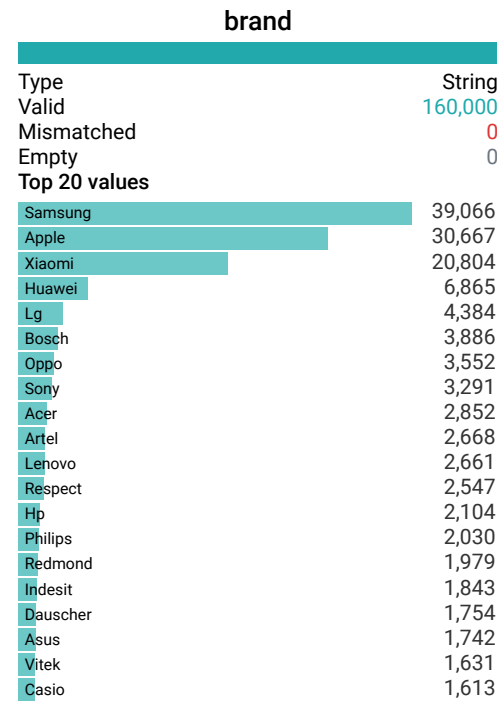
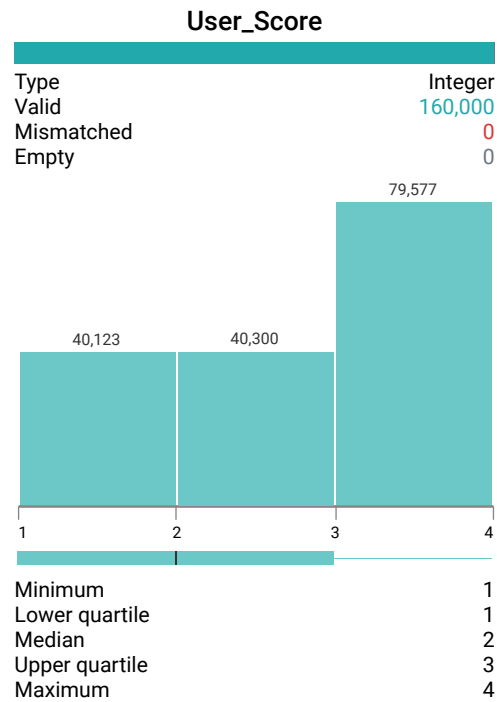
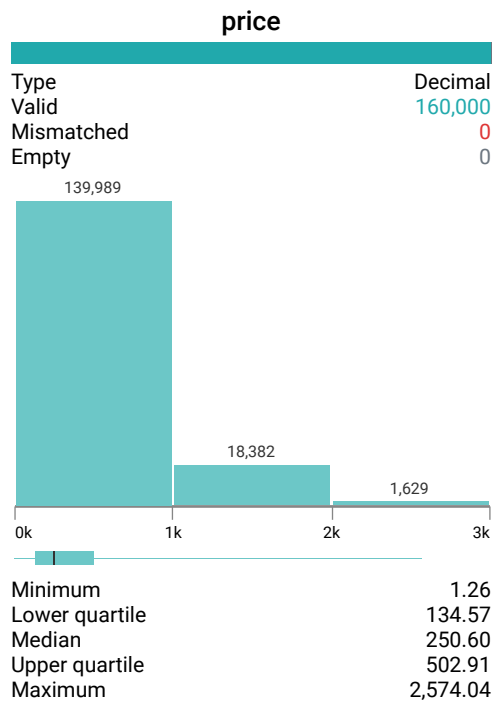
Duration
4 min

All Data

17 columns 160,000 rows 5 data types

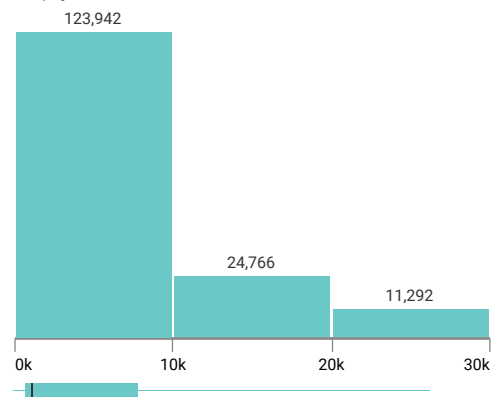
100% valid values 0% mismatching values 0% missing values





product_id

Type	Integer
Valid	160,000
Mismatched	0
Empty	0



Minimum	1
Lower quartile	707
Median	1,105
Upper quartile	7,838
Maximum	26,295

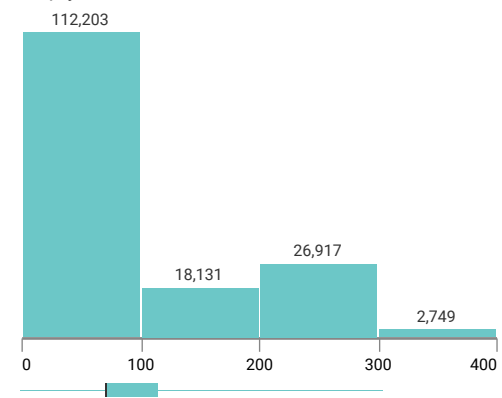
category

Type	String
Valid	160,000
Mismatched	0
Empty	0

Top 12 values	
Electronics	109,175
Appliances	29,333
Computers	11,988
Furniture	2,846
Apparel	2,487
Construction	1,999
Auto	1,093
Sport	593
Accessories	261
Kids	160
Stationery	35
Country_yard	30

category_id

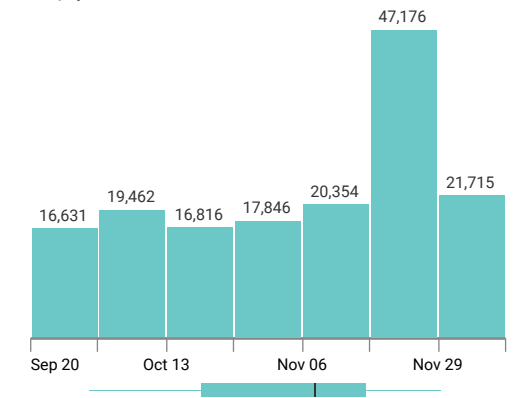
Type	Integer
Valid	160,000
Mismatched	0
Empty	0



Minimum	0
Lower quartile	71
Median	71
Upper quartile	115
Maximum	305

event_date

Type	Date / Time (yyyy*mm*dd)
Valid	160,000
Mismatched	0
Empty	0



Minimum	Oct 1 2019
Lower quartile	Oct 20 2019
Median	Nov 8 2019
Upper quartile	Nov 17 2019
Maximum	Nov 30 2019

State

Type	State
Valid	160,000
Mismatched	0
Empty	0

Top 20 values	
GA	3,269
WY	3,255
IN	3,248
NH	3,237
MA	3,231
MS	3,220
ID	3,212
LA	3,206
UT	3,206
FL	3,204
MN	3,204
CT	3,200
NC	3,196
AL	3,192
WV	3,191
NV	3,190
NY	3,188
TN	3,186
MD	3,183
KY	3,171