

# Internet Usage

Month Name

All

Screen Time

22.83K

Productive Time

11.25K

Leisure Time

11.59K

Total Population

2800

Avg age of Population

38.40

Internet Type

WIFI

Mobile Data

Device Type

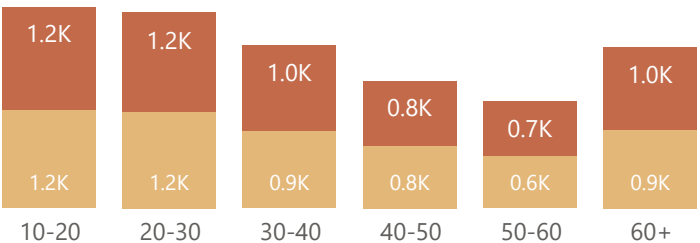
Tablet

Mobile

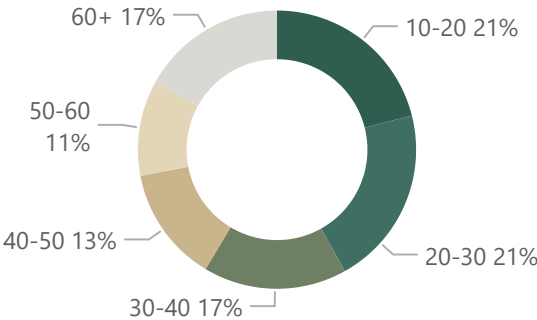
Laptop

Leisure Time By Age Group

Sum of entertainment\_hours Sum of social\_media\_hours

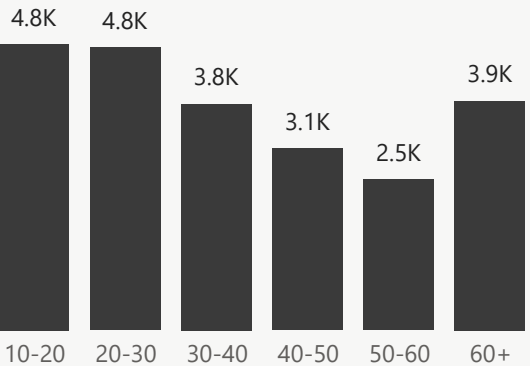


Age Group

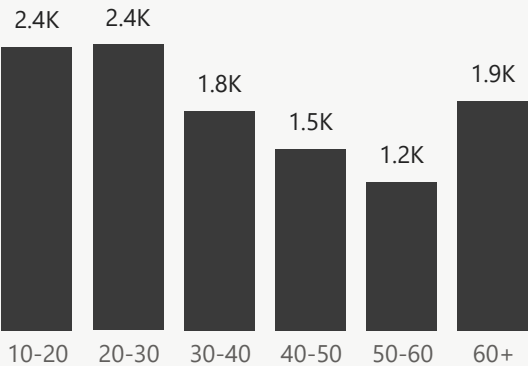


age_group	media	ent	prod	TCT
10-20	1245.80	1200.10	2364.70	4,810.60
20-30	1201.50	1168.30	2385.20	4,755.00
30-40	1036.20	943.10	1831.10	3,810.40
40-50	786.50	760.00	1512.60	3,059.10
50-60	656.30	642.60	1237.90	2,536.80
60+	1001.70	947.30	1913.60	3,862.60
Total	5928.00	5661.40	11245.10	22,834.50

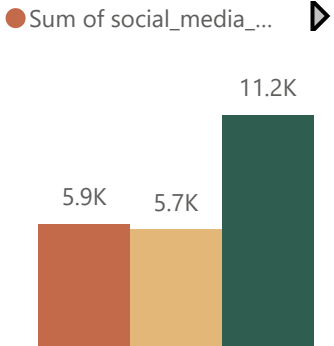
Screen Time By Age Group



Screen Time By Age Group



Work type Comparison



Monthwise Screen Time

