

Tab 1

Average Revenue

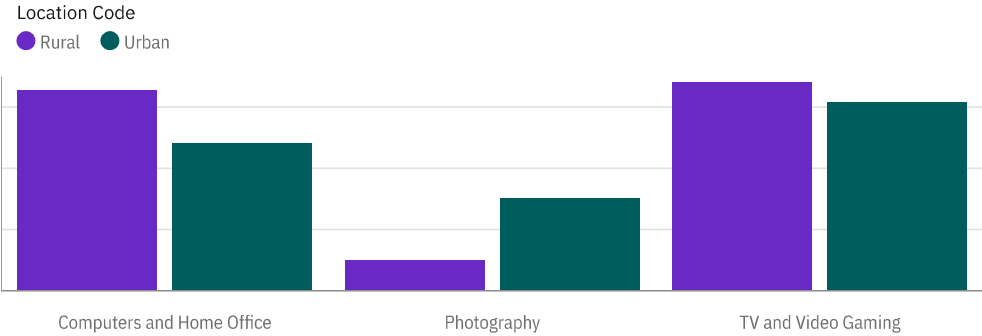


1 Average Margin

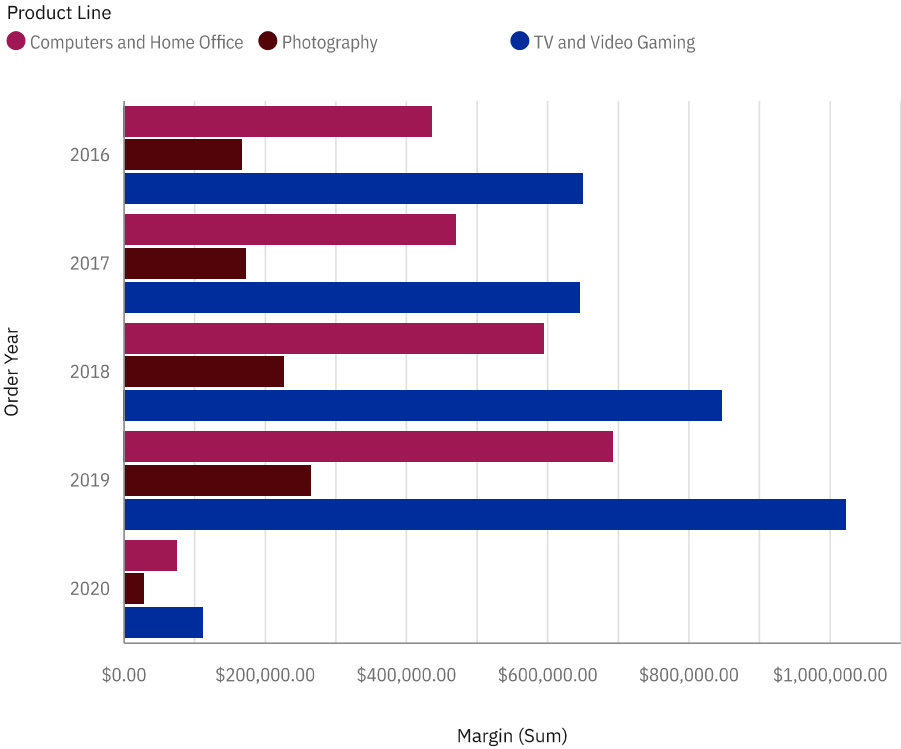
\$93.29
Margin

2

Revenue by Product Line colored by Location Code

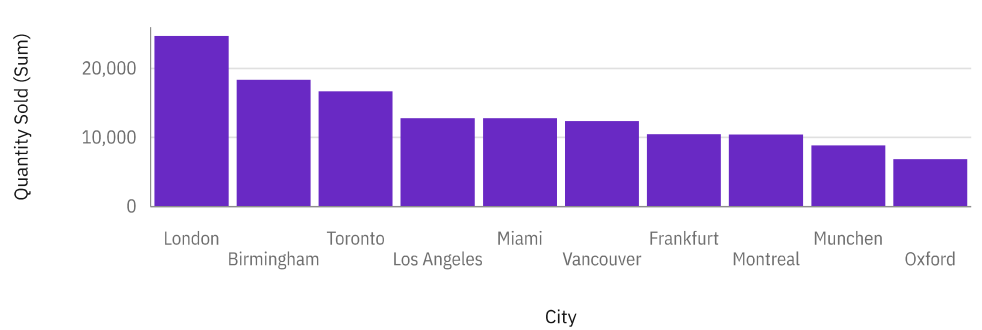


3 Margin by Order Year colored by Product Line



4

Top 10 Quantity Sold by City



5

Filter(s) applied to the visualization(s):

Widget 1

Product Line Includes: Computers and Home Office, Photography, TV and Video Gaming

Widget 2

Product Line Includes: Computers and Home Office, Photography, TV and Video Gaming

Widget 3

Location Code Excludes: Suburban

Product Line Includes: Computers and Home Office, Photography, TV and Video Gaming

Widget 4

Product Line Includes: Computers and Home Office, Photography, TV and Video Gaming

Widget 5

Product Line Includes: Computers and Home Office, Photography, TV and Video Gaming
Quantity Sold Top 10