

# Credit Card Transaction Report

Average of Client\_Num by Qtr

Q4

Q3

Q2

Q1

Week\_Start\_Date

All

Revenue

57M

Transaction Amt

46M

Interest

8M

Transaction Count

667K

F

M

Gold

Silver

Blue

Platinum

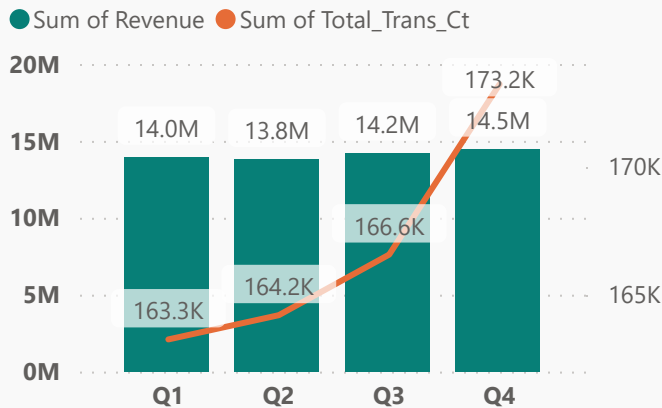
Low

Medium

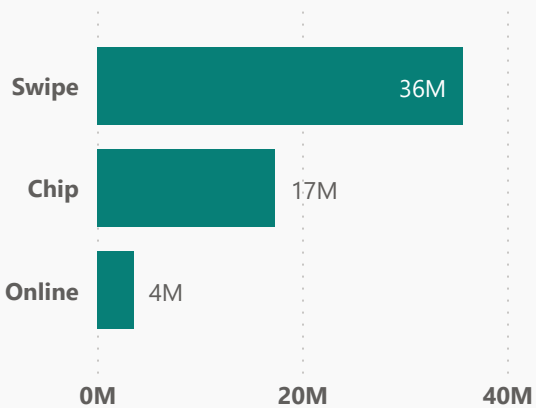
High

Card_Category	Sum of Revenue	Sum of Total_Trans_Amt	Sum of Interest_Earned
Blue	47188612	37840749	6614173
Silver	5659109	4647596	821923
Gold	2533682	2091362	384755
Platinum	1135608	953314	161629
<b>Total</b>	<b>56517011</b>	<b>45533021</b>	<b>7982480</b>

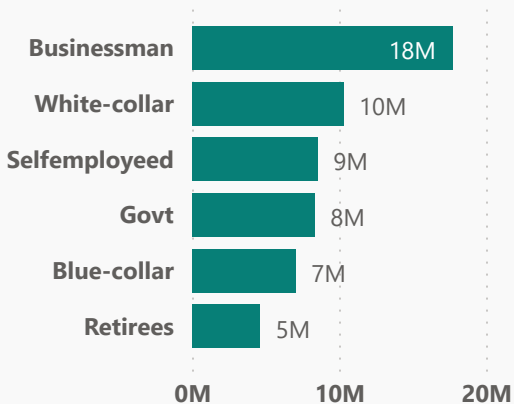
Qtr Revenue and Total Trans Count



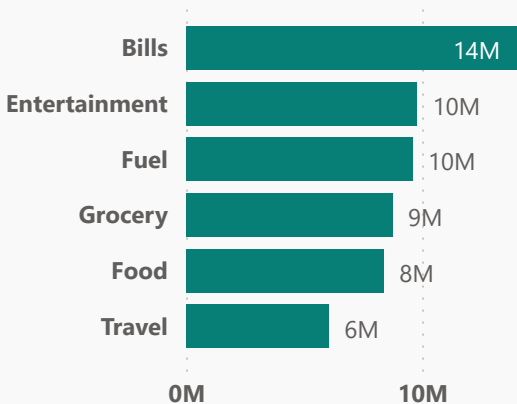
Sum of Revenue by Card\_Category



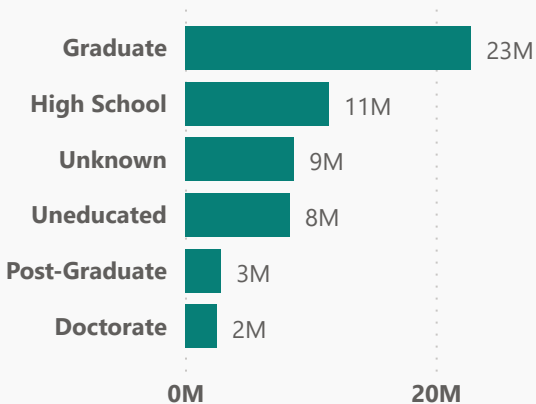
Sum of Revenue by customer job



Sum of Revenue by Expenditure type



Sum of Revenue by Education level



Sum of Revenue by Card\_Category

