

THE PATH TO PROSPERITY

A COMPREHENSIVE ANALYSIS OF FINANCIAL INDEPENDENCE BASED ON DATA TAKEN FROM REDDIT

To accomplish this project, we completed all the activities listed below,

Data collection

- **We Collected Dataset from REDDIT**

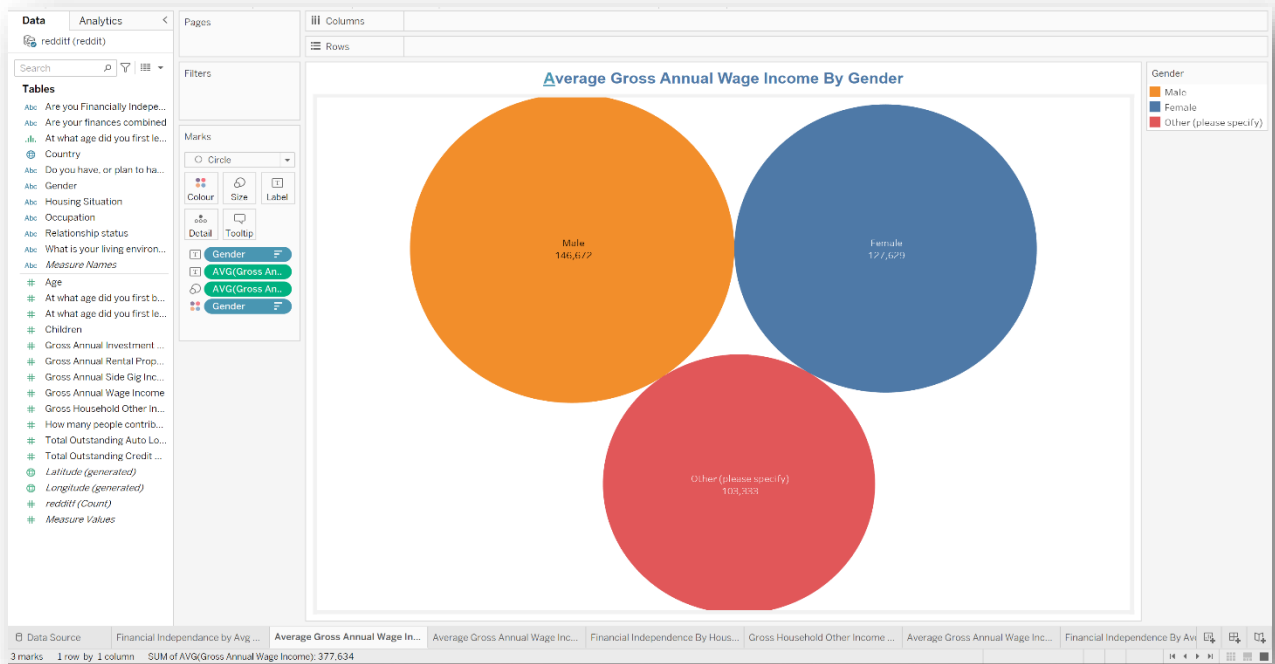
Database/Spread sheet Connection

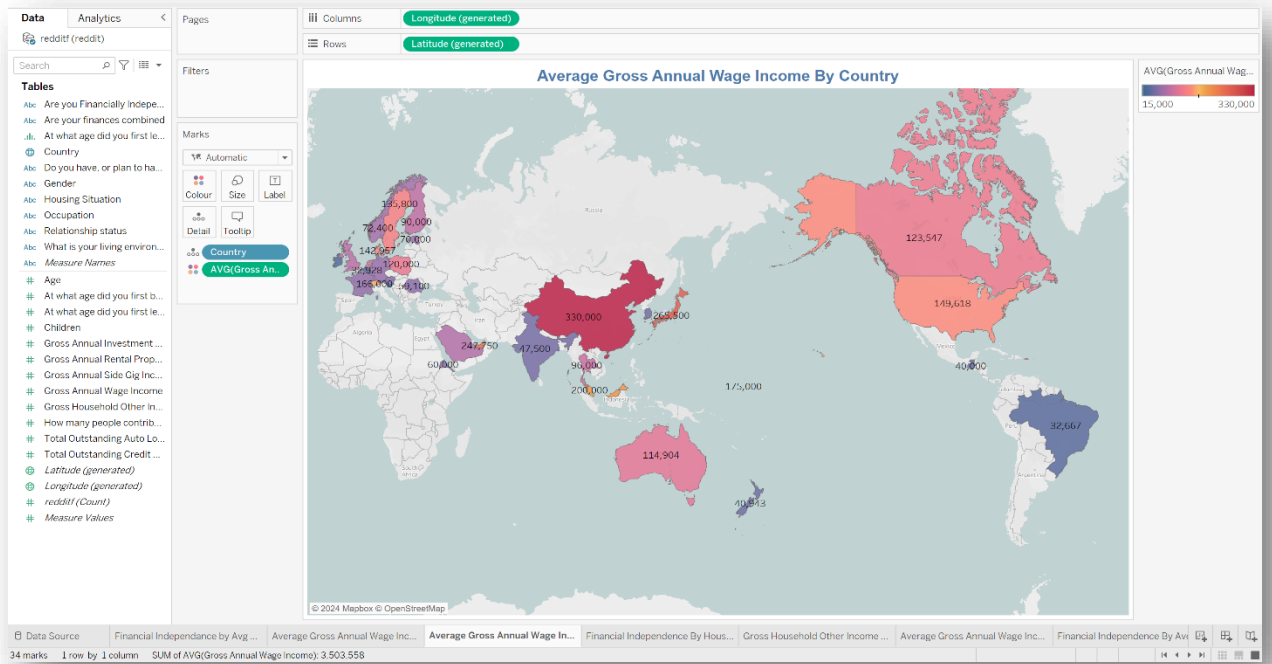
- **We stored collected dataset into the MySQL Workbench 8.0 CE**
- **We connected the tableau desktop with MySQL Workbench under connectors**

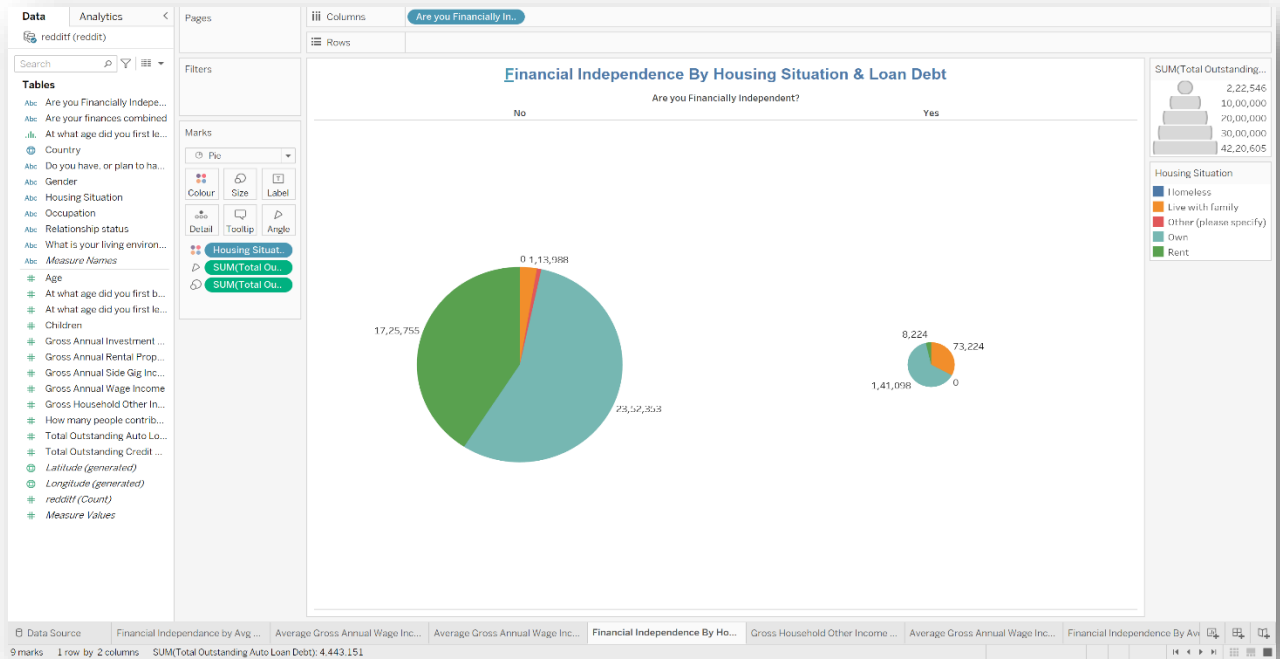
Visualizing and analysing data

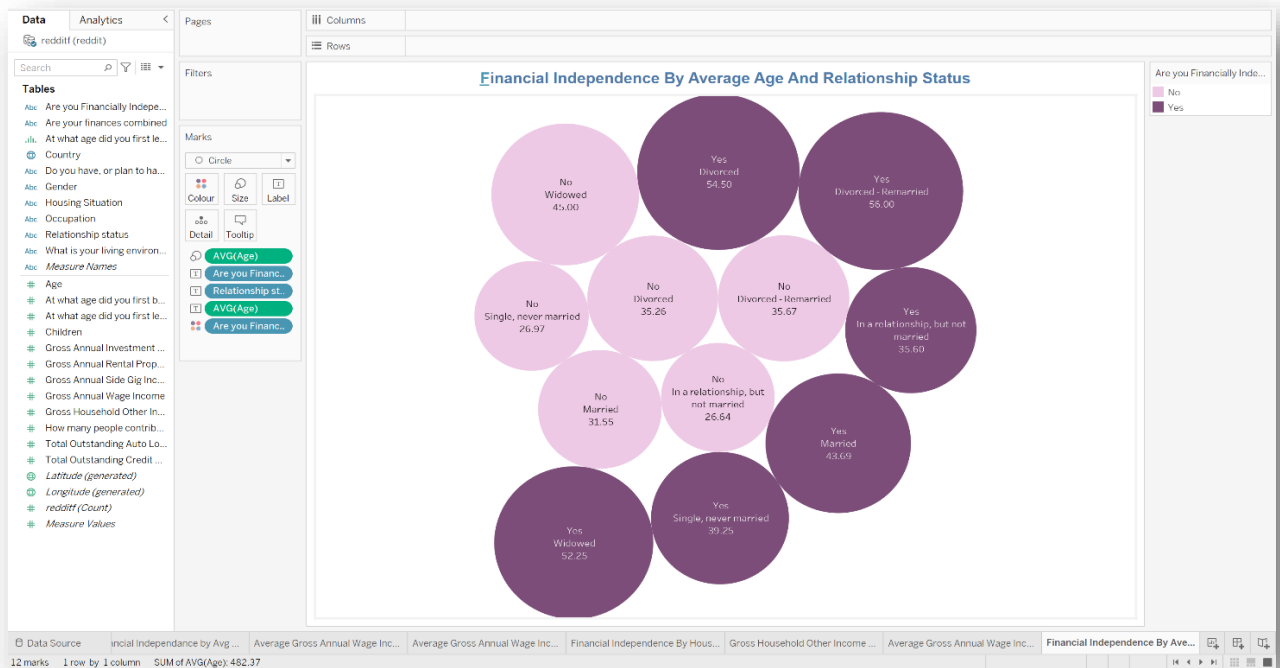
- **We understood the Data and the Business Questions**
- **Based on the Business questions we created the visualizations.**

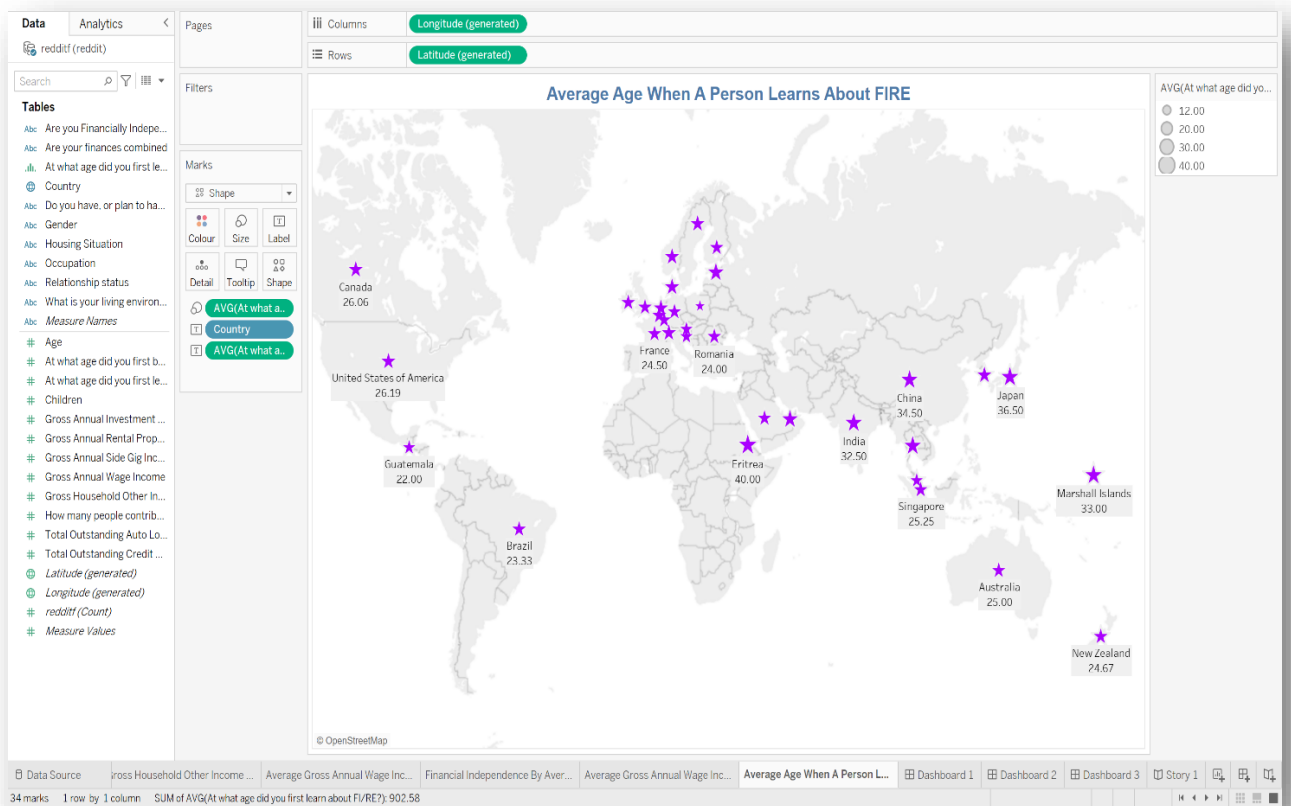
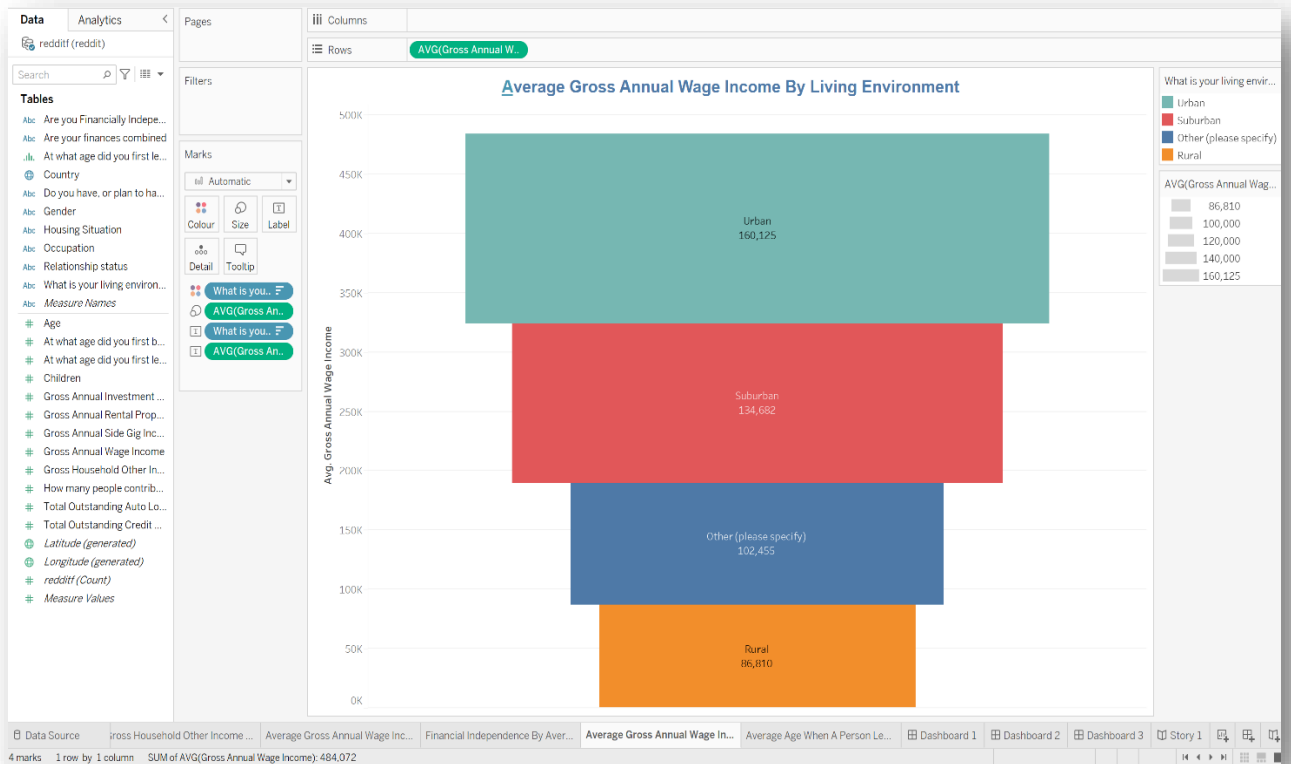
Visualizations









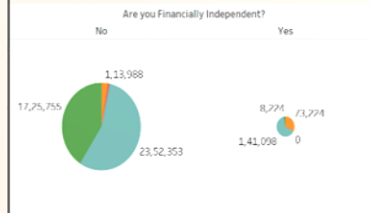


➤ **We developed dashboards by using visualizations**

Dashboards

FI By Different Categories

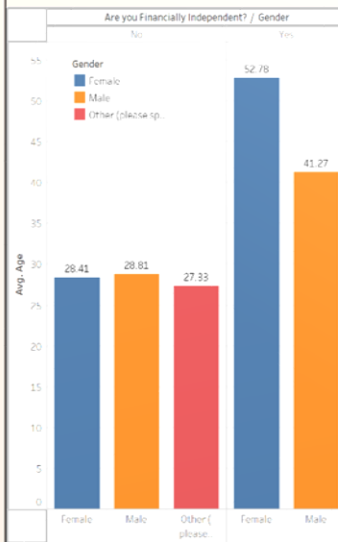
Financial Independence By Housing Situation & Loan Debt



Financial Independence By Average Age And Relationship Status



Financial Independence by Avg Age and Gender



Avg Gross Annual Wage Income By Diff. Categories

Average Gross Annual Wage Income By Country

Avg. Gross Annual Wage Income by Country:

Country	Avg. Gross Annual Wage Income
USA	175,347
Canada	149,618
UK	135,083
Germany	126,978
France	109,000
Spain	104,600
Italy	95,900
China	200,000
India	114,904
Japan	49,345
Australia	175,000
Brazil	40,800

© 2024 Mapbox © OpenStreetMap

Average Gross Annual Wage Income By Living Environment

Avg. Gross Annual Wage Income by Living Environment:

Environment	Avg. Gross Annual Wage Income
Urban	160,175
Suburban	135,662
Rural (rural population)	102,455
Rural	96,810

Average Gross Annual Wage Income By Gender

Avg. Gross Annual Wage Income by Gender:

Gender	Avg. Gross Annual Wage Income
Male	146,672
Female	121,629
Other (please specify)	100,448

Average Gross Annual Wage Income By Occupation

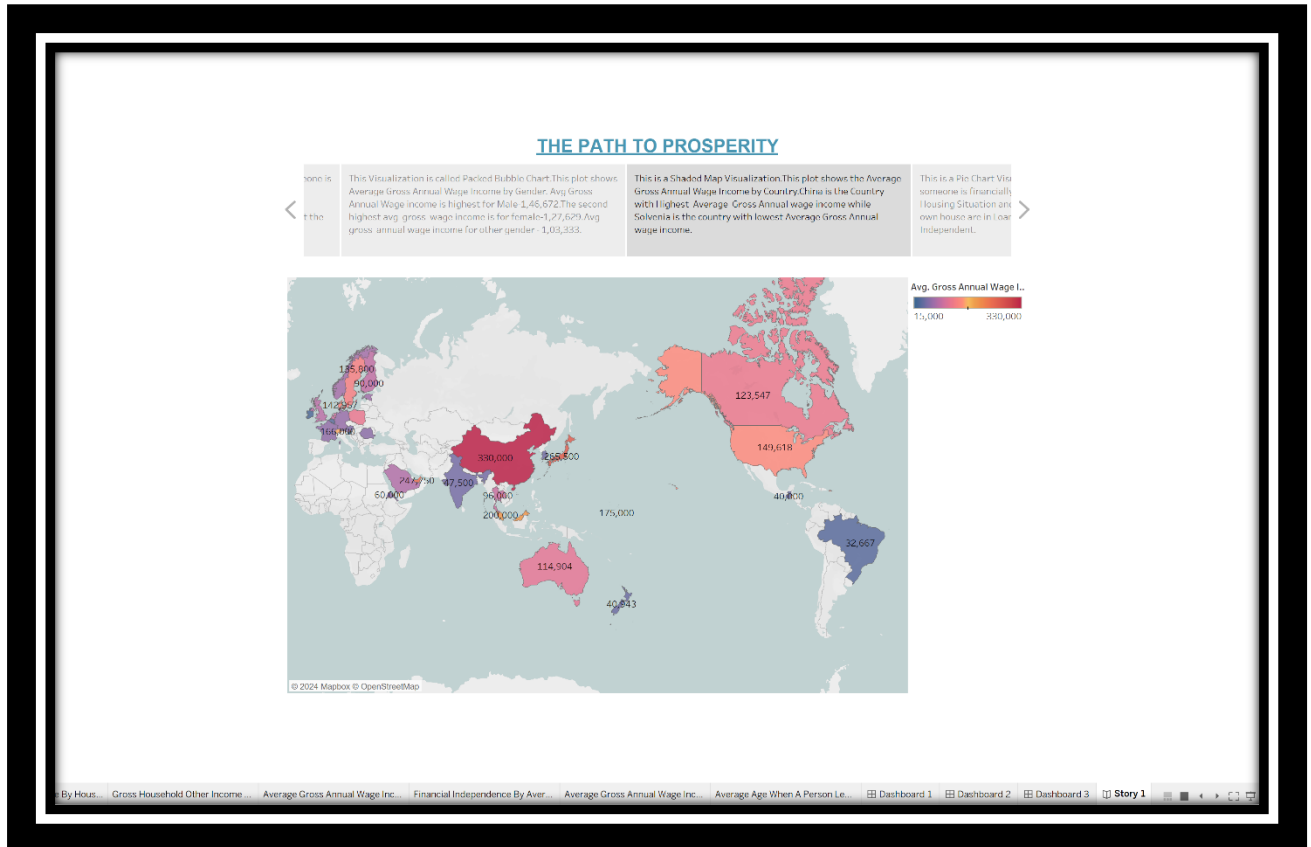
Avg. Gross Annual Wage Income by Occupation:

Occupation	Avg. Gross Annual Wage Income
Personal Care and Serv.	~100K
Community and Social Serv.	~120K
Food and Beverage	~140K
Building and Grounds	~160K
Health Care Support Oc.	~180K
Education and Arts	~200K
Health Care Support Oc.	~220K
Health Care Support Oc.	~240K
Health Care Support Oc.	~260K
Health Care Support Oc.	~280K
Health Care Support Oc.	~300K
Health Care Support Oc.	~320K
Health Care Support Oc.	~340K
Health Care Support Oc.	~360K
Health Care Support Oc.	~380K
Health Care Support Oc.	~400K
Health Care Support Oc.	~420K
Health Care Support Oc.	~440K
Health Care Support Oc.	~460K
Health Care Support Oc.	~480K
Health Care Support Oc.	~500K



➤ We created the Story board by using Visualizations.

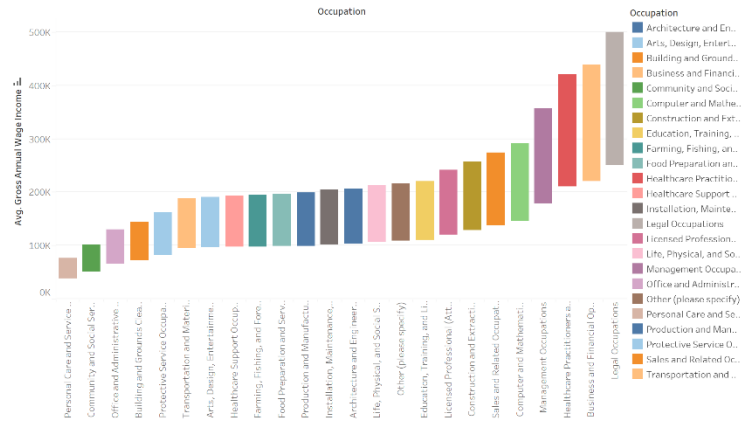
Story board



THE PATH TO PROSPERITY

This Visualization is called Customized waterfall Chart. This plot shows the Average Gross Annual Wage Income by Occupation. We've used Avg Gross Annual Wage Income in rows and occupation in columns. The Highest Avg Gross Annual Wage Income is for people who have legal occupations and lowest for personal care and service occupations.

This Visualization is called Packed Bubble chart. This plot shows Financial Independence By Average Age and Relationship Status. Most of the Divorced Remarried people are financially independent at the average age of 56.

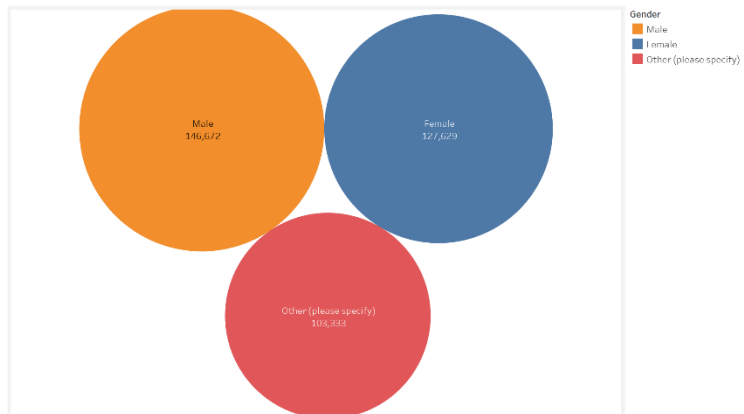


THE PATH TO PROSPERITY

This Visualization is called Packed Bubble Chart. This plot shows Average Gross Annual Wage Income by Gender. Avg Gross Annual Wage Income is highest for Male 1,46,672. The second highest avg gross wage income is for female 1,27,629. Avg gross annual wage income for other gender - 1,03,333.

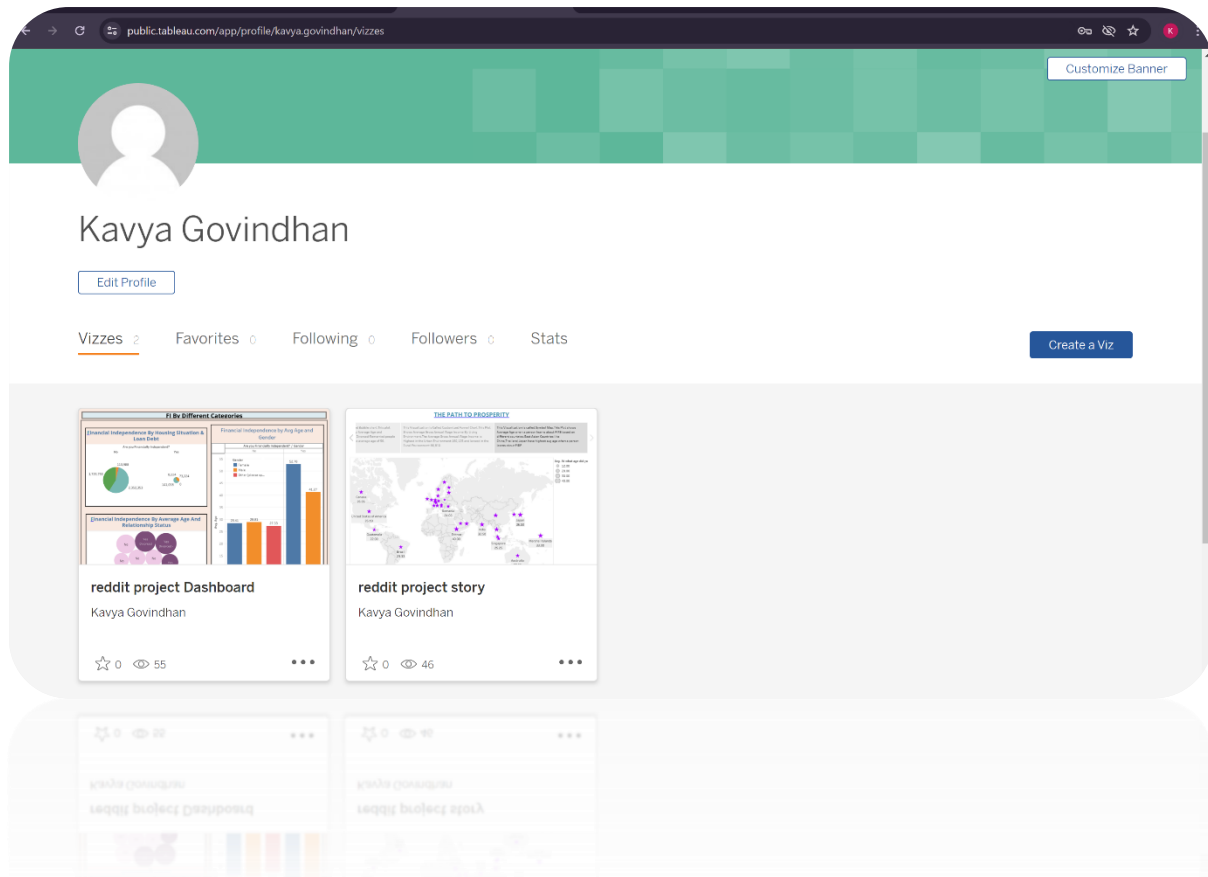
This is a Shaded Map Visualization. This plot shows the Average Gross Annual Wage Income by Country. China is the Country with Highest Average Gross Annual Wage Income while Slovenia is the country with lowest Average Gross Annual wage income.

This is a Pie Chart Visualization. This plot shows someone is financially independent. Situation one's own house are in low independent.



Publishing to the Tableau public

- We published our developed Visualizations, Dashboard and Story in Tableau public Account.



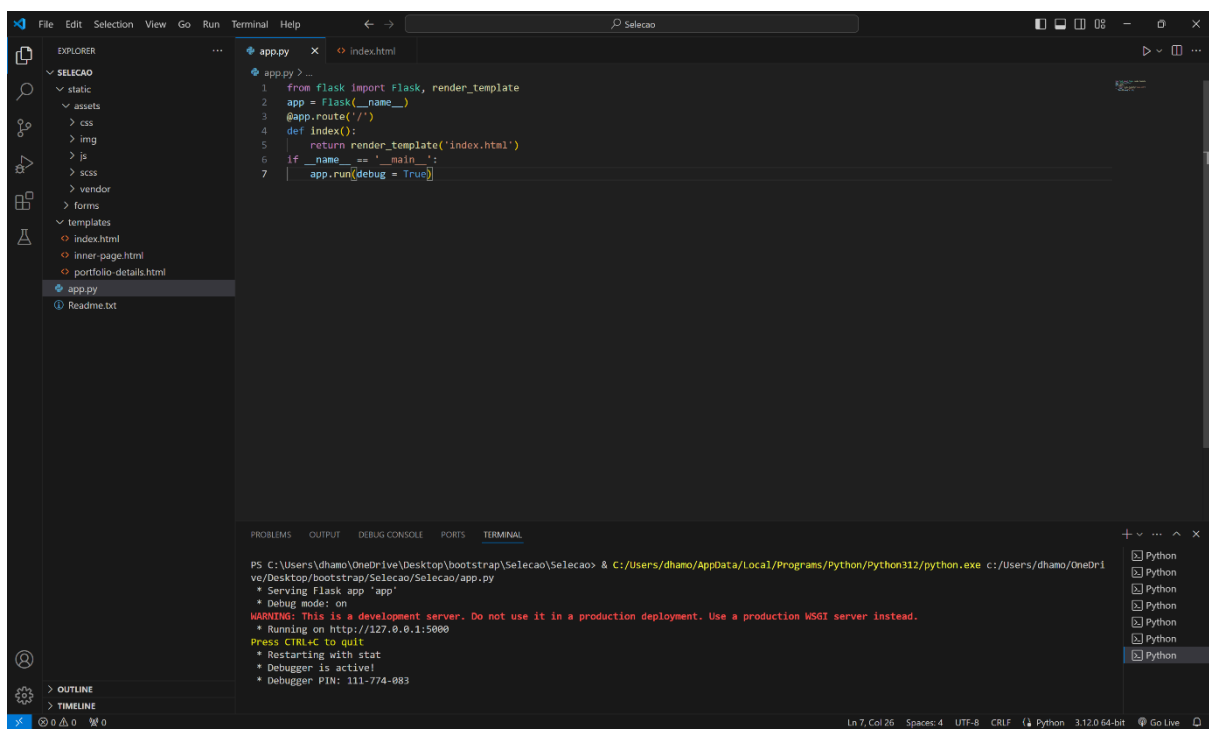
- After publishing, we got the shareable links

1. https://public.tableau.com/views/redditprojectDashboard/Dashboard1?:language=en-US&:sid=&:display_count=n&:origin=viz_share_link

2. https://public.tableau.com/views/redditprojectstory/Story1?:language=en-US&:sid=&:display_count=n&:origin=viz_share_link

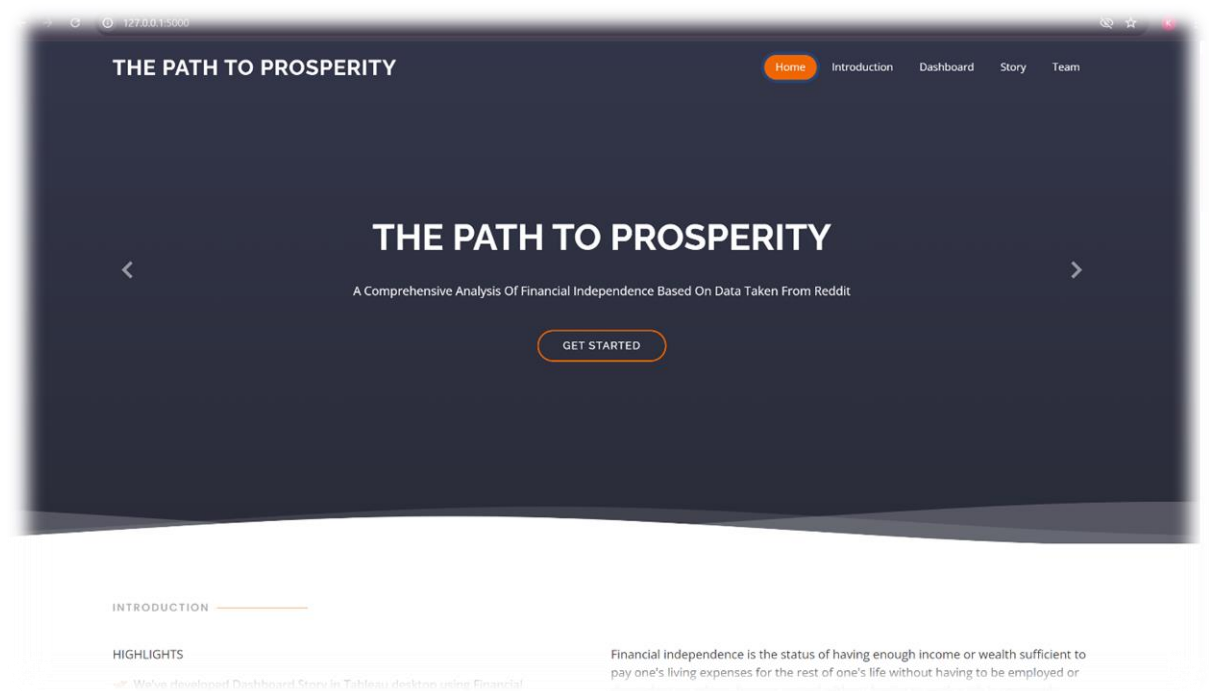
Web Application Integration

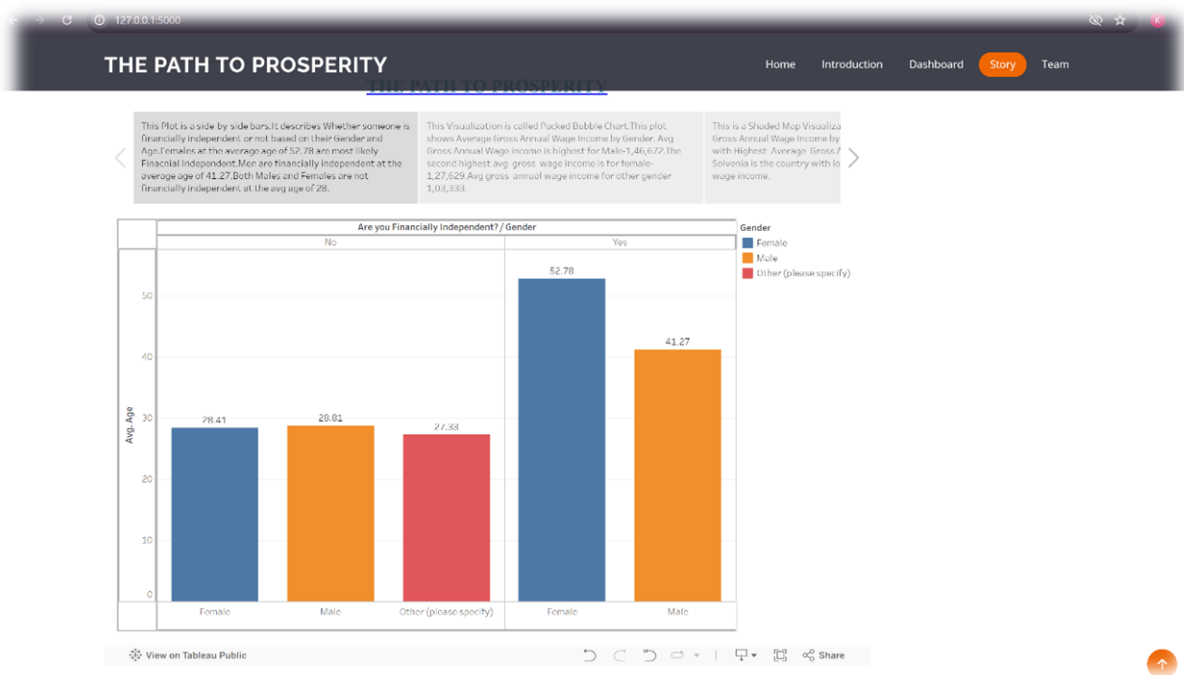
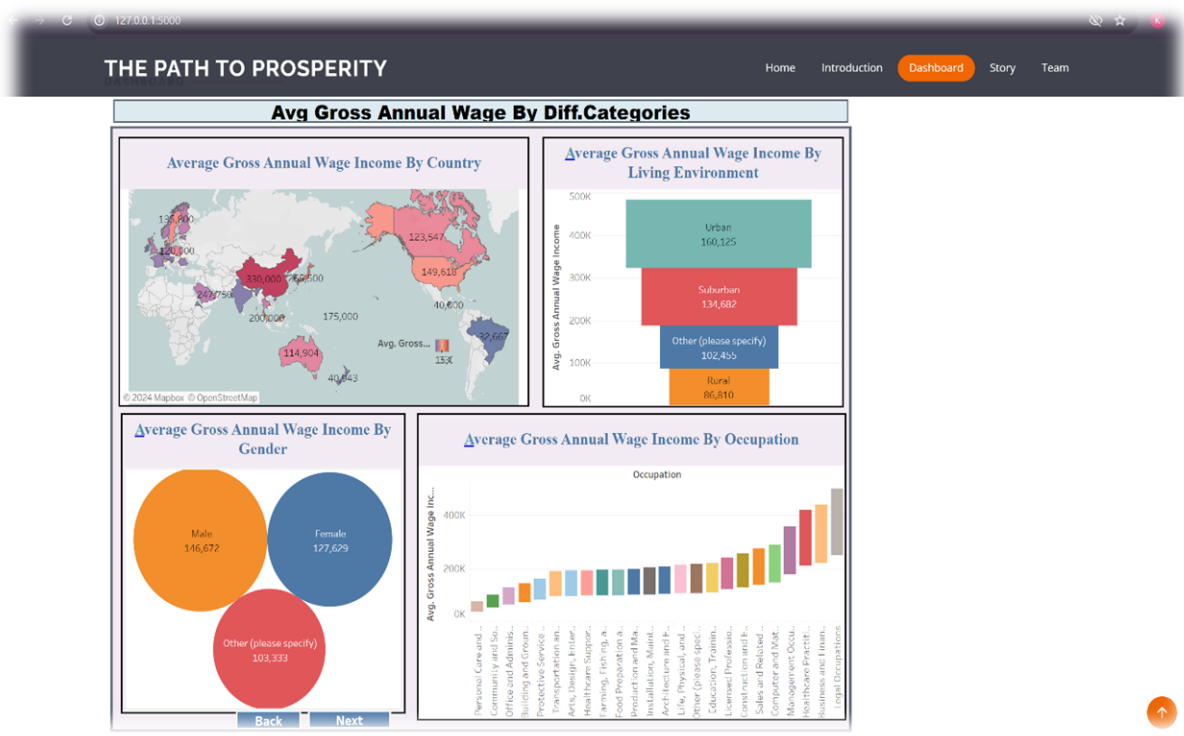
➤ We developed a web application using HTML, CSS or Using Bootstrap



```
1 <!DOCTYPE html>
2 <html lang="en">
3
4 <head>
5   <meta charset="utf-8">
6   <meta content="width=device-width, initial-scale=1.0" name="viewport">
7
8   <title>Selecao Bootstrap Template - Index</title>
9   <meta content="" name="description">
10  <meta content="" name="keywords">
11
12  <!-- Favicons -->
13  <link href="static/assets/img/favicon.png" rel="icon">
14  <link href="static/assets/img/apple-touch-icon.png" rel="apple-touch-icon">
15
16  <!-- Google Fonts -->
17  <link href="https://fonts.googleapis.com/css?family=Open+Sans:300,300i,400,400i,600,600i,700,700i|Raleway:300,300i,400,400i,500,500i,600,600i" rel="stylesheet">
18
19  <!-- Vendor CSS Files -->
20  <link href="static/assets/vendor/animate.css/animate.min.css" rel="stylesheet">
21  <link href="static/assets/vendor/aos/aos.css" rel="stylesheet">
22  <link href="static/assets/vendor/bootstrap/css/bootstrap.min.css" rel="stylesheet">
23  <link href="static/assets/vendor/bootstrap-icons/bootstrap-icons.css" rel="stylesheet">
24  <link href="static/assets/vendor/boxicons/css/boxicons.min.css" rel="stylesheet">
25  <link href="static/assets/vendor/flightbox/css/flightbox.min.css" rel="stylesheet">
26  <link href="static/assets/vendor/remixicon/remixicon.css" rel="stylesheet">
27  <link href="static/assets/vendor/swiper/swiper-bundle.min.css" rel="stylesheet">
28
29  <!-- Template Main CSS File -->
30  <link href="static/assets/css/style.css" rel="stylesheet">
31
32  <!-- =====>
33  * Template Name: Selecao
34  * Template URL: https://bootstrapmade.com/selecao-bootstrap-template/
35  * Updated: Mar 17 2024 with Bootstrap v5.3.3
36  * Author: BootstrapMade.com
37  * License: https://bootstrapmade.com/license/
38  <!-- =====>
39 </head>
40
41 <body>
42
43   <!-- ===== Header =====>
44   <header id="header" class="fixed-top d-flex align-items-center header-transparent">
```

➤ We integrated the Visualizations, Dashboard and Story with the Web Application





Details

Team ID : LTVIP2024TMID10813

Team Size : 5

Team Leader : GOVINDHAN KAVYA

Team member : GANJI MEGHANA

Team member : CHENNURI ABHISHEK

Team member : BUNGATAVULA SAI SAKETH

Team member : SIDDAVATAM RUSHENDRA SAI