

outlet_location_... ▾

outlet_size ▾

item_type ▾

1.2M

Total_sales

141.0

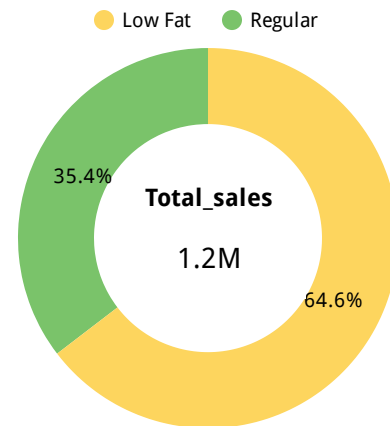
Avg_sales

33.8K

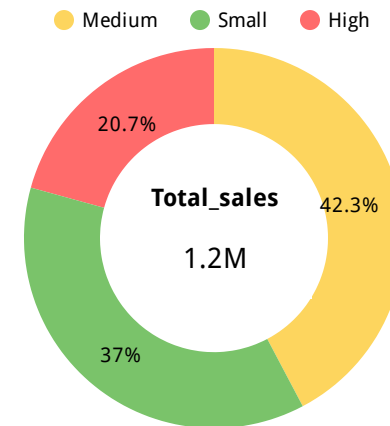
No_of_items

4.0

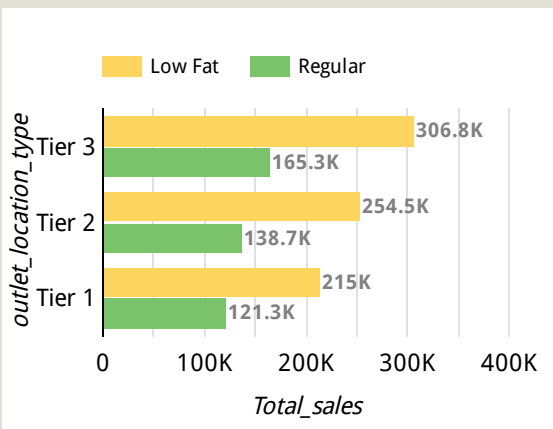
Avg_rating



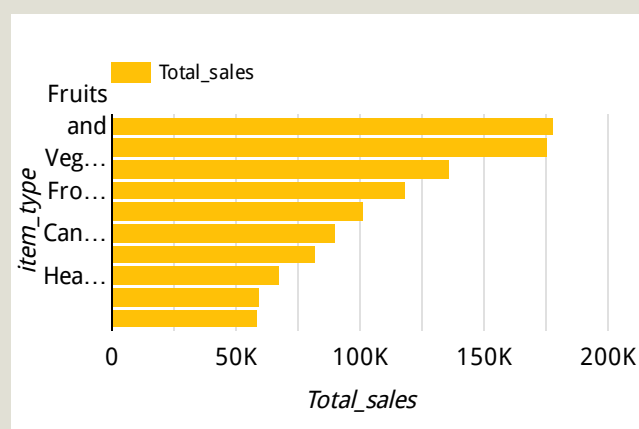
Item_fat_content



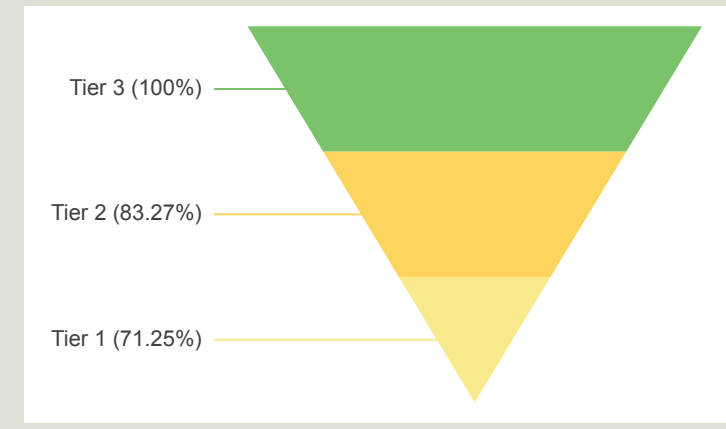
Outlet_Size



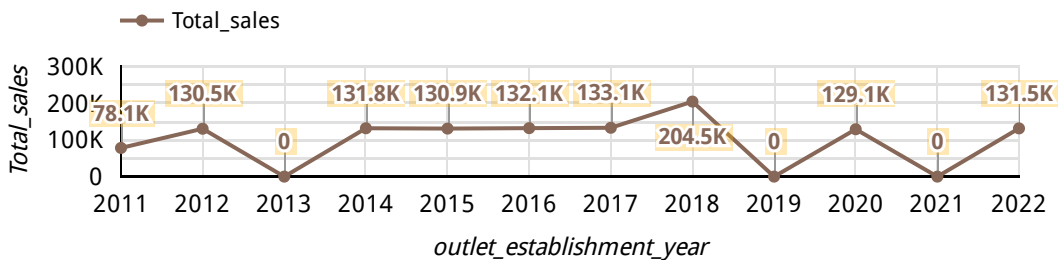
Outlet_location_type



Item_type



Outlet_Location



Outlet_year

outlet_type		Total_sales ▾	Avg_sales	No of it...	Avg_rating
1.	Supermarket Type1	787,549.89	141.21	22,103	3.96
2.	Grocery Store	151,939.15	140.29	4,316.7	3.99
3.	Supermarket Type2	131,477.78	141.68	3,685.3	3.97
4.	Supermarket Type3	130,714.67	139.8	3,696	3.95