

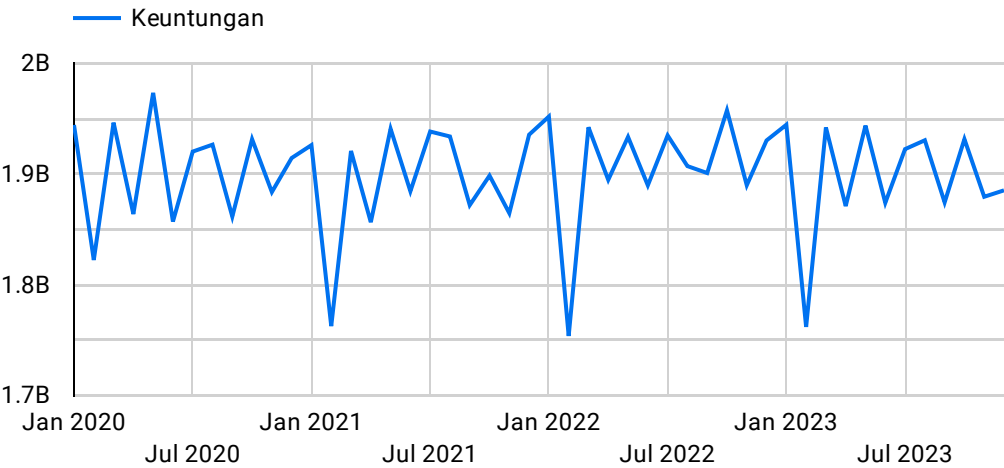
Total Transaksi
672.5K

Total Customer
264.6K

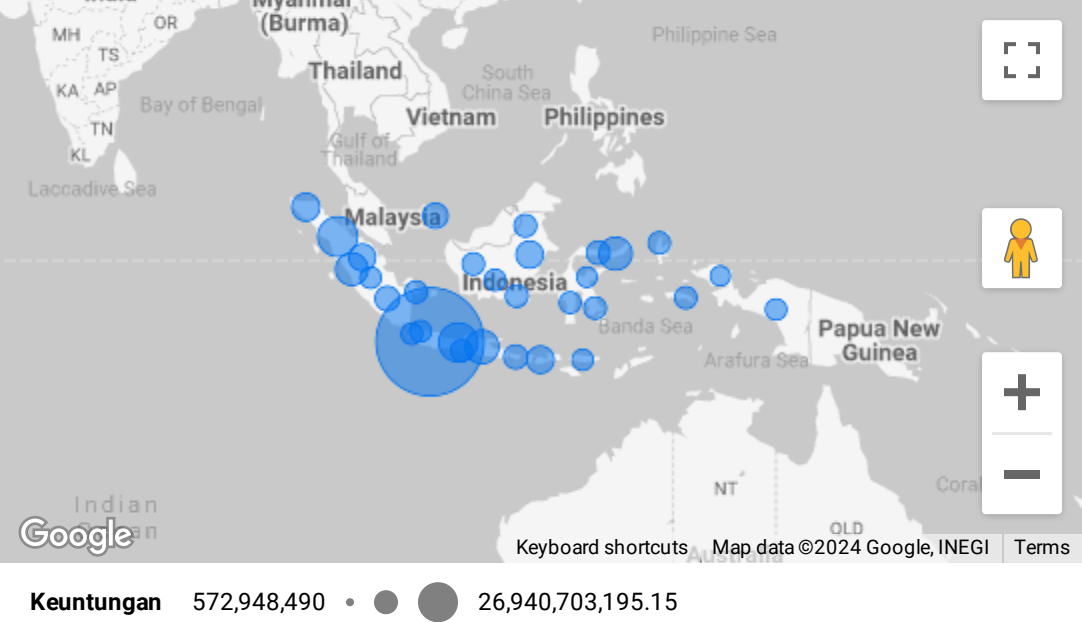
Total Keuntungan
91.2B

Rating
4.4

Pendapatan Kimia Farma dari 2020 - 2023



Total Profit Masing-masing Provinsi



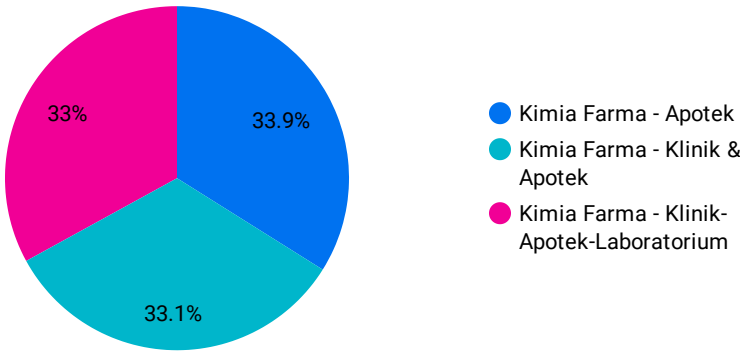
Top Penjualan Berdasarkan Lokasi Cabang

	Provinsi	Produk Terjual ▾	Keuntungan
1.	Jawa Barat	198.7K	26.9B
2.	Sumatera Utara	48.2K	6.5B
3.	Jawa Tengah	46.5K	6.3B
4.	Jawa Timur	34.8K	4.7B
5.	Sulawesi Utara	33.3K	4.5B
6.	Sumatera Barat	32K	4.3B
7.	Aceh	21.8K	3B
8.	Nusa Tenggara Barat	21.1K	2.8B
9.	Kalimantan Timur	20.2K	2.8B
10.	Riau	19.6K	2.7B

Top Cabang Berdasarkan Rating

	Provinsi	Rating Cabang ▾	Rating Transaksi
1.	Papua Barat	4.64	4
2.	Nusa Tenggara Timur	4.6	4
3.	Gorontalo	4.54	4
4.	Bangka Belitung	4.53	4
5.	Maluku	4.52	4.01

Penjualan berdasarkan Nama Cabang



Top Penjualan Berdasarkan Jenis Obat

	Nama Produk	Produk Terjual ▾	Keuntungan
1.	Psycholeptics drugs, Hypnotics and sedatives drugs	134.8K	15.4B
2.	Psycholeptics drugs, Anxiolytic drugs	107.2K	15.1B
3.	Drugs for obstructive airway diseases	89.9K	11.8B
4.	Other analgesics and antipyretics, Salicylic acid and derivatives	85.1K	12.3B
5.	Antihistamines for systemic use	71.8K	11.6B
6.	Anti-inflammatory and antirheumatic products, non-steroids, Acetic acid derivatives and related substan...	67.4K	6.9B
7.	Anti-inflammatory and antirheumatic products, non-steroids, Propionic acid derivatives	58.2K	8.1B
8.	Other analgesics and antipyretics, Pyrazolones and Anilides	58K	9.9B