

Balaji Fast Food Sales

\$4,779

Profit

Date

Multiple selections

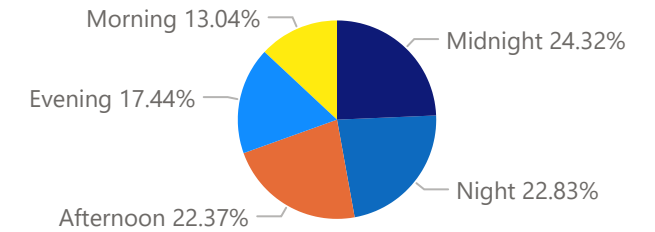
Gender

All

Type Menu

All

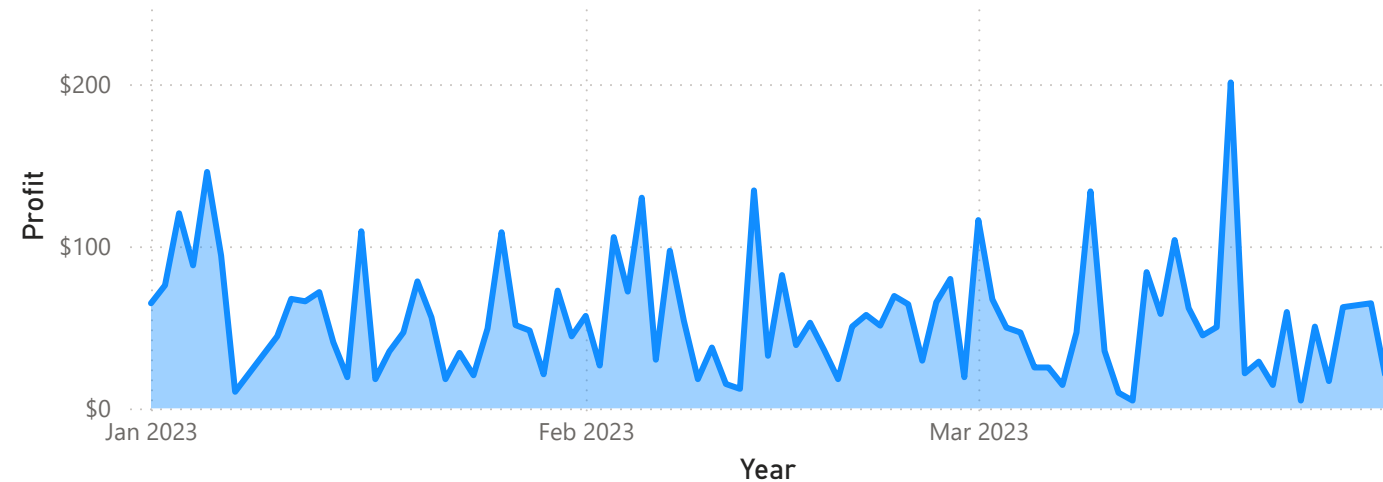
Quantity By Time of Sales



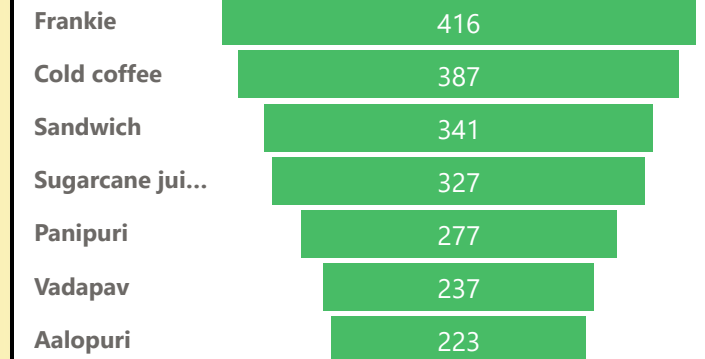
\$84.43K

Net Revenue

Profit by Year, Month and Day



Top Sales Menu



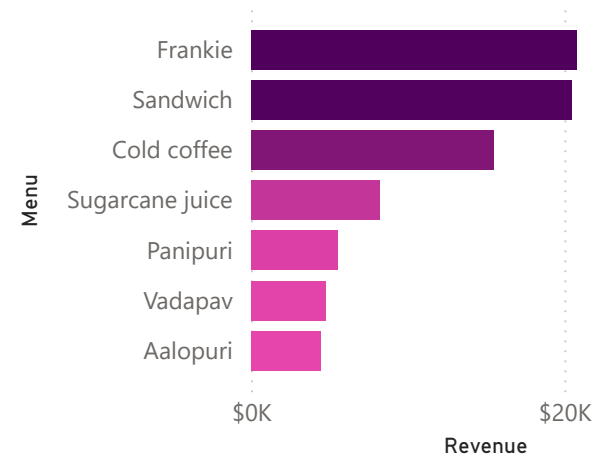
\$79.66K

Revenue

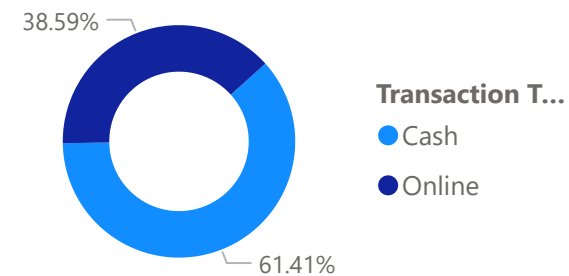
2208

Quantity Sales

Revenue by Menu



Total of Transaction Type



254

Total Order Menu

Menu	Tax 6%	Net Revenue	Profit	GPM %
Frankie	\$1,248	\$22,048	\$1,248	5.66%
Sandwich	\$1,228	\$21,688	\$1,228	5.66%
Cold coffee	\$929	\$16,409	\$929	5.66%
Sugarcane juice	\$491	\$8,666	\$491	5.66%
Panipuri	\$332	\$5,872	\$332	5.66%
Vadapav	\$284	\$5,024	\$284	5.66%
Aalopuri	\$268	\$4,728	\$268	5.66%