

ROAD ACCIDENT ANALYSIS

Total CY Casualties

195.7K

-11.9%

Total CY Accident

144.4K

-11.7%

CY Fatal Casualties

2.9K

-33.3%

CY Serious Casualties

27.0K

-16.2%

CY Slight Casualties

165.8K

-10.6%

VEHICLE TYPE



Agricultural
399



Bike
15610



Bus
6573



Car
155804

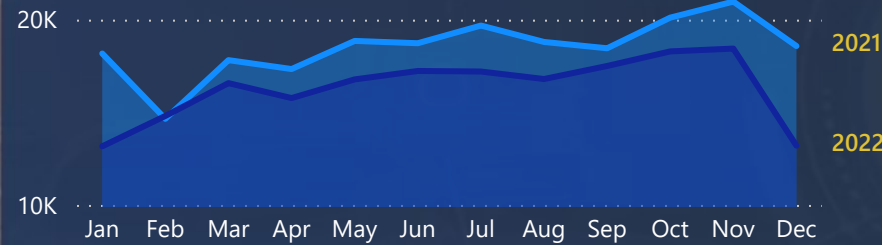


Others
1446

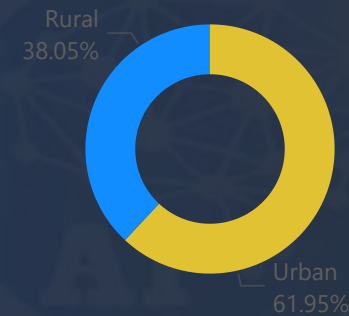


Van
15905

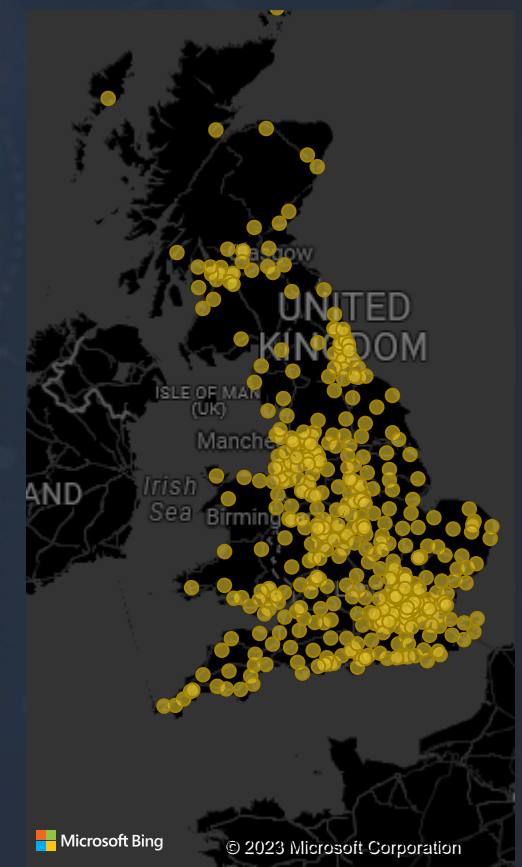
Current Casualties vs Previous Year Casualties Monthly Trends



CY Casualties by Urban/Rural Area



Casualties by Location



CY Casualties by Road Type



CY Casualties by Day/Night

