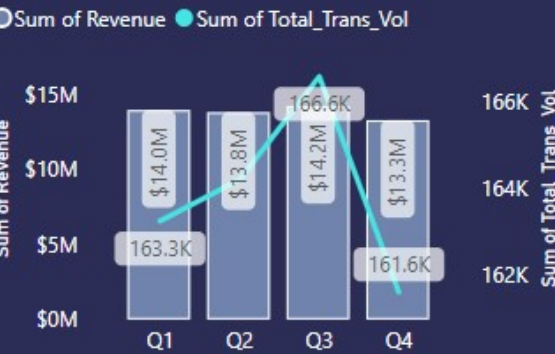
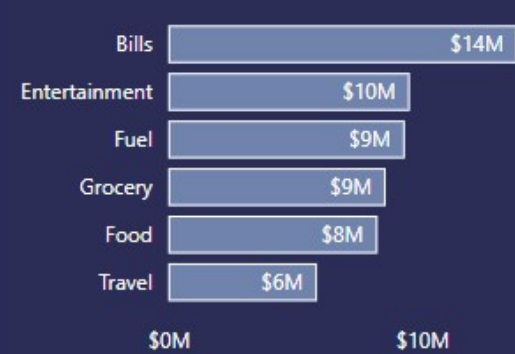


Credit Card Transaction Report


QTR Revenue and Total Transaction Count



Revenue by Exp Type




Revenue by Card Type



Card_Category	Sum of Revenue	Sum of Total_Trans_Amt	Sum of Interest_Earned
Blue	\$4,61,39,397.7	\$3,69,57,875	\$64,95,887.7
Silver	\$55,86,332.3	\$45,86,746	\$8,12,081.3
Gold	\$24,54,072.2	\$20,24,078	\$3,73,784.2
Platinum	\$11,35,608.1	\$9,53,314	\$1,61,629.1
Total	\$5,53,15,410.2	\$4,45,22,013	\$78,43,382.2

Revenue by Usage Type



\$7.8M

Total Interest Earned

11.58K

Transaction Count

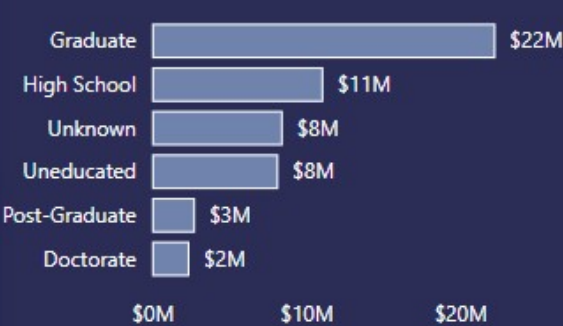
\$55.3M

Total Revenue

\$45M

Total Transaction Amount

Revenue by Education



Sum of Revenue by State

