

Coca Cola USA Dashboard

Retailer

All

Brand

All

Year

All

Total Sales

12.02M

Total Profit

4.72M

Total Unit Sold

25M

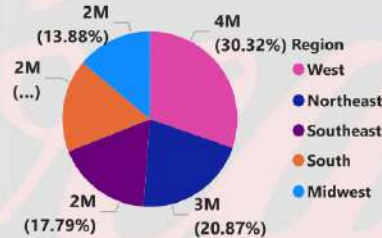
Average Price Per Unit

0.45

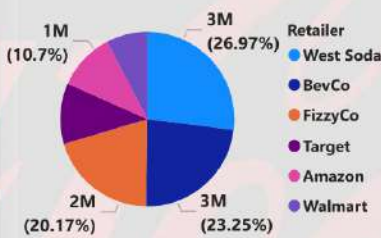
Total count of Unit Sold

9648

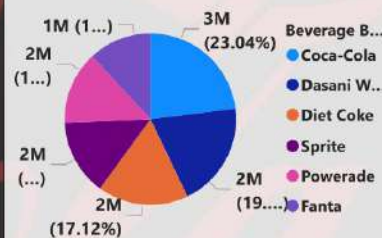
Total Sales by Region



Total Sales by Retailer



Total Sales by Brand



Total Sales By Average of Operating Margin By Operating Profit by Year and Quarter



Beverage Brand	Retailer	Region	City	State
Coca-Cola	Amazon	Midwest	Columbus	Ohio
Coca-Cola	Amazon	Northeast	Boston	Massachusetts
Coca-Cola	Amazon	Northeast	Burlington	Vermont
Coca-Cola	Amazon	Northeast	Manchester	New Hampshi
Coca-Cola	Amazon	Northeast	New York	New York
Coca-Cola	Amazon	Northeast	Portland	Maine
Coca-Cola	Amazon	South	Birmingham	Alabama
Coca-Cola	Amazon	South	Houston	Texas
Coca-Cola	Amazon	Southeast	Charlotte	North Carolin
Coca-Cola	Amazon	Southeast	Louisville	Kentucky
Total				