

# Credit Card Customer Report

Revenue

57M

Total Interest

8M

Total Income

588M

CSS

3.19

week\_start\_date

All

Q4

Q3

Q2

Q1

Low

Med

High

M

F

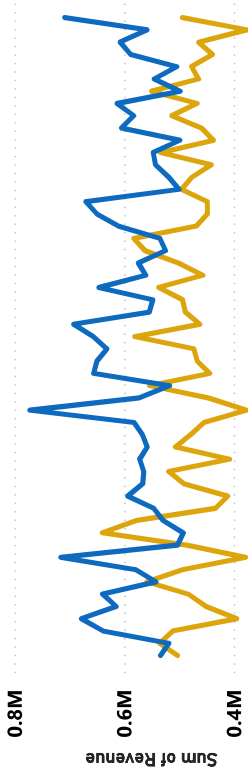
Gold

Silver

Blue

Platin...

gender ● F ● M



Jan 2023

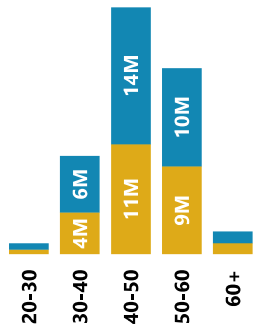
Apr 2023

Jul 2023

Oct 2023

## Revenue By Age Group

gender ● F ● M



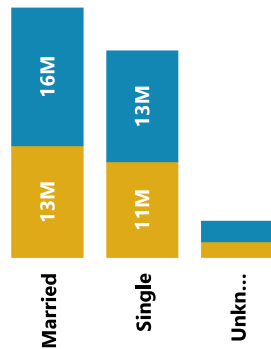
## Top 5 State

gender ● F ● M



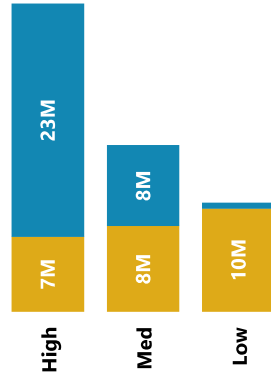
## Revenue by Marital Status

gender ● F ● M



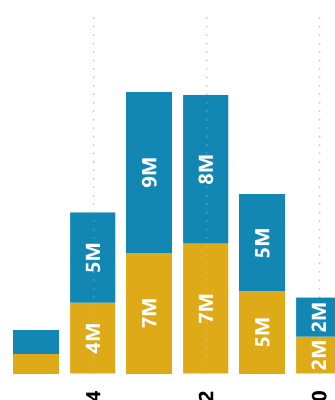
## Revenue By Income Group

gender ● F ● M



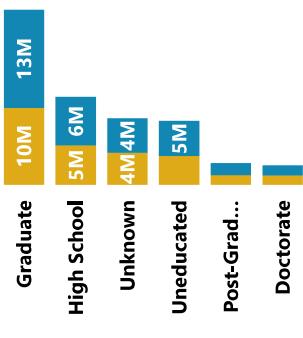
## Revenue By Dependent Count

gender ● F ● M



## Revenue By Education

gender ● F ● M



customer_job	Sum of Revenue	Sum of interest_earned	Sum of income
Blue-collar	7040606	967751	7351691
Businessman	17697472	2584604	19035043
Govt	8335534	1182231	9083472
Retirees	4617448	641692	4961930
Selfemployed	8542826	1141510	7765993
White-collar	10283124	1464691	10561847
Total	56517011	7982480	58759978